



More Driving Pleasure

The comprehensive accessory range for the car


| 2010



Enjoying life on the road

Most of us feel the same about our cars. While personal mobility has always been important, a car is far more than just an expensive asset. It sets us free and lets us have fun. Just get in and go. Feel what it is like to be the master of a finely tuned machine and experience the adrenaline as you pick up speed – wow! Excitement and relaxation at the same time ... can it get any better?

Of course it can, thanks to Dometic WAECO's extensive range of tailored safety and comfort accessories that can simply be retrofitted to your vehicle. The addition of parking aid, cruise control, added seat comfort or an on-board fridge will make your car that bit more attractive and keep the joy of driving alive.



Web contact to Dometic WAECO

www.dometic-waeco.com info@dometic-waeco.com

Always a good link: the Dometic WAECO website. That's where you will find the complete product range. You'll get a clear view of the products along with detailed information. Plus interesting news about our company and the latest special offers. And of course you can order all our catalogues online.













6 - 7 OEM

8 - 9Product overview car range

Mobile safety and comfort solutions
Vehicle accessories

40 - 69Mobile refrigeration

70 - 87Mobile electronics

Luxury as standard

Safe and comfortable on the move

| Parking aids

10 - 39

| Cruise controls

| Head-up display

| Radio remote controls

| Daytime light control

| Car alarms

| Seating comfort

| Vacuum cleaner

| Bottle coolers

| Thermoelectric car coolers and portable coolers

| Compressor coolers

| Automatic battery chargers

| Battery care

| Mobile energy supply

| Jump starter

Inverters

| Sine wave inverters










88 - 91Mobile
kitchen solutions

94 - 95 Product overview 98 - 109 Technical annex

| 1-Cup Coffee-Maker | Car-Kettle | Complementary information for specialist retailers

OEM competence



Dometic WAECO as your OEM partner

Our know-how for the automobile

WAECO has not only made a name for itself among end users, but with leading vehicle manufacturers as well. They appreciate our exceptional competence in the fields of mobile refrigeration and electronics, and they know we meet the high demands on quality in the OEM sector. Many of them choose our innovative product solutions as original equipment for their vehicles. From the **BordBar right through to the integrated inverter** – choose Dometic WAECO factory direct!

Intelligent products incorporating technology which is partly unique, reliable quality and a fair price/performance ratio. Being partner to the vehicle industry, we support our customers from the initial concept to the finished product. In doing so we provide our competence in development, production and delivery on a global level.

To create ideas for even more dynamic products, even more quality and variety ... in short: for a first-class programme of automotive accessories.



Luxury as standard (a selection of references)

- Ford Flex (USA): console cooler with compressor technology
- Land Rover (UK): thermoelectric console cooler
- Audi Q7 (Germany): console cooler with compressor technology
- Mercedes Benz S-Class (Germany): car cooler with compressor technology
- BMW 7-Series (Germany): car cooler with compressor technology



Dometic WAECO compressor BordBar in the middle console: Audi Q7



Dometic WAECO thermoelectric BordBar in the middle console: Land Rover Discovery 3 and Range Rover Sport



Dometic WAECO compressor BordBar in the middle console: Mercedes-Benz S-Class

230 volts in the VW Passat – and in other cars too

Volkswagen's Passat was the first to have it. Then it made its entrance into other VW models, the Touareg, Jetta and Golf Plus. Before long, it will be integrated into the Audi A4 and A5 as well: a 230-volt Euro socket generating up to 300 watts alternating current. Its secret is a tailor-made inverter, backed by a wealth of electronics expertise of Dometic WAECO.

All this combined has convinced decision makers in Wolfsburg and elsewhere ...



More and more European series-produced vehicle come with a 230-volt Euro socket. The required alternating voltage is generated by a WAECO inverter.

Dometic WAECO - the twin peak for more driving pleasure

Improving what is good already — an aim Dometic and WAECO have shared all along. Now both brands pursue this aim in a mutual effort. Their competencies in product development, manufacturing and logistics complement one another in an ideal manner, a fact witch benefits their partners, too.

www.dometic-waeco.com





A better journey with WAECO

Innovations for more safety and comfort on the move

Compressor cooler CDF-11

WAECO CoolFreeze

Sensationally compact size, lightweight and easy to carry with the shoulder strap.

Refrigeration and deep-freezing, 10.5 litres capacity.



CAN bus interface MagicSpeed CBI 100

WAECO MagicSpeed

The "digital-analogue translator" for running analogue retrofit accessories in CAN bus vehicles. Universal unit for use in all common types of vehicles.



Pages 14 - 15

New

radio hand transmitter

WAECO MagicTouch

Beautiful, ergonomic design, pleasant in the hand. New now in all WAECO accessory products with radio remote control.



Pages 30 - 31

Car alarm MagicSafe MS 660

WAECO MagicSafe

Modular design concept with various add-on options. Vast range of accessories: radio movement sensor, tilt sensor, radio contact switches to secure storage compartments, roof boxes, etc.



Page 35

Heated seat cover MagicComfort MH 40

WAECO MagicComfort





Page 37

Vehicle accessories All that makes being on the move more enjoyable

Pages 10 - 39

WAECO MagicWatch

Parking with ease and aplomb – thanks to WAECO parking aids.



MagicWatch MWE 900

WAECO MagicComfort

Keeps you warm and in good health



MagicComfort MSH 50

WAECO MagicSpeed

Keep the speed under control – with cruise controls from WAECO.



MagicSpeed MS 900



MagicComfort MH 40S

WAECO MagicSafe

The best way to keep burglars away – WAECO car alarms.



MagicSafe MS 670

WAECO PowerVac

Battery-powered wet-and-dry vacuum cleaner



PowerVac PV 100

Mobile refrigeration coolers for mobile use

WAECO BordBar

Thermoelectric car cooler with DC/AC auto switch



BordBar AS-25

WAECO TropiCool

Thermoelectric cooler with TC special electronics



TropicCool TC-21FL

WAECO CoolFun

Thermoelectric cooler at an entry-level price



CoolFun CD-22

Pages 40 - 69

WAECO CoolFreeze

Compressor cooler for refrigeration and deep-freezing



CoolFreeze CDF-25

Mobile electronics Mobile energy and starting aid

WAECO PerfectCharge

The new WAECO power class: intelligent battery chargers and handy jump starters, not only for frosty months.



PerfectCharge IU 6, IU 8, IU 12



PerfectCharge W 2000

Pages 70 – 87

WAECO PowerPack

Mobile energy and more. The versatile PowerPack is always reliable.



PowerPack MPS 500

Mobile kitchen equipment Fresh coffee anytime

WAECO PerfectCoffee

Coffee breaks in the car – with WAECO PerfectCoffee.

PerfectCoffee MC01



WAECO PerfectKitchen

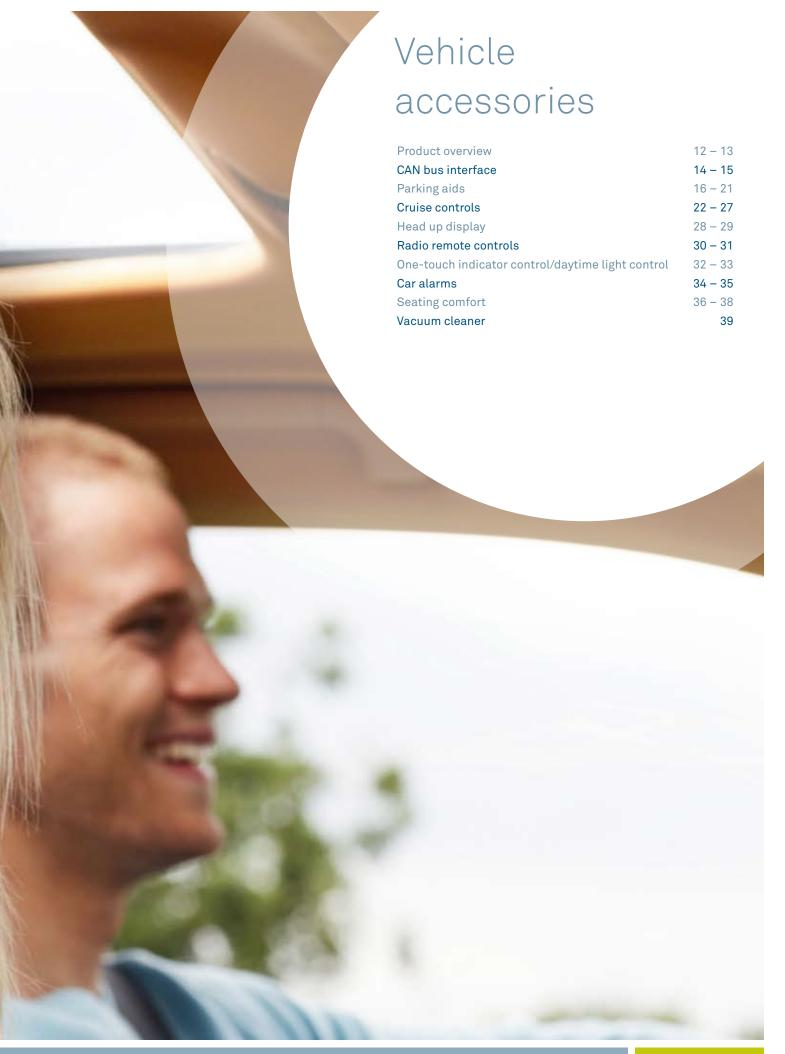
Car-Kettle for 12 volts or 24 volts

PerfectKitchen MCK 750

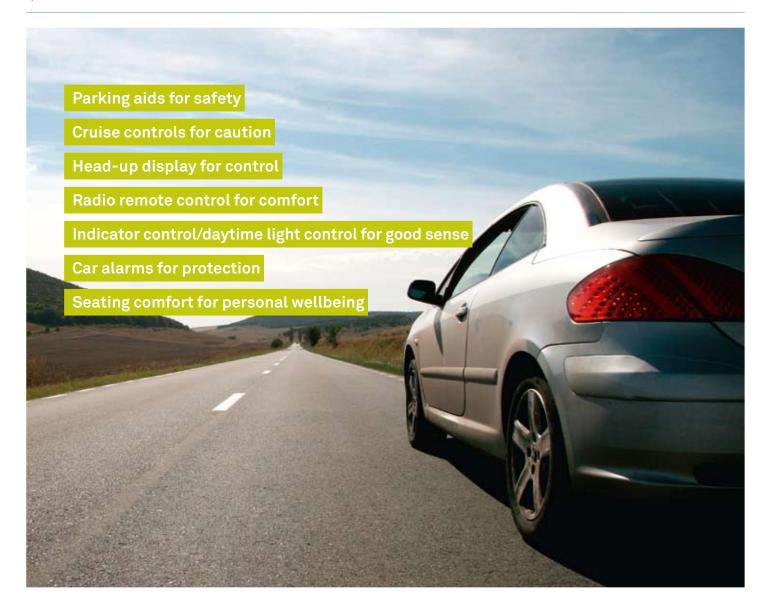


Pages 88 - 91









Extra everyday comfort

Intelligent vehicle accessories – perfect for your vehicle

Regardless of whether you are going on a long journey or travelling in town: vehicle accessories by WAECO make short and long drives more comfortable and your vehicle safer all around.

Your seat heating and conditioning keeps you relaxed behind the wheel throughout the year, while your cruise control and one-touch indicator control help you concentrate on what really matters: the road. And once you get there? Your parking aid and car alarm ensure your parking is accurate to the centimetre and your car is safe when you leave it.

WAECO vehicle accessories represent the state of the art. Moreover, they are easy to install – and therefore always an interesting alternative to manufacturers' extras, which tend to be quite expensive.

Note: We'll be happy to help. Detailed information on all products can be found at **www.dometic-waeco.com**. You can also feel free to contact our technical service team.

Parking aids

Pages 16 - 21

WAECO MagicWatch



MWE910

MagicWatch





MagicWatch MWE 810



MagicWatch MWE 850



MagicWatch MWE 880

Cruise controls

WAECO MagicSpeed







MagicSpeed MS 880



MagicSpeed MS 400



MagicSpeed MS 700



Pages 22 - 27

MagicSpeed MS 50

Pages 30 - 31

Pages 34 - 35

Head up display

WAECO MagicSpeed



MagicSpeed HUD

Pages 28 - 29

Radio remote control

WAECO MagicTouch



MagicTouch MT 200



MagicTouch MT400

Indicator control/daytime light control

WAECO MagicTouch



MagicTouch MT2000



MagicTouch TFL 100

Car alarms

WAECO MagicSafe



MagicSafe MS 670



MagicSafe MS 660

Seating comfort/vacuum cleaner

WAECO MagicComfort



MagicComfort MSH 50 / MSH 501



MagicComfort MH 40



MagicComfort MCS 10

Pages 36 - 39



WAECO PowerVac

PowerVac PV 100

WAECO MagicSpeed



Allows running analogue retrofit products in CAN bus vehicles

You want to retrofit analogue accessories, but your vehicle has a digital CAN bus system? Go ahead, it's no problem at all with the CAN bus interface from WAECO! The module ensures a smooth data flow between the analogue and digital technologies.

More and more vehicles are equipped with the CAN bus technology. This also means that all of their comfort functions are controlled by digital signals from the CAN bus system. The problem is many retrofit products require analogue signals. This is easily solved by fitting the WAECO CAN bus interface. The module "translates" the digital CAN bus signals into analogue impulses and transmits them to the retrofitted accessory.

The WAECO CAN bus interface is suitable for use with many WAECO comfort and safety accessories (see the picture series on the top right-hand page). It can also be used for similar products of other makes, because most of them will require an analogue speed or rev signal.

The WAECO interface also paves the way for built-in navigations systems. Many of these systems require the handbrake signal because they must not be operated while driving.

The WAECO CAN bus interface makes vehicles fit for analogue retrofit products. It is compatible with most commonly used models built by Citroën, Fiat, Ford, Iveco, Mercedes-Benz, Nissan, Peugeot, Renault and Volkswagen.

A complete list of vehicle models is available on the internet at **www.dometic-waeco.com**

The perfect "translator" for e.g.:



WAECO MagicSpeed MS 880 Cruise control

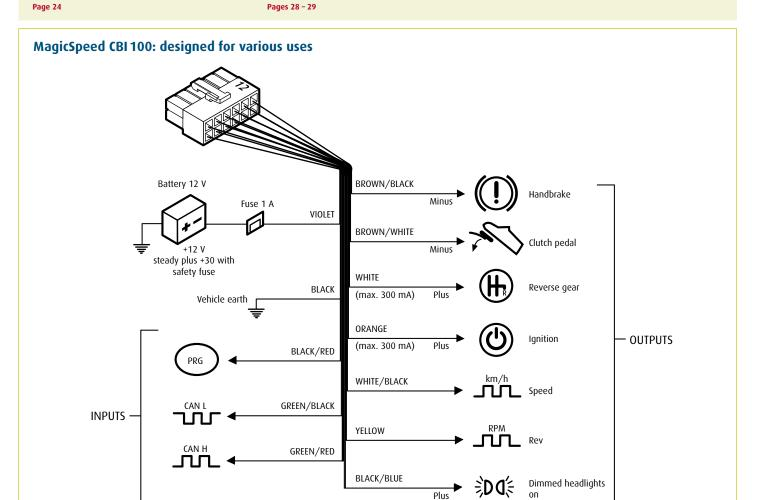


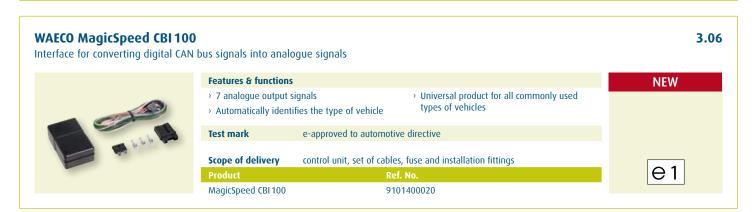
WAECO MagicSpeed HUD head-up display



all WAECO MagicWatch parking aids

Pages 16 – 21





WAECO MagicWatch



Parking? Small effort!

Slot into each lot - with WAECO MagicWatch parking aids

Tight parking spaces, cumbersome vehicles, hidden obstacles ... Manœuvring your vehicle can become quite stressful.

WAECO MagicWatch parking aids protect your nerves – and your vehicle. Their sensors not only measure the distance to the next vehicle with centimetre accuracy, they also detect small obstacles you might easily overlook: small barriers, poles, bikes, etc. The ultrasonic sensors are mounted on the rear or front

of your vehicle. They warn you with an audible and/or visual signal if your vehicle comes too close to an obstacle. MagicWatch parking aids provide many extras for convenience and safety.

Three different models provide you with the very solution to suit your personal requirements and your vehicle. In no time at all, safe parking will come "like magic" to you!



Made by WAECO for Kia and Subaru

Leading automotive manufacturers have come to appreciate WAECO as a reliable and creative partner. More and more WAECO ideas are used on a global scale. Vehicle-specific parking aids for Kia and Subaru, for example.

Pick the best parking aid for your car

Three model versions - to suit individual requirements





The premium models: Miniature sensors for front and rear Pages 18 – 19

The smallest sensors available in the market yield absolutely perfect results. Independent tests have shown that **MagicWatch MWE 900 and MWE 910** exceed the performance of most serial systems by far. Available as 4-sensor rear solution and as 8-sensor system for the rear and front. **The perfect all-round protection for your vehicle!**




2

Bestsellers: Parking aids for the rear bumper

Page 20

Its outstanding cost-benefit ratio has already convinced many a WAECO customer: **MagicWatch MWE 850** is the best-selling parking aid of the range. It comes with four sensors for installation in the rear bumper – **a well-proven top seller!**

An alternative for the smaller budget: **MagicWatch MWE810** with four built-in sensors.





Front solution: Complementing existing parking aids

Page 21

The independent **MagicWatch MWE 880** front system is our special for customers who already have a rear parking aid on board – a factory-fitted or retrofit one. The 4-sensor system is range-optimised and complements a full-protection solution for your vehicle.

WAECO MagicWatch



Safe and secure at the front and rear

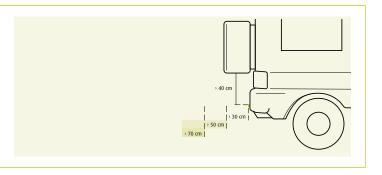
These high-end parking aids exceed the performance of most serial solutions by far. Featuring the smallest sensors available in the market (just 18 mm in diameter), they provide perfect installation results and are certified to ISO 17386. On top of that, the Magic Watch MWE 900 rear system ranked first in the independent product comparison test of TÜV Rheinland.

Featuring 8 sensors, the MagicWatch MWE 910 parking aid secures both the rear and the front of the vehicle. The additional front system included in the delivery kit was specifically designed for use in the front area – a decisive advantage over other solutions. Both systems come with

super-small sensors, which are easy to install even in difficult or confined spaces. The variable stop line (see diagram below) is yet another feature that sets the MWE 900 and MWE 910 apart from other parking aids in the market.

Variable stop line

The parking aid sensors are located at the rear bumper, but there's a tow-bar or spare tyre protruding beyond the bumper. No problem whatsoever, MagicWatch will take account of such "extras". Simply shift back the stop line (by up to 40 cm) and use your parking aid as you normally would.



3.07

WAECO MagicWatch MWE 910

Parking aid for cars, 8 built-in sensors for front and rear, for vehicles up to 2.20 m wide



Features & functions

- Distance measurement with 8 ultrasonic sensors
- > Activation of the rear system via reverse gear
- Activation of the front system with switched on ignition, deactivation via speed signal
- System self-diagnosis with error indication
- Acoustic warning function
- Range rear: 30 to 180 cm
 Range front: 25 to 95 cm
- > Option to shift the stop line

For all vehicles with 12 to 30 volts power supply

- > Very compact sensors (18 mm Ø x 18 mm)
- > Sensors can be paint-coated
- PPS Parameter Programming System (to set system parameters such as sensitivity, visual rejection of mounted parts, etc.)

Premium solution for all-around protection

Range rear: 30 to 180 cm Range front: 25 to 95 cm

High-end system

Ideal for difficult mounting situations

Parameter Programming System (PPS)

Supplied with core bit

Certified to

Test mark e-approved to Automotive EMC Directive

Scope of delivery

8 ultrasonic sensors (4 rear, 4 front sensors), 2 control units, 1 membrane speaker, comprehensive fixing materials, installation and operating instructions, cardboard painting aid, core bit

Product	Ref. No.
MagicWatch MWE 910	MWE-910-8PPS
Optional extra: 1.5 m extension cable for sensors	2221500002

WAECO MagicWatch MWE 900

Rear parking aid for cars, 4 built-in sensors, for vehicles up to 2.20 m wide



Features & functions

- > Latest-generation sensors
- > Suitable for difficult installation situations
- Distance measurement with 4 ultrasonic sensors
- > Activation of the system via reverse gear
- > System self-diagnosis with error indication
- Acoustic warning function
- › Range: 30 to 180 cm
- > Option to shift the stop line

For all vehicles with 12 to 30 volts power supply

- Very compact sensors (18 mm Ø x 18 mm), sensors can be paint-coated
- PPS Parameter Programming System (to set system parameters such as sensitivity, visual rejection of mounted parts, etc.)
- > Optional: display for visual distance indication

Premium solution with rear-mounted sensors

3.07

High-performance, latest-generation sensors

Range: 30 to 180 cm

Ideal for difficult mounting situations

Parameter Programming System (PPS)

Supplied with core bit

Certified to



TÜVRheinland

Test mark e-approved to Automotive EMC Directive

Scope of delivery

4 ultrasonic sensors, 1 control unit, 1 membrane speaker, comprehensive fixing materials, installation and operating instructions, cardboard painting aid, core bit

Product	Ref. No.
MagicWatch MWE 900	MWE-900-4PPS
Optional extra	
1.5 m extension cable for sensors	2221500002
NEW: MagicWatch Accessory Display for visual distance indication	9101500002

NEW: WAECO MagicWatch Accessory



The digital colour display indicate the distance with graphics and numbers.

Compare the visible areas!

Competitor's sensor



WAECO sensor



WAECO MagicWatch MWE 810

Rear parking aid for cars with 4 built-in sensors, for vehicles up to 2.20 m wide



Features & functions

- > Distance measurement with 4 ultrasonic sensors
- > Activation of the system via reverse gear
- > Free voltage supply from 10 volts to 32 volts
- › Automatic display function
- > Range: approx. 40 cm to 130 cm
- Built-in sensors for a perfect finish, sensors can be paint-coated

Perfect finish with built-in sensors

3.07

Range: 40 to 130 cm

Supplied with core bit

Test mar	k 1	E-approved	to	automotive	directive
----------	------------	------------	----	------------	-----------

Scope of delivery 4 ultrasonic sensors (2.5 m cable), 1 control unit, core bit, 1 visual/acoustic

display unit (5 m cable), fixing materials, installation and operating

instruction

Product	Ref. No.
MagicWatch MWE810	9101500001

Accessory

MagicSpeed CBI 100, Digital-analogue translator 9101400020

WAECO MagicWatch MWE 850

Rear parking aid for cars, with DSM function and 4 built-in sensors, for vehicles up to 2.20 m wide





Features & functions

- > Distance measurement with 4 ultrasonic sensors
- > Activation of the system via reverse gear
- > Free voltage supply from 11 volts to 27 volts
- > System self-diagnosis with error indication
- > Acoustic and visual warning function with three-colour LED
- > DSM (Digital Signal Memory)
- Range: approx. 30 cm to 150 cm
- > Built-in sensors for a perfect finish, sensors can be paint-coated

Test mark	e-approved to automotive directive
Scope of delivery	4 ultrasonic sensors (2.5 m cable), 1 control unit, core bit, 1 visual/acoustic display unit (5 m cable), cardboard painting aid, fixing materials, installation and operating instructions

Product	Ref. No.
MagicWatch MWE850	MWE-850-4DSM
Accessory MagicSpeed CBI100, Digital-analogue translator	9101400020



3.07

Perfect finish with built-in sensors

Digital Signal Memory

Range: 30 to 150 cm

New display, no need to drill holes

3-colour LED display

Supplied with core bit



The DSM Function:

DSM stands for Digital Signal Memory, a technical extra incorporated in these MagicWatch systems. **DSM** parking aids are able to "memorise" objects permanently fitted to the vehicle, such as tow-bars or spare tyres. When checking the area behind the vehicle, they recognise these objects as belonging to the vehicle and won't report them as obstacles.





Optimum supplement for existing rear systems

Do you want to supplement your rear parking aid with a front system? Then the new MagicWatch MWE 880 is just what you are looking for. It works a treat with all existing rear parking aids and gives you unique benefits. While other systems need to be disabled manually, the MWE 880 turns on and off automatically via the vehicle's speed signal. This spares you unnecessary "beep concerts". Another

advantage is the optimised range at the front: the MWE 880 only responds to obstacles within the immediate danger zone of the vehicle (< 60 cm). Wider ranges at the front tend to lead to irritations, e.g. in tight city traffic. The four compact, paintable sensors are quickly installed and neatly blend with the front bumper.

WAECO MagicWatch MWE 880 3.07 Parking aid for use in the front car bumper **Features & functions** Purpose-designed for Distance measurement with 4 ultrasonic > Optimal detection of obstacles in the front front installation > For all vehicles with 12 to 30 volts power No need to switch it on: automatic system Optimised range: activation via speed signal supply 30 to 60 cm > System self-diagnosis with error indication > Built-in sensors for a perfect finish, **Activation via** sensors can be paint-coated > Acoustic warning function speed signal > Range approx. 30 cm to 60 cm Ideal supplement Test mark E-approved to automotive directive to rear systems 4 ultrasonic sensors (2.5 m cable), 1 control unit, 1 loudspeaker, core bit, Scope of delivery already fitted fixing materials, installation and operating instructions Supplied with core bit MagicWatch MWE 880 2221500003 MagicSpeed CBI 100, Digital-analogue translator 9101400020

WAECO MagicSpeed

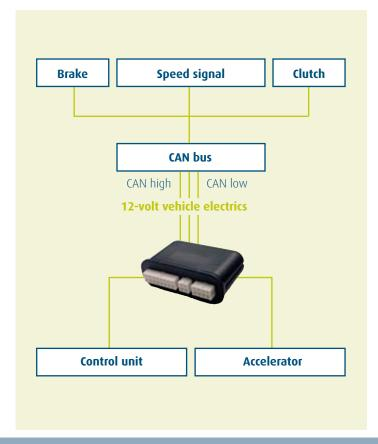


Cruise control for vehicles with CAN bus and electronic accelerator

In all newer vehicles under-the-bonnet management is done by highly complex electronics. The individual control units are networked by CAN bus links, and the pressure on the accelerator pedal is transmitted electronically.

With MagicSpeed MS 900 WAECO offers a CAN bus compatible cruise control that communicates directly with the vehicle's data lines. MagicSpeed MS 900 uses a control unit linked to the electronic accelerator control by means of a vehicle-specific adapter cable.

Its big benefit is ease of installation: the MS 900 can be fitted in less than an hour. No soldering, no crimping, just plug and play!



3.06

WAECO MagicSpeed MS 900

Cruise control for vehicles with comfort CAN bus and electronic accelerator



Features & functions

- > Set speed and reset previous speed
- > Fine speed adjustment (tap up, tap down)
- After code entry system adjusts itself automatically to the vehicle parameters (speed signal and sensitivity)
- → ON/OFF

- All signals required are controlled via CAN bus system
- > Easy to fit with cable sets for specific vehicles, no soldering or crimping just plug and play
- > Choice of two control elements

comfort CAN bus

vehicle-specific*

> German and European operating permit

For vehicles with electronic accelerator and CAN bus

Designed for specific vehicles (see page 98)

Easy and very fast installation (0.5 – 1 hour)

Preconditions for installation

Scope of delivery

Electronic module, set of cables, fixing materials, installation and operating instructions

12 V vehicle electrics, electronic accelerator,

Product

MagicSpeed MS 900

Control elements are not included, please order separately.

For the most popular vehicles of the following brands: Citroën // Fiat // Nissan // Opel // Peugeot // Renault

* For the current overview please refer to page 98 of this catalogue or www.dometic-waeco.com

Control elements for MagicSpeed MS 900

WAECO MagicSpeed Accessories

Control lever to be fitted on the steering column



Features & functions

- ightarrow Easy installation on the steering column (left), inclination variable with angle disks
- \rightarrow ON/OFF switch with status indication fitted on the steering lever
- > Fine speed adjustment (tap up, tap down)

est mark e-approved to automotive directive

Attractive design in original equipment quality

3.06

Scope of delivery: Control lever, plug housing, fixing materials, installation instructions

Product Ref. No.
Control lever MS-BE6

Control element to be fitted on the dashboard



Features & functions

- > Easy installation on the dashboard
- > ON/OFF switch
- › Fine speed adjustment (tap up, tap down)

Test mark e-approved to automotive directive

Scope of delivery: Control element, plug housing, fixing materials, installation instructions

ProductRef. No.BedienelementMS-BE5

Easy installation on the dashboard

WAECO MagicSpeed



For vehicles with electronic accelerator

The MagicSpeed cruise control relieves the driver on long journeys by automatically keeping a set speed – a comfortable and safe way to avoid exceeding speed limits. It is still possible to accelerate the vehicle for overtaking. Alternatively, you can change to the speed limiter function. In this mode a set speed limit will not be exceeded, even at full throttle. MagicSpeed MS 880 is

suitable for all vehicles with electronic accelerator, for analogue as well as for CAN bus systems. Three control elements are available to suit different vehicle models.

Please note that the vehicle-specific cable set for installation of the MS 880 has to be ordered separately.

WAECO MagicSpeed MS 880

Comfort cruise control with speed limiter function



Features & functions

- > Set speed set and reset previous speed
- > Fine speed adjustment (tap up, tap down)
- Adjusts itself automatically to the vehicle parameters (speed signal and sensitivity)
- Acoustic and visual self diagnosis
- → ON/OF

Test mark

- > Speed limiter function
- > Easy to fit with cable sets for specific vehicles
- > Choice of three control elements
- Preconditions for installation: 12 V vehicle electrics, electronic accelerator, vehicle-specific cable set required

e-approved

icst mark	e approved		
Scope of delivery	interface unit, electronic module, clutch switch, set of cables, fixing materials, installation and operating instructions		
Product		Ref. No.	
MagicSpeed MS 880		9101400024	
Signal amplifier		MS-SV	
Optional extra MagicSpeed CBI 100, digital	-analogue translator	9101400020	

NEW

3.06

For vehicles with electronic accelerator

Designed for specific vehicles

Easy to fit

With speed limiter function

For the most popular vehicles of the following brands:

Audi // Citroën // Ford // Fiat // Hyundai // Kia // Nissan // Opel // Peugeot // Renault // Seat // Skoda // Toyota // VW For the current overview please refer to page 98 ff. of this catalogue or www.dometic-waeco.com

Chauffeur on board

Cruise controls with servo unit – for universal use

MS 400 and MS 700 cruise controls take the horror out of long journeys and speed limits.

The MS 400 uses a vacuum servo for linkage to the accelerator cable. The MS 700 was conceived for vehicles without vacuum power source (e.g. petrol engine vehicles with turbo). Both cruise control units

Two comfort models you can rely on: the MagicSpeed automatically adjust to the technical parameters of your vehicle (self-learn technology).

> Combine the basic module of your choice with the **control element** that suits your idea of comfort: a control lever fitted to the steering column, or a control element integrated in the dashboard.



WAECO MagicSpeed MS 700 3.06 Comfort cruise control for vehicles with electric servo **Features & functions** With self-learn > Set speed set and reset previous speed Acoustic and visual self diagnosis technology > Fine speed adjustment (tap up, tap down) > ON/OFF > Adjusts itself automatically to the vehicle > For all vehicles with 12-volt electrics parameters (speed or revs signal and **Choice of three** sensitivity) by means of self-learn control elements technology (see page 26) Preconditions for installation 12 V vehicle electrics, mechanical throttle linkage, electric speed signal. Especially for vehicles without vacuum power source Universal unit (e.g. petrol engine vehicles with turbo or vehicles with for vehicles without hydropneumatic brakes) vacuum power source Test mark e-approved to automotive directive Scope of delivery Electric servo unit with Bowden cable, electronic module, set of electric cables, clutch switch, installation and operating instructions servo MagicSpeed MS 700 MS-700 MagicSpeed CBI 100, digital-analogue translator 9101400020

Note: If in doubt where to find the speedometer signal cable, contact our technical service team. They can also advise as to whether or not you will need a signal amplifier for your vehicle.

Control elements for MagicSpeed MS 880, MS 700 and MS 400

WAECO MagicSpeed Accessories

3.06

Control lever to be fitted on the steering column



Features & functions

- > Easy installation on the steering column (left), inclination variable with angle disks
- > ON/OFF switch with status indication fitted on the steering lever
- > Fine speed adjustment (tap up, tap down)

Test mark	e-approved to automotive directive
Scope of delivery	Control lever, plug housing, fixing materials, installation instructions

Product	Ref. No.
Control lever	MS-RE/

Infra-red remote control to be fitted on the steering wheel



Features & functions

- > Easy installation on the steering wheel with a belt band
- > Remote control powered by a battery (CR2032 button cell)
- > Remote control unit with low-battery LED
- > ON / OFF switch (with status indication) to be fitted on the dashboard

Test mark e-approved to automotive directive

Scope of delivery: control element, control electronics, IR receiver, ON/OFF switch, power kit, fixing materials, installation instructions

Product	Ref. No.
IR remote control	MS-IR2

Control element to be fitted on the dashboard



Features & functions

- > Easy installation on the dashboard
- > ON/OFF switch
- > Fine speed adjustment (tap up, tap down)

Test mark	e-approved to automotive directive
	11
Scope of delivery	Control element, plug housing, fixing materials, installation instructions

Product	Ref. No.
Control lever	MS-BE3

Bowden cable mounting kit and signal amplifier

Product	Ref. No.	
Bowden cable mounting kit for Fiat Ducato JTD	MS-HA2	
Bowden cable mounting kit for Renault Opel Vivaro and Nissan Primastar	Trafic from year 2001, MS-HA3	
Bowden cable mounting kit für Ford Transit mit Kunststoffgaspedal	MS-HA4	
Signal amplifier	MS-SV	





in original equipment quality

Attractive design

Safe and secure: operation from the steering wheel

Easy installation on the dashboard



Driving stress? Not for me!

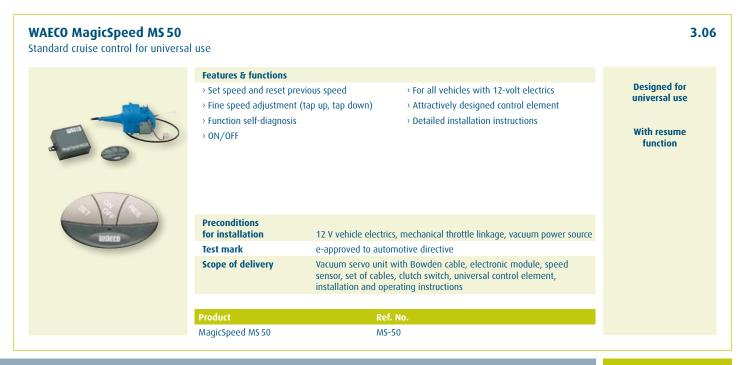
Cruise control

When driving your car, why not sit back and relax? Driving at a constant, steady speed is not only easier on the nerves, it also saves fuel. So simply take your foot off the gas – and let MagicSpeed MS 50 be your "chauffeur".

Whether driving on long, monotonous roads or on stretches with reduced speed limits – whatever speed you set with the press of a button will be precisely maintained

without you having to use the accelerator at all! With your "electronic chauffeur" you can always drive at the speed you want – and never faster than allowed.

MagicSpeed MS 50 works with a vacuum servo unit and comes at a truly affordable price.



WAECO MagicSpeed



Keep an eye on your speed

Drive safely and with full concentration thanks to the WAECO head-up display

at the same time: it's possible with the WAECO head-up display. The current speed is displayed on a non-reflecting projection film in front of the windscreen – right within the driver's field of view.

A glance at the vehicle speedometer takes about one **The head-up display is easy to install and operate.** second of your concentration. Say you are doing 100 km/h, that means you are driving 28 metres - blind! These metres may be crucial in critical situations ...

Keeping an eye on the speedometer and the road The system comes with an alarm function that can be activated to warn you when preset speed limits are exceeded. A convenience and safety feature that used to be reserved to the luxury class. Now available for retrofitting in WAECO quality.

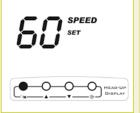
Note: If in doubt where to find the speedometer signal cable, contact our technical service team. They can also advise as to whether or not you will need a signal amplifier for your vehicle.

Luxury-class comfort at the touch of a button – programmed in 5 steps











1 Stand-by mode The display is ready for service as soon as you turn on the

for about two seconds.

Coarse adjustment Adjust the speed readout of the display to that of the speedoignition. All indicator lamps flash meter. To be done in four steps (10, 20, 40, 80 km/h).

Fine adjustment

Adjust the speed readout of the display to exactly that of the speedometer. To be done in a range from 50 to 250 km/h.

4 Set warning speed Set at what speed limit the display is to emit an audible warning signal (eight stages,

from 30 to 130 km/h).

Warning tone Naturally, you can also disable the warning function.



WAECO MagicSpeed HUD

Head-up display for projecting the speed to the windscreen



Features & functions

- › Displays current speed
- Speed warning function (e.g. at 30, 50 or 70 km/h)
- > 4 programming buttons
- Green LED lighting
- Speaker on top of the housing to emit warning signal
- Grey housing

- 3-pole connection cable (ignition, earth, speed signal)
- > Single-coated projection film
- > Light sensor display illumination dims as darkness sets in
- > Voltage supply via ignition plus

With speed warning function

3.06

Light sensor automatically adjusts
LED illumination

Test mark e-approved to automotive directive

Head-up display, connection cable, projection film, installation fittings, Scope of delivery installation and operating instructions

MHUD-100 MagicSpeed HUD Optional extra: signal amplifier MS-SV MagicSpeed CBI 100, digital/analog-Übersetzer 9101400020 Spare part: projection film MHUD-100PF

WAECO MagicTouch



Unlocking, locking, safely home ...

Remote control with many extras for convenience

New hand transmitter, well proven vehicle-specific design: the MagicTouch MT 200 radio remote control is available in tailor-made versions for many common vehicle types. Each unit comes complete with a specific cable set for fast and easy installation. Even technical laymen will quickly succeed. The MT 200 offers the basic functions "unlock" and "lock" in a range up to 20 metres. In either

case the indicators light up to confirm the respective command has been completed. A rolling code system provides high security against copying. In order that nobody in the family is left out in the cold, the MT200 can be upgraded to include up to five hand transmitters.

A universal retrofit remote control that takes you right to your doorstep for safety's sake – that's MagicTouch MT 400.

The ergonomic hand transmitter can be used for the basic functions "lock" and "unlock" as well as for useful extras like the **coming home function**, which activates the dipped headlights so you can see your way home. The MT 400 is suitable for almost any type of vehicle with factory-fitted or retrofit central locking system. Here is an overview of the comfort functions it provides:

Auto-reloc

Re-locks the car if none of the doors are opened after being unlocked by the hand transmitter.

Interior light

The interior light is switched on from unlocking the doors to starting the vehicle (for a maximum of 30 seconds).

Door locking from inside

Locks the doors while driving, unlocks the doors when the ignition is turned off.

Coming home function

Locking the vehicle activates the dipped headlights so you can see your way home.

WAECO MagicTouch MT 200

Car-specific radio remote control, cable set for fast and easy installation

Features & functions

- > Unlocking and locking of the original central locking system indicated by blinking hazard lights
- > Maximum security against copying through rolling code system
- > Large range of the hand transmitter (up to 20 metres)
- > Can be upgraded to include up to five hand transmitters

NEW

3.05

Triggers the hazard lights

Easy installation with cable sets for specific vehicles (see page 106)

New hand transmitter design with high-quality aluminium keys



Test mark e-approved to automotive directive, complies with R&TTE directive, certified for operation throughout Europe

Scope of delivery 1 hand transmitter, central unit with integrated receiver, set of cables,

installation instructions

Product Ref. No.

MagicTouch MT200 vehicle-specific*

Optional extra

Radio hand transmitter for MT 200 9101300008

For the most popular vehicles of the following brands:

Audi // Ford // Mercedes-Benz // Opel // Seat // Skoda // VW *For the current overview please refer to page 106 of this catalogue or www.dometic-waeco.com. You can also feel free to contact our technical service team.

WAECO MagicTouch MT 400

Radio remote control for universal retrofitting



Features & functions

- > Unlocking and locking of the central locking system via the hand transmitter
- Coming home function (dipped headlights turned on for 10 seconds), or extra function, e.g. operation of power windows, boot locks, tank cap locks, independent vehicle heater, etc.
- > Unlocking and locking indicated by blinking hazard lights
- › Auto relock
- (after erroneous unlocking, e.g. when putting the hand transmitter into the pocket, the doors will be automatically re-locked after a time lag of about one minute if none of the doors are opened during this period of time)
- Door locking with the hand transmitter while driving (without making the hazard lights blink; when the ignition is turned off, the doors will be automatically unlocked again)
- $\verb| Maximum security against copying through rolling code system \\$
- > Large range of the hand transmitter (up to 20 metres)
- > Can be upgraded to include up to five hand transmitters

NEW

3.05

Compatible with nearly all central locking systems

Designed for extra convenience and universal use!

Coming home function

New hand transmitter design with high-quality aluminium keys



New radio hand transmitter

Test marke-approved to automotive directive, complies with R&TTE directive, certified for operation throughout Europe

Scope of deliveryControl unit with receiver, two hand transmitters, set of cables,

installation and operating instructions, fixing materials

Product	Ref. No.
MagicTouch MT 400	9101300007
Optional extra Radio hand transmitter for MT 400	9101300009

WAECO MagicTouch



Touch and turn


A single touch will do

Retrofitting your vehicle with the MT 2000 one-touch indicator control gives you double benefits in terms of safety and operating comfort. All you need to do is connect the compact control unit to the indicators. A single touch of the indicator lever is enough to activate the blinking signal on the side you want – three or four times, depending on the selected sequence. This is particularly convenient in roundabouts or when overtaking: both leaving and filing back into the lane is clearly indicated by repeated blinking, just as traffic regulations require. The vehicles behind you receive sufficient warning, and you can entirely concentrate on the traffic situation while overtaking. What is more, the

system. When the system is activated – either directly or by remote control – the indicators light up to confirm the locking or unlocking action. The driver can then be sure that his "command" has been accepted – a convenience factor that used to be missing in many series-produced vehicles and could only be retrofitted individually until now.

The MagicTouch one-touch indicator control is the first product in the market to combine the two functions of "sequence blinking" and "door lock confirmation". And that at a very favourable price!





Daytime running lights prevents accidents

Automatic daytime light control with coming home function

Driving with lights on at daytime is mandatory in many European countries and considered a matter of course in the interest of traffic safety. ECE R48 even stipulates that the parking lights and sidelights must be activated in addition to the dipped headlights. For vehicles without factory-fitted daytime running lights (DRL), WAECO offers the MagicTouch daytime light control for retrofitting. An easy way to make sure your vehicle cannot be overlooked, even during daylight hours.

When you start the ignition MagicTouch TFL 100 automatically activates the complete vehicle lighting (dipped headlights, parking lights, sidelights, number

plate lights). There is no need to operate the original light switch, but its function is completely is retained. When the light is switched on manually, the daytime light control is deactivated.

Once you have safely arrived at your destination, the coming home function lights your way to the doorstep. When the ignition has been turned off, the dipped headlights stay on for a selectable period (0 to 120 sec.) a convenient extra you will soon come to appreciate.

light switch is operated manually and during

engine start

WAECO MagicTouch TFL 100 Daytime light control with coming home function **Features & functions Automatic light** Automatically activates the dipped headlights > With coming home function: dipped head activation – including lights stay on (for 0 to 120 seconds, as set when the ignition has been turned on during daylight hours beforehand) Simultaneously activates the complete vehicle > Conforms with ECE R48 regulation lighting (dipped headlights, parking lights, Coming home function sidelights, number plate lights) > Daytime light control is switched off when the up to 120 seconds

> Voltage supply: 12 volts DC

> No need to operate the light switch

> For dipped headlights up to 55 watts

Scope of delivery Control unit, set of cables, installation and operating instructions

MagicTouch TFL 100 2221300001 Simple installation

3.05

Fitted in a flash

The CAN bus compatible car alarm

Looking for an effective way to stop car thieves? MagicSafe car alarms provide comprehensive protection. They secure the doors, the tailgate and bonnet, and respond to the ignition.

The CAN bus compatible MagicSafe MS 670 car alarm

is fitted in record time and programmed with a vehiclespecific code just as quickly. It communicates directly with your car's CAN bus data lines and is conveniently (de-)activated by the original remote control. The alarm from the siren just cannot be ignored. Additionally, the hazard lights blink.



CAN bus
compatible:
fitted in a flash

WAECO MagicSafe MS 670

CAN bus compatible car alarm



Features & functions

- > Monitors the interior with ultrasonic sensors
- > Universal unit, vehicle-specific programming by code
- > Electronic key for emergency switch-off
- > Connection to original remote control, door contact switches and tailgate via CAN bus lines
- > Backup siren

Operating voltage	9 to 15 volts
Max. current consumption in alarm mode	approx. 800 mA
Current consumption in standby mode	10 mA
Indicator output	8 A
Operating temperature	0°C to +70°C
Alarm duration	30 sec.
Test mark	e-approved to automotive directive
Scope of delivery	Control electronics, backup siren, ultrasonic sensors, electronic key with base, installation and operating instructions
Product	Ref. No.
MagicSafe MS 670*	MS-670
magicatic matri	5 070

3.08

Activated and deactivated via the original hand

transmitter

For CAN bus vehicles

Interior surveillance can be disabled

Backup siren

Easy and quick installation

For the most popular vehicles of the following brands:

Audi // BMW // Fiat // Mercedes // Opel // Seat // Skoda // VW * For the current overview please refer to page 106 of this catalogue or www.dometic-waeco.com. You can also feel free to contact our technical service team.

The modular security concept

Analogue car alarm with add-on options

The analogue MagicSafe MS 660 universal car alarm is operated by means of two hand transmitters supplied with each unit. The modular design of the MS 660 gives you the opportunity to fit additional sensors: e.g. a radio

movement sensor, a tilt sensor, or up to 15 radio contact switches to secure storage compartments, roof boxes, trailers, etc.



WAECO MagicSafe MS 660

Comfort car alarm





- > Ultrasonic interior surveillance (can be switched off)
- Visual alarm via hazard lights
- Acoustic alarm via car horn
- Activation and deactivation via radio remote
- > Remote control of the central locking system
- Separate remote control of original convenience functions
- (alarm triggered by hand transmitter)

- > Programmable automatic activation, status indication by LED
- > Alarm memory function, for use with up to four programmable hand transmitters
- > Maximum security against copying through rolling code system (4.3 billion codes)
- > Large range of the hand transmitter (up to 20 metres)
- › Various programmable settings
- > Easy to install

NEW

3.08

Modular design with many add-on options

Up to 15 radio contact switches can be connected

Active protection of the vehicle interior

> Acoustic alarm via car horn

New hand transmitter design with high-quality aluminium keys



e-approved to automotive directive, complies with R&TTE directive, certified for operation throughout Europe

Scope of delivery

Test mark

2 radio hand transmitters, alarm control unit, ultrasonic interior surveillance, bonnet contact switch, status LED, emergency switch, relay for vehicle horn, pre-assembled cable set and fixing materials, installation and operating instructions, 2 alarm stickers



Movement sensor

New radio hand transmitter

Product	Ref. No.	
MagicSafe MS 660	9101600001	
Optional extras		
Siren	MS-620SI	
Hand transmitter	9101300009	
Movement sensor	9101600003	
Radio contact switch	9101600002	

Retrofit insert seat heaters

Warmly recommended in the cold season

Enjoy luxury-class seating comfort: MagicComfort retrofit insert seat heaters get your seat warm in a matter of seconds.

They are available in two versions – for one or for two seats. As with seat heating integrated by the manufacturer, the heating elements for the seat and the backrest are fitted between the upholstery and the seat cover; the retrofit doesn't alter the shape of the seats. The heat output can be set in two stages. The MSH-50-LIN control element (MSH 50 accessory) gives you the extra comfort of continuous temperature regulation. It can also be retrofitted at a later time.



WAECO MagicComfort MSH 501

Retrofit insert seat heater for driver or front passenger seat



Features & functions

- Pre-assembled set of cables with switching relay and two universal switches
- Heating elements of extremely flexible, coated wire
- > Low-cost product for one seat
- > Two heat stages: stage I = pleasant permanent heat, stage II = heat-up
- > Integrated temperature quard
- > For seats with detachable cover

Operating voltage	12 volts
Capacity	Stage I: 22 watts; stage II: 45 watts
Dimensions	Seat: 400 x 280 mm (L x W); backrest: 300 x 280 mm (L x W)
Test mark	e-approved to Automotive EMC Directive
Scope of delivery	2 heating elements, pre-assembled set of cables with relay and 1 universal switch, fixing materials, installation instructions

Product	Ref. No.
MagicComfort MSH501	9101700005

NEW

Low-cost product for one seat

Easy to fit, for seats with removable cover

Integrated temperature guard

WAECO MagicComfort MSH 50

Retrofit insert seat heater for driver and front passenger seat



"R" for the passenger's seat.

Features & functions

- Pre-assembled set of cables with switching relay and two universal switches
- Complete set for two seats
- Heating elements of extremely flexible, coated wire
- > Two heat stages: stage I = pleasant permanent heat, stage II = heat-up
- › Integrated temperature guard
- > For seats with detachable cover

Operating voltage

12 volts

Capacity

Stage I: 44 watts (2 seats); stage II: 90 watts (2 seats)

Dimensions

Seat: 400 x 280 mm (L x W); backrest: 300 x 280 mm (L x W)

Test mark

e-approved to Automotive EMC Directive

Scope of delivery

4 heating elements, pre-assembled set of cables with relay and 2 universal switches, fixing materials, installation instructions

Product	Ref. No.
MagicComfort MSH50	MSH-50
Optional extra Continuously adjustable control element	MSH-50-LIN

Easy to fit, for seats with removable cover

3.23

Integrated temperature guard



MSH-50-LIN

Heated seat - relaxed driving

Cosy warmth "from underneath"

You can do better than getting seated in an icy cold car on a cool day in winter or autumn.

Take the **heated seat covers of the MagicComfort series** for instance. Treat yourself – and your passenger – to the benefits of a warm seat. Feeling warm doesn't just add to the pleasure of driving, it is also **good for your health.** You'll be spared many bouts of

"flu" thanks to MagicComfort. The newly developed fastening system offers two easy options.





WAECO MagicComfort MH 40 - heated seat covers

Heated seat covers with two heat stages





Features & functions

- $\qquad \qquad \text{Comfortable, stable and safe seating position} \\$
- > Integrated lumbar support pad
- High quality cotton/polyester fabric, breathable
- > Two simple and practical fasting options
- Two heat stages: stage I = pleasant permanent heat, stage II = heat-up
- › Integrated temperature guard
- Suitable for cars with side airbags in the seats as approved by TÜV Rheinland
- Attractive zip-closure bag for storage in summer
- New: DC power plug with unique mechanics for a safe contact!

NEW

3.23

Fits, warms and protects

Integrated temperature guard

> With lumbar support pad




ProductRef. No.MagicComfort MH 40S 12 V, black9101700007MagicComfort MH 40GS 12 V, grey/black9101700008



NEW: lockable DC power plug!

WAECO MagicComfort / PowerVac

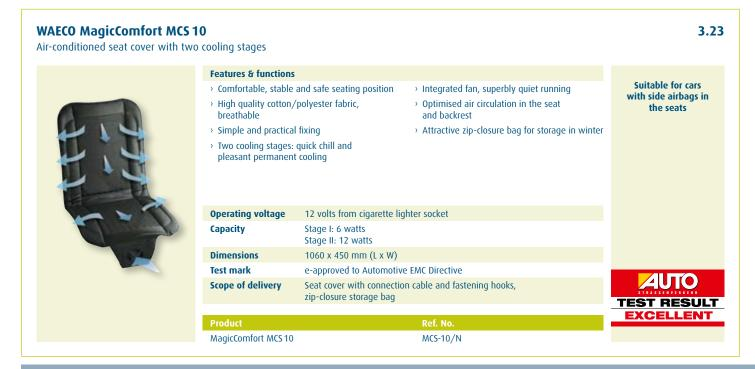


Particularly in summer long journeys can bring out a cold sweat on you – especially on your back, rear and legs.

Take cool seating comfort on board: the MagicComfort MCS 10. At the touch of a button the air-conditioned seat cover creates gentle air circulation on the seat surface – a genuine blessing for the driver or for the passenger. **The new, optimised model is even more effective.** The structured surface of the air vents spread across the

entire surface gives you a pleasant, slightly massaging effect. The quiet-running fan can be controlled in two stages.

And there is also a plus in seating comfort: now the air-conditioned seat cover adapts even better to the contours of your vehicle seats. Its pulled-up edges provide pleasant support. High-grade, easy-care materials make for a long service life.









Battery-operated wet-and-dry vacuum cleaner

Get rid of that dirt!

The handy vacuum cleaner comes complete with integrated battery – no need for an external power supply. And it's strong enough to get rid of the most ground in dirt. Even liquids are no problem for the combined wet-and-dry cleaner. It doesn't require much room for storage, either: small and compact, the handy gadget slots in to the boot or vehicle interior, the garage or the storeroom. The WAECO PowerVac battery gives you 18 minutes of uninterrupted operation. Then

it's time to connect it to the mains for recharging. The charging process takes between 10 and 14 hours and is cut off automatically by the integrated electronic circuit. The vacuum cleaner comes with a 3.8-litre dust container and a reusable fabric filter, both of which are simply taken off for emptying and cleaning.

WAECO PowerVac PV 100 3.31

Wet/dry vacuum cleaner with 12-volt rechargeable battery



Features & functions

- Handy, battery-powered vacuum cleaner for mobile use in cars, motorhomes, caravans, boats and home
- Maximum mobility with rechargeable 12-volt battery
- Material
 Handle: ABS Filter: polyester Dust container: PP

 Motor
 12 volts DC, 28,000 rpm

 Battery
 12 volts DC, 2.6 Ah

 Operating time Charging time
 10 to 14 h (automatic cut-off)
- > Can be recharged from 12 and 230 volts
- > Easy-to-clean dust container and fabric filter
- > Cleaning power: 400 mm water column

Capacity 3.8 litres

Power consumption ca. 90 W

Cleaning power ca. 400 mm
water column (±10%)

Operating temperature 0°C to +40°C

 Dimensions
 (H x W x D) 320 x 270 x 198 mm

 Weight
 2150 g

Scope of delivery Vacuum cleaner, hose, attachments for upholstery, rugs and narrow gaps, carrying strap, mains adapter, 12-volt charging cable, operating instructions

ProductRef. No.PowerVac PV100PV-100

Extendible crevice nozzle for narrow gaps – also between the front seats

Brush attachment for doormats, rugs and upholstery

Easy cleaning thanks to detachable dust container and fabric filter










WAECO coolers - the full choice!

Thermoelectric or compressor cooling

What's best about long journeys? Admiring the countryside, looking forward to your destination ... and the breaks, of course! Cool drinks and crisp snacks are refreshing and give you new energy for the next part of the drive. It is just as well, then, that high-performance and convenient WAECO coolers keep cool refreshments ready at hand. WAECO offers two different technologies to suit every need: lightweight and favourably priced thermoelectrics and high-performance compressor cooling.



Thermoelectric coolers by WAECO are especially lightweight and easy to transport. Moreover, they offer a welcome bonus: almost all thermoelectric coolers can heat as well.



Compressor coolers by WAECO excel for their excellent cooling performance. Covering a temperature range between +10°C and -18°C they match the performance of domestic refrigerators. For car, motorhome, office and home use.

- > Lightweight and compact
- > Convenient to carry
- > Cooling capacity up to 30°C below ambient temperature
- > Can be switched to heating mode
- For 12/24 volts DC as well as 230 volts AC (depending on the model)
- > Wear-resistant and maintenance-free
- > Favourably priced

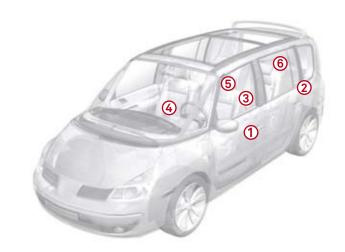
- > Powerful and durable refrigeration
- > Deep-freezing up to -18°C
- > Spacious and functional
- > High-performance compressor technology
- Intelligent CF special electronics with soft start and turbo cooler (CF-35 to CF-110)
- > Suitable for operation with a solar panel
- > Reliable and long-lasting

Fixed for cooling:

A safe place in the vehicle

Different vehicles, different coolers, different needs – another field where WAECO excels and comes up with the very solution that works.

Feel free to consult your specialist Dometic WAECO dealer for competent advice. Naturally, the Dometic WAECO team are happy to help, too.



① Simple "push-in" fastening

Small coolers like the TF-08 or TF-14 can be pushed between the front passenger seat and the backseat – a simple and effective means of keeping your cooler in place.

For example:

WAECO BordBar TF-08



Page 50



2 Simply stored in the boot

If the boot is filled with various items anyway, slip- and tilt-proof transport can normally be ensured by placing coolers amidst the luggage – without any additional means of fastening.

For example:

WAECO TropiCool TC-07



Page 54



③ ISOFIX fastening

Many vehicles are supplied with ISOFIX points for anchoring child seats on the rear bench. Using this well-established technology, WAECO has designed the TE-21-ISO car cooler for ISOFIX fastening.

WAECO BordBar TE-21-ISO



Page 52



4 Belt fastening on a seat

The belt is either guided along the lid hinges (TB-08) or across the front of the cooler (TB-15). For the front passenger seat or backseat.

For example:

WAECO BordBar TB-08



Page 48



5 Fastening between the seats

In three-seat rows the cooler can also be fitted in place of the middle seat and secured in place with the WAECO universal fixing kit. Fits CDF-25, CF-35, CF-40 and CF-50.

For example:

WAECO CoolFreeze CF-35



Page 66



6 Fastening in the boot

WAECO fridge slides (long or wide version) can be fitted wherever required, e.g. in the boot or on the loading area of off-road vehicles. The cooler is kept securely in its place during the drive and can be moved in or out on the slides for convenient loading and unloading. Available in two sizes.

For example:

WAECO CoolFreeze CF-80



age 68







Cooling comfort the easy way

Always ready at hand: thermoelectric coolers

You are looking for a lightweight, versatile cooler you can take virtually everywhere? Then a thermoelectric cooler from the vast WAECO product range is just what you need.

Lightweight and compact, your thermoelectric cooler takes up very little space and is easy to transport. It provides efficient cooling up to 30°C below the ambient temperature. Moreover, the unique thermoelectric technology gives you the option to keep food warm and appetising for hours.

Thermoelectric coolers from WAECO are the ideal companion for car journeys, camping or picnics, and they are a real treat in the office! The technology is maintenance-free and resists wear and tear – **for many years of undiminished enjoyment.**

Thermoelectric car coolers

Pages 46 - 49

WAECO BordBar







BordBar TB-08



BordBar TB-15

Thermoelectric car coolers / bottle cooler

Pages 50 - 53

WAECO BordBar



BordBar TF-08



BordBar TF-14



BordBar TE-21-ISO

WAECO MyFridge



MyFridge MF-1F

Thermoelectric coolers

Pages 54 – 57

WAECO TropiCool



TropiCool TC-07



TropiCool TC-14FL



TropiCool TC-21FL



TropiCool TC-35FL

Thermoelectric coolers

Pages 58 - 59

WAECO CoolFun




CoolFun CD-22



CoolFun CD-32

WAECO BordBar




Cost/benefit champion!

Universal car cooler with surprising extras



Generous cooling capacity at a bargain price ... this alone speaks for the WAECO BordBar AS-25. Add to this its versatility: shopping, picnic, sports, holiday, beach – the thermoelectric over-the-shoulder cooler copes without fuss. Fresh goodies, snacks and drinks stay superbly cool inside.









Velcro fasteners for a firm hold in the vehicle

A net pocket ...

... and two zip closure pockets

Adjustable shoulder strap for convenient transport

Textile appeal, tough inside

AS-25 is "your" cooler. Its inside is the sturdy housing of a box. Its outside consists of a highly effective layer of insulation material with a wear-resistant textile coating – designed in unobtrusive greys to match every outfit and any car interior.

Picnic accessories can be stored in two closable pockets and a net pocket.

The AS-25 is also very flexible in terms of energy supply: its cooling power comes either from a 12-volt car battery or the 230-volt mains.



WAECO BordBar



Everybody on board?

Compact coolers for the car: TB-08 and TB-15

The compact BordBar TB-08 makes travelling fun: surprisingly spacious and convenient in the car, it is small and light on the way to a picnic. The EPS-817U mains adapter permits operation from the 230-volt socket.

Have fun on the move – and enjoy your breaks with the BordBar TB-15. With its smooth, gentle curves in subtle greys, this elegant car cooler blends harmoniously with the interior of most vehicles. It is placed on the front passenger seat or the centrepiece of the rear seat and fastened with the safety belt. Both coolers will heat as well.







Available accessories:

Mains adapter EPS-817U, 230 V > 12 V, voltage monitor M 50U, 12 V, 5A

WAECO BordBar TB-08 4.08

Thermoelectric car cooler with cooling and heating function



Gross capacity	8 litres
Voltage	12 volts DC
Average power consumption	32 watts
Temperature range In the cooling mode	Up to 20°C below ambient temperature, in the heating mode: interior temperature limited by thermostat at +65°C
Insulation	ISOFOAM, CFC-free
System	Wear-free thermoelectrics (Peltier system)
Material	PP
Colour	Anthracite/grey
Weight	approx. 3.2 kg
Quality features	Accommodates 0.33-litre cans and 0.5-litre bottles standing upright, two drink holders, cold/warm option, fold-up lid that can be opened with one hand, cable compartment in the lid, fastened on the vehicle seat with the safety belt, additional belt for fastening between two seats, LED indicators for cooling/heating function
Test marks	CE, TÜV/GS, e-approved to 2006/28/EC (Automotive EMC Directive)

Product	Ref. No.	
BordBar TB-08	TB-08G-12	
Optional extras		
Mains adapter 230 V > 12 V	EPS-817U	
Voltage monitor 12 V, 5 A	M-50U-12	



Up to 20°C below ambient temperature



Up to +65°C in the heating mode



Simply strapped on a seat

WAECO BordBar TB-15 4.08

Thermoelectric car cooler with cooling and heating function



Gross capacity	approx. 15 litres
Voltage	12 volts DC
Average power consumption	40 watts
Temperature range	In the cooling mode: up to 20°C below ambient temperature, in the heating mode: interior temperature limited by thermostat at +65°C
Insulation	Polyurethane full-foam insulation
System	Wear-free thermoelectrics (Peltier system)
Material	ABS
Colour	Pale grey/dark grey
Weight	approx. 5.2 kg
Quality features	LED indicators for cooling/heating function and battery monitor, safe fastening on the vehicle seat with the safety belt, extensible fastening rail to avoid tilting in case of a sudden stop, safe pressure closure, ABS (Active Battery Security), accommodates 1.5- and 2-litre returnable bottles, cold/warm option, fold-up grid tray, serves as an armrest for extra comfort when fitted on the rear seat
Test marks	CE, TÜV/GS, e-approved to 2006/28/EC (Automotive EMC Directive)

※
Up to 20°C below ambient temperature
Hot F-Grole
Up to +65°C in the heating mode
(ABS)
Active Battery Security

1,5 ₊₂₁

Product	Ref. No.
BordBar TB-15	TB-15G-12
Optional extra	
Mains adapter 230 V > 12 V	EPS-817U



Passenger at the front or middle armrest in the rear

WAECO BordBar



Freshness for the taking

Super-cool, inside and out: the TF-08 and TF-14 car coolers

The **BordBar TF-08** is not only a convenient cooler but also a genuine eye-catcher with its soft and elegant textile cover. Extra comfort and convenience is provided by the shoulder strap and the **practical roller shutter closure**. Its Velcro fasteners can be used to fix the bag to the safety belt for a firm hold on a car seat.

The **BordBar TF-14** fits perfectly on the front passenger seat or one of the seats in the rear. It excels by its stylish, business-like looks and **super cooling performance up to 25°C below ambient**. Handy extra: **closing outside pockets** for anything that doesn't need cooling.







WAECO BordBar TF-08 4.08

Thermoelectric car cooler with roller shutter closure



Gross capacity	approx. 8 litres
Voltage	12 volts DC
Average power consumption	36 watts
Temperature range	20°C below the ambient temperature
Insulation	Polyurethane full-foam insulation
System	Wear-free thermoelectrics (Peltier system), cold/heat transmission to the interior by aluminium heat exchanger, heat dissipation to the outside by fan
Material	Frame components in plastic, textile cover in high-quality Oxford nylon
Colour	Black/grey
Weight	approx. 3.5 kg
Quality features	Easy-to-use roller shutter closure, practical shoulder strap, vertical space for three 1-litre bottles stored upright, soft textile cover, Velcro fasteners for a secure hold in the vehicle
Test marks	CE, TÜV/GS, e-approved to 2006/28/EC (Automotive EMC Directive)

Product	Ref. No.
BordBar TF-08	9105300001
Optional extras	
Mains adapter 230 V > 12 V	EPS-817U
Voltage monitor 12 V, 5 A	M-50U-12



Up to 20°C below ambient temperature




Kept tight behind the seat or fastened on a seat

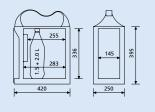
WAECO BordBar TF-14 4.08

Thermoelectric car cooler with reinforced insulation





Mains adapter EPS-817U



Gross capacity	14 litres
Voltage	12 volts DC
Average power consumption	36 watts
Temperature range	Up to 25°C below the ambient temperature
Insulation	Polyurethane full-foam insulation
System	Wear-free thermoelectrics (Peltier system), cold/heat transmission to the interior by aluminium heat exchanger, heat dissipation to the outside by fan
Material	Exterior in high-quality Oxford nylon, sides in hard-wearing, rubber-coated nylon
Colour	Silver-grey/black
Weight	approx. 4.6 kg
Quality features	Three practical, spacious exterior pockets with zip or snap fastener, practical carrying strap, improved insulating effect through reinforced insulation and additional aluminium foil inside the cooler, vertical space for 2-litre bottles
Test marks	CE, TÜV/GS, e-approved to 2006/28/EC (Automotive EMC Directive)

Product	Ref. No.
BordBar TB-14	TF-14AU-12
Optional extras	
Mains adapter 230 V > 12 V	EPS-817U
Voltage monitor 12 V, 5 A	M-50U-12



Up to 25°C below ambient temperature



Kept tight behind the seat or fastened on a seat





Kept safely in the passenger compartment

Car cooler for ISOFIX fastening

Many vehicles are supplied with ISOFIX points for anchoring child seats on the rear bench. Using this included in the set. A simple and cost-effective solution well-established technology, WAECO has designed the with built-in safety. BordBar TE-21-ISO for ISOFIX fastening. This car cooler is placed on the seat and simply plugs into the ISOFIX

points using the existing insert device or the one

WAECO BordBar TE-21-ISO 4.08

Thermoelectric car cooler for ISOFIX fastening



Gross capacity	approx. 21 litres	
Voltage	12/24 volts DC and 230 volts AC	
Power consumption	approx. 55 W at 12 V, approx. 60 W at 24 V, approx. 80 W at 230 V	
Average running time	32% at +20°C ambient temperature	
Temperature range	Cooling: +1°C to +15°C (up to 30°C below ambient temperature); heating: +50°C to +65°C	
Insulation	Polyurethane full-foam insulation	
System	Wear-free thermoelectrics (Peltier system), cold transmission to the interior by dynamically ventilated aluminium heat exchanger, heat dissipation to the outside by high-performance heat exchanger and brushless, wear-free fan	
Material	Cabinet of sturdy injection-moulded parts	
Colour	Dark grey/pale grey	
Weight	approx. 6.0 kg	
Quality features	TC special electronics: 7-stage electronic thermostat with LED indicators, memory function, soft-touch operating panel, intelligent power-save circuit, integrated mains supply unit with priority circuit, magnetic switch to deactivate the interior fan when the box is opened, detachable lid with snap closure, sturdy, fold-away handle, vertical space for 2-litre bottles, adjustable grid divider, ISOFIX system	
Test marks	TÜV/GS, e-approved to 2006/28/EC (Automotive EMC Directive)	
Product	Ref. No.	

TE-21-ISO

BordBar TE-21-ISO



Fitted on the rear seat with ISOFIX system





Thirst-quenching convenience

Elegant bottle cooler: holds drinks in place

It's WAECO's thirst-quenching concept: thanks to the **MyFridge MF-1F** bottle cooler there's always a cool drink at hand. The compact unit keeps up to 1.5 litres of your favourite drink up to 22°C below the ambient temperature. And it will even heat if required (up to +60°C).

WAECO MyFridge MF-1F - bottle holder with active cooling

- > Illuminated keys
- > Capacity for 1.5-litre bottles
- > Cools **up to 22°C** below the ambient temperature
- > Aluminium interior: for fast cooling/heating
- > Fastened with screws for a firm hold in the vehicle

WAECO MyFridge MF-1F

Thermoelectric bottle cooler for 12/24 volts



Voltage	12/24 volts DC
Power consumption	12 volts: 33 watts, 24 volts: 44 watts
Temperature range	Cooling mode up to 22°C below ambient temperature Heating mode up to +60°C beverage temperature
System	Wear-free thermoelectrics with exterior fan
Material	Outside: plastic; inside: aluminium
Colour	Grey/silver
Dimensions (W x H x D)	150 x 215 x 190 mm
Weight	1.2 kg
Quality features	Fits most commonly available 1 to 1.5-litre bottles, cooling and heating function, elegant design, sturdy construction, aluminium interior for fast cooling/heating, easy screw-mount installation
Test marks	CE, TÜV/GS, e-approved to 2006/28/EC (Automotive EMC Directive)

Product	Ref. No	
MyFridge MF-1F	MF-1F-12/24	
Optional extra Fixing kit for MF-1F	UFK-M	



4.15

Up to 22°C below ambient temperature



Up to +60°C in the heating mode

Ready for connection to 12/24 volts

Super-safe fastening with the fixing kit

WAECO TropiCool



Small classic and compact all-rounder

Always good for a surprise



The TropiCool TC-07 is the kind of small, lightweight cooler to take wherever you go. In the car it is kept on the floor between the seats, and when you are walking the comfortable shoulder strap keeps your hands free.

Looking for a compact cooler to suit whichever whim might take you? That means the TC-14FL is just the right thing. It's compact and light, easy to handle and a genuine all-round talent. Designed to run on virtually any current, it will chill or heat as required.

WAECO TropiCool TC-07

Thermoelectric cooler with shoulder strap



Gross capacity	approx. 7 litres
Voltage	12/230 volts DC/AC
Power consumption	approx. 36 watts
Temperature range	Cooling: approx. +5°C (up to 25°C below ambient temperature); Heating: approx. +65°C
Insulation	Polyurethane full-foam insulation
System	Wear-free thermoelectrics (Peltier system), cold/heat transmission to the interior through coated aluminium container, heat dissipation to the outside by brushless, wear-free fan
Colour	Dark grey/pale grey
Weight	approx. 2.8 kg
Quality features	Fixed point thermostats, ready for connection to 230 volts, shoulder strap, 12-volt connection cable and 230-volt mains adapter included
Test marks	CE, TÜV/GS, e-approved to 2006/28/EC (Automotive EMC Directive)

38
Up to 25°C below ambient temperature
Hot GOOD
Up to +65°C in the heating mode
12/230 volts
Kept tight behind the front passenger seat or in the boot

4.01

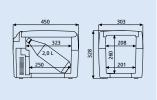
Product	Ref. No.	
TropiCool TC-07	TC-07UG-12/230	
Optional extras		
Voltage monitor 12 V, 5 A	M-50U-12	

WAECO TropiCool TC-14FL

Thermoelectric cooler with TC special electronics



Gross capacity	approx. 14 litres	
Voltage	12/24 volts DC and 230 volts AC	
Power consumption	approx. 55 watts at 12 V DC, approx. 60 watts at 24 V DC, approx. 80 watts at 230 V AC	
Temperature range	Cooling: +1°C to +15°C (up to 30°C below ambient temperature); Heating: +50°C to +65°C	
Insulation	Polyurethane full-foam insulation	
System	Wear-free thermoelectrics (Peltier system), cold transmission to the interior by dynamically ventilated aluminium heat exchanger, heat dissipation to the outside by high-performance heat exchanger and brushless, wear-free fan	
Material	Sturdy injection moulded parts	
Colour	Dark grey/pale grey	
Weight	approx. 5.0 kg	
Quality features	TC special electronics: 7-stage electronic thermostat with LED indicators, memory function, soft-touch operating panel, intelligent power-save circuit. Integrated mains supply unit with priority circuit, magnetic switch to deactivate the interior fan when the box is opened, detachable lid with magnetic closure, sturdy, fold-away handle	
Test marks	CE, TÜV/GS, e-approved to 2006/28/EC (Automotive EMC Directive)	



Product	Ref. No.	
TropiCool TC-14FL	TC-14FL-AC	
Optional extras		
Universal fixing kit	UFK-T	
Voltage monitor 12 V, 5 A	M-50U-12	



4.01

Up to 30°C below ambient temperature



Up to 65°C in the heating mode



12/24/230 volts



Can be fitted in the boot with the universal fixing kit

WAECO TropiCool



Ample space for freshness

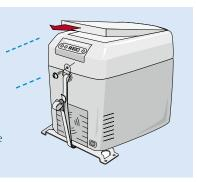
Easy living from the boot: TC-21FL and TC-35FL



You like to enjoy life without compromising? Fine, because these coolers excel for their generous size and finish. With many exclusive features to suit: TC special electronics, cooling & heating, memory function, easy handling ... just start enjoying!

The detachable pull-off lid enables fast and convenient access, even in confined spaces.

In the boot, the universal fixing kit provides a sound and secure hold for the coolers of the TC series. Its sturdy metal rails are screwed down, and the cooler is fastened with belts.



A firm hold at a click

Also as TE-21-ISO with ISOFIX fastening. Read more on this on page 52.

4.01

WAECO TropiCool TC-21FL

Thermoelectric cooler with TC special electronics



Gross capacity	approx. 21 litres
Voltage	12/24 volts DC and 230 volts AC
Power consumption	approx. 55 watts at 12 V DC, approx. 60 watts at 24 V DC, approx. 80 watts at 230 V AC
Average running time	32% at +20°C ambient temperature
Temperature range	Cooling: +1°C to +15°C (up to 30°C below ambient temperature); heating: +50°C to +65°C
Insulation	Polyurethane full-foam insulation
System	VWear-free thermoelectrics (Peltier system), cold transmission to the interior by dynamically ventilated aluminium heat exchanger, heat dissipation to the outside by high-performance heat exchanger and brushless, wear-free fan
Material	Sturdy, injection-moulded parts
Colour	Dark grey/pale grey
Weight	approx. 6.0 kg
Quality features	TC special electronics: 7-stage electronic thermostat with LED indicators, memory function, soft-touch operating panel, intelligent power-save circuit. Integrated mains supply unit with priority circuit, magnetic switch to deactivate the interior fan when the box is opened, detachable lid with magnetic closure, sturdy, fold-away handle, vertical space for 2-litre bottles, adjustable grid divider
	55 TÜLL (55 L. 2004 (20)55

Can be fitted in the

Up to 30°C below ambient temperature

in the heating mode

12/24/230 volts



universal fixing kit

4.01

boot with the

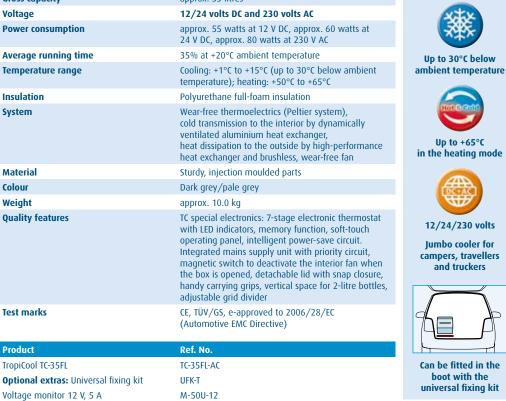
WAECO TropiCool TC-35FL

Thermoelectric cooler with TC special electronics

Test marks



Product	Ref. No.	
Test marks	CE, TÜV/GS, e-approved to 2006/28/EC (Automotive EMC Directive)	
Quality features	TC special electronics: 7-stage electronic therm with LED indicators, memory function, soft-tou operating panel, intelligent power-save circuit Integrated mains supply unit with priority circumagnetic switch to deactivate the interior fan the box is opened, detachable lid with snap chandy carrying grips, vertical space for 2-litre ladjustable grid divider	
Weight	approx. 10.0 kg	
Colour	Dark grey/pale grey	
Material	Sturdy, injection moulded parts	
System	Wear-free thermoelectrics (Peltier system), cold transmission to the interior by dynamicall ventilated aluminium heat exchanger, heat dissipation to the outside by high-perforn heat exchanger and brushless, wear-free fan	
Insulation	Polyurethane full-foam insulation	
Temperature range	Cooling: +1°C to +15°C (up to 30°C below amb temperature); heating: +50°C to +65°C	
Average running time	35% at +20°C ambient temperature	
Power consumption	approx. 55 watts at 12 V DC, approx. 60 watts 24 V DC, approx. 80 watts at 230 V AC	
Voltage	12/24 volts DC and 230 volts AC	
Gross capacity	approx. 35 litres	



WAECO CoolFun





Pit stop at bargain price

Affordable coolers with DC/AC connection and astonishing extras

WAECO CoolFun coolers are light and handy, yet they have a great deal to offer. Cheerfully blue in colour and compact in design, they are surprisingly roomy inside – large enough to accommodate even tall bottles.

The "trick" is that the **innovative thermoelectric system** takes up little space while providing impressive functionality. It will not only bring the temperature down to +5°C, but also raise it to +70°C if required. Thanks to the **integrated 230-volt mains adapter** you can run your cooler from the mains at home or the cigarette lighter of

your vehicle. The priority circuit for 230 volts reduces the strain on the vehicle battery to a minimum.

Additionally, the WAECO CoolFun CD-32 features a **power-save** circuit for maximum economy. The CoolFun CD-22 comes with an **extra insulating lid** for convenient transport without power supply.

WAECO CoolFun adds pleasure to your break – in your free time and at work.

WAECO CoolFun CD-22 4.02

Thermoelectric cooler at an entry-level price

Gross capacity



Extra insulating lid (ideal for going to the beach)

Voltage	12/230 volts DC/AC
Power consumption	approx. 48 watts
Temperature range	Cooling: up to 20°C below the ambient temperature, heating: interior temperature limited by thermostat at +65 °C
Insulation	Polyurethane full-foam insulation
System	Wear-free thermoelectrics (Peltier system)
Material	Sturdy injection-moulded parts
Colour	Blue/white
Weight	approx. 4.8 kg
Quality features	Brushless fan, vertical space for standing 1.5-litre bottles, dynamic interior ventilation, cold/warm option, practical recessed grip in the lid, ready for connection to 12/230 volts with priority for 230 volts, additional insulating lid
Test marks	CE, TÜV/GS, e-approved to 2006/28/EC (Automotive EMC Directive)

approx. 22 litres

Product	Ref. No.
CoolFun CD-22	CD-22-AC
Optional extra	
Voltage monitor 12 volts 5 A	M-50U-12



Up to 20°C below ambient temperature



Up to +65°C in the heating mode



12/230 volts



Placed e.g. between the driver's seat and the rear seat

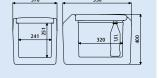
4.02

WAECO CoolFun CD-32

Thermoelectric cooler with spacious interior



Gross capacity	approx. 32 litres
Voltage	12/230 volts DC/AC
Power consumption	approx. 60 watts at 12 volts, approx. 70 watts at 230 volts
Temperature range	Cooling: +5°C to +15°C (up to 25°C below the ambient temperature); Heating: +55°C to +70°C
Insulation	Polyurethane full-foam insulation
System	Wear-free thermoelectrics (Peltier system), cold transmission to the interior by dynamically ventilated aluminium heat exchanger, heat dissipation to the outside with high-performance heat exchanger and brushless, wear-free fan
Material	Sturdy injection-moulded parts
Colour	Blue/white
Weight	approx. 8.0 kg
Quality features	Power-save circuit, interior temperature continuously variable with slide switch from 5°C to 15°C or 55°C to 70°C, ON/OFF and cold/warm switches on membrane keypad, vertical space for 2-litre bottles, can be used as a chest or upright fridge, ready for connection to 12/230 volts with priority for 230 volts
Test marks	CE, TÜV/GS, e-approved to 2006/28/EC (Automotive EMC Directive)



Product	Ref. No.
CoolFun CD-32	CD-32-AC
Optional extra	
Voltage monitor 12 volts 5 A	M-50U-12



Up to 25°C below ambient temperature



Up to +70°C in the heating mode



12/230 volts



Placed e.g. between the driver's seat and the rear seat





Refrigeration at its most powerful

Compressor coolers

Powerful cooling is a top priority for you? Then a WAECO compressor cooler is the obvious choice.

Covering a temperature range from $+10^{\circ}$ C to -18° C, these units are just as powerful as a domestic fridge. The difference is they can be used wherever you want: in cars and motorhomes, in holiday apartments ... and at home as well.

Intelligent CF special electronics (CF-35 to CF-100) with soft start, turbo cooler and digital temperature readout make for accurate regulation and convenient handling. WAECO compressor coolers are highly efficient and modest in power consumption. Moreover, they are suitable for operation with a solar panel. A trend-setting technology concept — with compressor power and in excellent WAECO quality.

Compressor coolers with deep-freeze function

Pages 62 - 65

WAECO CoolFreeze CDF







CoolFreeze CDF-11

CoolFreeze CDF-18

CoolFreeze CDF-25

The most powerful compressor coolers

Pages 66 - 69

WAECO CoolFreeze CF



CoolFreeze CF-35

CoolFreeze CF-40

CoolFreeze CF-50



CoolFreeze CF-80

CoolFreeze CF-110

"DC + AC" - WAECO products that are at home the world over

Boundless mobility is the order of the day – this goes for business as well as for all leisure activities. This is why more and more WAECO coolers come with the "DC + AC" logo, which shows they are designed for global use.

- > Operation on either 12/24 volts DC or 100 240 volts AC
- > Integrated priority circuit for mains operation







CF special electronics with digital temperature readout, soft start and turbo cooler

The five CoolFreeze coolers CF-35 to CF-110 are equipped with the CF special electronics system featuring the following functions:

- > Intelligent, automatic turbo cooler
- > 3-stage battery protection to be set on the digital display
- > 4-digit display readout
- > Digital readout in Celsius or Fahrenheit
- > Free temperature setting on the display
- Display of current interior temperature
- > Status and error indication by 2 separate LEDs
- > Memory function saves the last settings



Turbo power with economy. The CF special electronics system gives the compressor a soft and power-saving start at 2500 rpm. If the preset temperature is not reached within a short period of time or a temperature below -12°C has been set, the turbo cooler switches on automatically to boost the compressor speed to 3500 rpm. As soon as a preset temperature up to -12°C has been reached, the system switches back to economy mode (except if a temperature below -12°C has been set). **The outcome:** fast yet economical cooling from $+10^{\circ}\text{C}$ to -18°C .

WAECO CoolFreeze CDF



The **deep-freeze suitable WAECO CoolFreeze CDF-11** opens a new chapter in the world of compressor coolers. In terms of size reduction it reaches a dimension that used to be impossible for technical reasons. **Super-compact** like a thermoelectric car cooler, it easily fits on the

passenger or rear seat where it is secured in place with the seat belt. 10.5 litres capacity for refrigeration and deep-freezing up to –18°C, regardless of the temperature outside. Lightweight at just 8.8 kg and convenient to carry with the shoulder strap.



Two practical drinks holders, convenient one-hand operation



Enough space for a day's provisions, an extra compartment for bits and pieces



Display with digital temperature readout



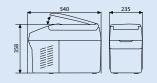
Connection cable for 12/24 volts DC, battery monitor (can be switched off)



WAECO CoolFreeze CDF-11Portable compressor cooler for refrigeration and deep-freezing



Gross capacity	approx. 10.5 litres	
Voltage	12/24 volts DC	
Power input	approx. 30 watts	
Temperature range	+10°C to -18°C continuously variable via electronic thermostat	
Power consumption	0.36 kWh/24 h	
Insulation	CFC-free PU foam	
System	Compressor with integrated control electronics, low-voltage protection (can be switched off), electronic fuse/automatic reverse pole protection	
Material	Cabinet and lid: PP	
Colour	Pale grey/dark grey	
Weight	approx. 8.8 kg	
Quality features	Electronic thermostat with digital temperature readout, 3-stage battery monitor, LED interior light, adjustable shoulder strap, two drinks holders, easy and safe fastening with the seat belt	
Scope of delivery	DC connection cable	
Test marks	CE, e-approved to 2006/28/EC (Automotive EMC Directive)	



Product	Ref. No.
CoolFreeze CDF-11	9105100007
Optional extra Mains adapter 230 V > 12/24 V	EPS-100W

4.29



NEW

Temperature range +10°C to -18°C



Suitable for solar operation

Extremely compact design

Two integrated drinks holders

Safe fastening in the vehicle with the seat belts

230-volt connection with low-priced mains adapter

Compressor cooling "light"

Fridge and freezer all in one

A flyweight of a compressor cooler with an **empty weight of just 11.5 kg**, and convenient to transport with the sturdy carrying handle: the WAECO CoolFreeze CDF-18 offers a full **18-litre capacity** for snacks and drinks. This is due to the unit's optimised inside and outside dimensions and to the compact design of the high-tech compressor. In terms of performance, the CDF-18 qualifies as a true heavyweight: **refrigeration and deep-freezing up to -18°C at minimal energy consumption!**



WAECO CoolFreeze CDF-18

Portable compressor cooler for refrigeration and deep-freezing



Gross capacity	approx. 18 litres	
Voltage	12/24 volts DC	
Power input	approx. 35 watts	
Average running time	10% at +20°C ambient temperature 18% at +32°C ambient temperature both at +5°C interior temperature	
Power consumption	Power input x average running time	
Temperature range	+10°C to –18°C, continuously variable via electronic thermostat	
Insulation	CFC-free polyurethane full-foam insulation	
System	Compressor with integrated control electronics, low-voltage protection adjustable for leisure or starter battery by means of a slide switch, electronic fuse/automatic reverse pole protection, dynamically ventilated wire tube condenser, aluminium rollbond evaporator	
Material	Cabinet: PP; lid: PE	
Colour	Body: pale grey/dark grey; lid: dark grey	
Weight	approx. 11.5 kg	
Quality features	Detachable fold-up lid, sturdy carrying handle, vertical space for standing 2-litre bottles	
Scope of delivery	DC connection cable	
Test marks	CE, TÜV/GS, e-approved to 2006/28/EC (Automotive EMC Directive)	



Temperature range +10°C to -18°C



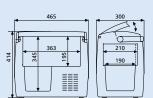
Suitable for solar operation

Energy saver: short running times with reinforced insulation: consumes only 0.29 Ah/h to reach +5°C interior temperature at +20°C ambient temperature

Protective cover as accessory (page 69)



Simply placed behind a seat



	Product
1	CoolFreez
	Optional
	Mains ada
	Mains ada

 roduct
 Ref. No.

 polFreeze CDF-18
 9105100002

 ptional extras
 ains adapter 230 V > 24 V
 EPS-100W

 ains adapter 230 V > 12 V
 EPS-817U



Easy to operate, secure closing mechanism



Insulating protective cover

Robust, elegant, extremely comfortable carrying handle



IC-CF-18

Vertical insertion of the folding grid: space for standing 2-litre bottles



Salad underneath, bottles above: the horizontal folding grid arranges everything



Left: continuously variable electronic thermostat; right: two-stage battery monitor

Fits into every niche

Slim size, nice price

It fits where others won't: slim and tall, the WAECO CoolFreeze CDF-25 neatly slots into narrow gaps and niches of your vehicle where it **can be secured in place by a fixing kit**. It is convenient to transport and provides 23 litres capacity for refrigeration or deep-freezing.

Energy consumption is minimal. All in all, a cool insider tip for price-conscious buyers!



WAECO CoolFreeze CDF-25

Portable compressor cooler for refrigeration and deep-freezing



Gross capacity	approx. 23 litres (19 l for refrigeration/deep-freezing, 4 l for fresh food)	
Voltage	12/24 volts DC	
Power input	approx. 35 watts	
Average running time	15% at +20°C ambient temperature, 19% at +32°C ambient temperature, both at +5°C interior temperature	
Power consumption	Power input x average running time	
Temperature range	+10°C to −18°C, continuously variable via electronic thermostat	
Insulation	CFC-free polyurethane full-foam insulation	
System	Compressor with integrated control electronics, low voltage protection adjustable for leisure and starter battery by means of a slide switch, electronic fuse/automatic reverse pole protection, dynamically ventilated wire tube condenser, aluminium rollbond evaporator	
Material	Cabinet: PP, lid: PE	
Colour	Body: pale grey/dark grey; lid: dark grey	
Weight	approx. 12.5 kg	
Quality features	Detachable lid (lid mount at the front), vertical space for standing 2-litre bottles	
Scope of delivery	DC connection cable, detachable wire basket	
Test marks	CE, TÜV/GS, e-approved to 2006/28/EC (Automotive EMC Directive)	
Product	Ref. No.	
CoolFreeze CDF-25	9105100003	
Optional extras		



Temperature range +10°C to -18°C



Suitable for solar operation

Slim body – minimal space consumption

Protective cover and fixing kit as accessories (page 69)

230-volt connection with low-priced mains adapters



Universal fixing kit for boot/cargo area



Closing mechanism: easy to use and super-safe



Mains adapter 230 V > 24 V

Mains adapter 230 V → 12 V

Insulating protective cover

Universal fixing kit

Left: continuously variable electronic thermostat; right: two-stage battery monitor



EPS-100W

EPS-817U

UFK-C

IC-CF-25

Robust lid hinge, sturdy injection moulded cabinet



Space for upright storage of 2-litre bottles across the entire base

Concentrated cooling power

Premium boxes for all applications

The cooling power of CoolFreeze compressor coolers is unsurpassed – even in warm ambient conditions. The high-performance premium appliances provide ample space for cooling and deep freezing: 37 litres, 49, 80 ... yes, even 106 litres of volume for your goodies. Ergonomically shaped recessed grips and sturdy carrying handles facilitate transport.

WAECO CoolFreeze coolers can be operated on almost any mains network in the world. Whether **12, 24, 100 or 240 volts** – the innovative electronic system recognises each voltage and adjusts itself accordingly.

Available accessories: insulating protective covers, fridge slides in two sizes for front or side slide-out access, universal fixing kit for CF-35 to CF-50.



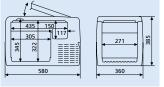
WAECO CoolFreeze CF-35 4.10

Compressor cooler for refrigeration and deep-freezing with CF special electronics



Gross capacity	approx. 31 litres (26.5 l for refrigeration/deep-freezing, 4.5 l for fresh food)	
Voltage	12/24 volts DC and 100 – 240 volts AC	
Power consumption	approx. 45 watts	
Average running time	15% at +20°C ambient temperature 19% at +32°C ambient temperature both at +5°C interior temperature	
Power consumption	Power input x average running time	
Temperature range	+10°C to -18°C, free temperature setting via electronic thermostat with digital temperature readout	
Insulation	CFC-free polyurethane full-foam insulation	
System	Fully hermetic Danfoss BD35F compressor with integrated control electronics, low voltage protection adjustable for leisure and starter battery via electronic system, electronic fuse/automatic reverse pole protection, dynamically ventilated wire tube condenser, aluminium rollbond evaporato	
Material	Cabinet: PP, lid: PE	
Colour	Body: pale grey/dark grey; lid: dark grey	
Weight	approx. 15 kg	
Quality features	Detachable lid (lid mount at the front), interior light, vertical space for standing 1.5-litre bottles. CF special electronics with soft start and turbo cooler (p. 61)	
Scope of delivery	DC and AC connection cables, evaporator grille, detachable carrying handles	
Test marks	CE, TÜV/GS, e-approved to 2006/28/EC (Automotive EMC Directive)	
Product	Ref. No.	
CoolFreeze CF-35	CF-035AC	



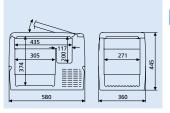


WAECO CoolFreeze CF-40 4.10

Compressor cooler for refrigeration and deep-freezing with CF special electronics



Gross capacity	approx. 37 litres (31 l for refrigeration/deep-freezing, 6 l for fresh food)	
Voltage	12/24 volts DC and 100 – 240 volts AC	
Power input	approx. 45 watts	
Average running time	18% at +20°C ambient temperature 22% at +32°C ambient temperature both at +5°C interior temperature	
Power consumption	Power input x average running time	
Temperature range	+10°C to -18°C, free temperature setting via electronic thermostat with digital temperature readout	
Insulation	CFC-free polyurethane full-foam insulation	
System	As for CF-35	
Material	Cabinet: PP, lid: PE	
Colour	Body: pale grey/dark grey, lid: dark grey	
Weight	approx. 16 kg	
Quality features	Detachable lid (lid mount at the front), interior light, vertical space for standing 2-litre bottles. CF special electronics with soft start and turbo cooler (p. 61)	
Scope of delivery	DC and AC connection cables, removable wire basket, detachable carrying handles	
Test marks	CE, TÜV/GS, e-approved to 2006/28/EC (Automotive EMC Directive)	



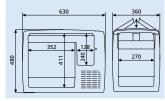
Product	Ref. No.
CoolFreeze CF-40	CF-040AC
Optional extras	
Fridge slide, long	SLD-060
Fridge slide, wide	SLD-060W
Universal fixing kit	UFK-C
Insulating protective cover	IC-CF-40

WAECO CoolFreeze CF-50

Compressor cooler for refrigeration and deep-freezing with CF special electronics



Gross capacity	approx. 49 litres (41 l for refrigeration/deep-freezing, 8 l for fresh food)	
Voltage	12/24 volts DC and 110 – 240 volts AC	
Power input	approx. 45 watts	
Average running time	15% at +20°C ambient temperature 19% at +32°C ambient temperature both at +5°C interior temperature	
Power consumption	Power input x average running time	
Temperature range	+10°C to -18 °C, free temperature setting via electronic thermostat with digital temperature readout	
Insulation	CFC-free polyurethane full-foam insulation	
System	As for CF-35	
Material	Cabinet: PP, lid: PE	
Colour	Body: pale grey/dark grey; lid: dark grey	
Weight	approx. 18 kg	
Quality features	Detachable lid (plug-in lid mount, variable left/right), interior light, vertical space for standing 2-litre bottles. CF special electronics with soft start and turbo cooler (p. 61)	
Scope of delivery	As for CF-40	
Test marks	CE, TÜV/GS, e-approved to 2006/28/EC (Automotive EMC Directive)	



Product	Ref. No.
CoolFreeze CF-50	CF-050AC
Optional extras Fridge slide, long	SLD-060
Fridge slide, wide	SLD-060W
Universal fixing kit	UFK-C
Insulating protective cover	IC-CF-50



Temperature range +10°C to -18°C

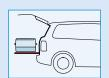


Suitable for solar operation



12/24 volts DC and 100 – 240 volts AC

Protective cover, fridge slides and fixing kit as accessories (page 69)



Universal fixing kit for boot/cargo area

CF-50: Detachable lid, folds up transversely, variable lid mounts





CF special electronics with soft start and turbo cooler



WAECO CoolFreeze CF-80 4.10

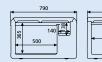
Large-capacity cooler for refrigeration and deep-freezing with CF special electronics



Gross capacity	approx. 80 litres (73 l for refrigeration/deep-freezing, 7 l for fresh food)	
Voltage	12/24 volts DC and 100 – 240 volts AC	
Power input	approx. 65 watts	
Average running time	12% at +20°C ambient temperature 22% at +32°C ambient temperature both at +5°C interior temperature	
Power consumption	Power input x average running time	
Temperature range	+10°C to -18°C, free temperature setting via electronic thermostat with digital temperature readout	
Insulation	CFC-free PU foam	
System	Fully hermetic Danfoss BD50F compressor with integrated control electronics, low voltage protection adjustable for leisure and starter battery via electronic system, electronic fuse/automatic reverse pole protection, dynamically ventilated fin condenser, aluminium rollbond evaporator	
Material	Cabinet: coated sheet steel, top and base: PP, lid: PE	
Colour	Body: pale grey/dark grey, lid: pale grey	
Weight	approx. 31 kg	
Quality features	Detachable lid (screw-on lid mount, variable left/right), sturdy latches and hinges, interior light, vertical space for 2-litre bottles. CF special electronics with soft start and turbo cooler (p. 61)	
Scope of delivery	DC and AC connection cables, removable wire basket, detachable carrying handles	
Test marks	CE, TÜV/GS, e-approved to 2006/28/EC (Automotive EMC Directive)	

Suitable for solar operation
DC-AC
12/24 volts DC and 100 – 240 volts AC
Jumbo coolers
for personal and professional use
CF special electronic with soft start and turbo cooler

Temperature range +10 °C to -18 °C





WAECO CoolFreeze CF-110



790	500
140	400

Product	Ref. No.	
CoolFreeze CF-80	CF-080AC	
Optional extras: Fridge slide, long	SLD-110	
Fridge slide, wide	SLD-110W	
Insulating protective cover	IC-CF-80	

Gross capacity	approx. 106 litres (93 l for refrigeration/deep-freezing, 13 l for fresh food)
Voltage	12/24 volts DC and 100 – 240 volts AC
Power input	approx. 65 watts
Average running time	14% at +20°C ambient temperature 25% at +32°C ambient temperature both at +5°C interior temperature
Power consumption	Power input x average running time
Temperature range	+10°C to −18°C, free temperature setting via electronic thermostat with digital temperature readout
Insulation	CFC-free PU foam
System	As for CF-80
Material	Cabinet: coated sheet steel, top and base: PP, lid: PE
Colour	Body: pale grey/dark grey, lid: pale grey
Weight	approx. 33 kg
Quality features	Detachable lid (screw-on lid mount, variable left/right), sturdy latches and hinges, interior light, vertical space for 2-litre bottles. CF special electronics with soft start and turbo cooler (p. 61)
Scope of delivery	DC and AC connection cables, removable wire basket, detachable carrying handles
Test marks	CE, TÜV/GS, e-approved to 2006/28/EC

	detachable carrying handles
Test marks	CE, TÜV/GS, e-approved to 2006/28/EC (Automotive EMC Directive)
Product	Ref. No.
CoolFreeze CF-110	CF-110AC
Optional extras: Fridge slide, long	SLD-110
Fridge slide, wide	SLD-110W
Insulating protective cover	IC-CF-110



Protective cover and fridge slides

as accessories (page 69)

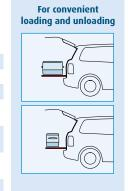
Convenient loading and unloading with fridge slides

Fridge slides (Slides)

SLD-060/060W: Fridge slides for CF-35/CF-40/CF-50 SLD-110/110W: Fridge slides for CF-80/CF-110

For fastening of WAECO CoolFreeze coolers in vehicles and for convenient loading and unloading

convenient loading and unloading		
Material/colour	Powder coated metal/gre	у
Weight	SLD-060/060W = 11.5 kg,	SLD-110/110W = 19.4 kg
Dimensions (W x H x D) mm		
SLD-060	Retracted: Extended:	421 x 85.4 x 760 421 x 85.4 x 1418
SLD-060W	Retracted: Extended:	789 x 85.3 x 475 789 x 85.3 x 938
SLD-110	Retracted: Extended:	574 x 85.4 x 909 574 x 85.4 x 1677
SLD-110W	Retracted: Extended:	939 x 85.3 x 690 939 x 85.3 x 1368
Quality features	SLD-060/060W: 50 kg ma SLD-110/110W: 100 kg m tie-down straps included i	ax. load capability



4.10









SLD-110W

Product	Ref. No.
Fridge slide, long for CF-35/40/50	SLD-060
Fridge slide, wide for CF-35/40/50	SLD-060W
Fridge slide, long for CF-80/110	SLD-110
Fridge slide, wide for CF-80/110	SLD-110W

Universal fixing kit

For CoolFreeze CDF-25, CF-35, CF-40, CF-50

For fastening of WAECO CoolFreeze coolers in vehicles

Material	Powder coated metal
Colour	Black
Scope of delivery	Two frame sections, adjustable strap with snap lock, set of screws



4.10

4.10



Product	Ref. No.
Universal fixing kit	UFK-C

Insulating protective covers

Insulating protective covers for CoolFreeze CDF-18, CDF-25, CF-35, CF-40, CF-50, CF-80, CF-110

Insulating protective covers with detachable lid and base. Outside pockets to store small items. Four fixing rings to secure the box safely in the vehicle.



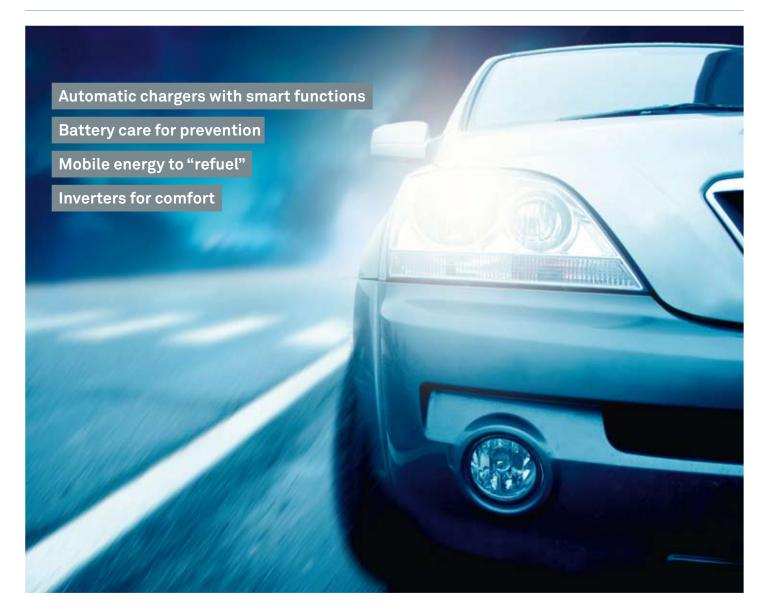
Product		Ref. No.	
Protective cover for CoolFreeze CDF-18	30 x 10 x 50 cm	IC-CF-18	
Protective cover for CoolFreeze CDF-25	30 x 10 x 60 cm	IC-CF-25	
Protective cover for CoolFreeze CF-35	38 x 10 x 60 cm	IC-CF-35	
Protective cover for CoolFreeze CF-40	38 x 10 x 60 cm	IC-CF-40	
Protective cover for CoolFreeze CF-50	40 x 15 x 68 cm	IC-CF-50	
Protective cover for CoolFreeze CF-80	46 x 12 x 78 cm	IC-CF-80	
Protective cover for CoolFreeze CF-110	50 x 14 x 78 cm	IC-CF-110	

Extra protection and insulation for your cooler









Full power in your vehicle

Intelligent energy management on the move

You are facing new challenges? Make sure you are always full of energy – just like your vehicle.

The WAECO mobile electronics range ensures that you do not run out of energy when starting, or during the journey. For example with professional equipment for the care, maintenance and charge-up of your vehicle battery. And with a choice of inverters that provide 230-volt power like from the domestic mains socket.

In a practical and attractive design that is well worth

viewing. Put your trust in intelligent energy management by WAECO – particularly in the damp, icy cold months. The comprehensive WAECO programme is the result of decades of experience and development, as you can tell by many details.

WAECO technology works - simply, safely, always.

Do you have any questions? We'll be happy to help. Detailed information on all products can be found at **www.dometic-waeco.com**. You can also contact our technical service team.

Pages 74 - 77

Automatic battery chargers

WAECO PerfectCharge



PerfectCharge IU 6



PerfectCharge IU8



PerfectCharge IU 12



PerfectCharge W 2000

Battery care

WAECO PerfectBattery



PerfectBattery BC 400



PerfectBattery BC 100



PerfectBattery BR12

Mobile energy supply

WAECO PowerPack



PowerPack MPS 500

Pages 80 - 81

Pages 78 - 79

Smart inverter/smart sine wave inverter

WAECO PocketPower



PocketPower SI 102



PocketPower TSI 102

Inverters

WAECO PerfectPower



PerfectPower PP 152 - PP 602

Sine wave inverters

WAECO SinePower



SinePower MSP162 + MSP352

Pages 82 - 83

Pages 84 - 87

WAECO PerfectCharge



The new class of automatic chargers

Lightweight, compact, functional

WAECO PerfectCharge battery chargers offer a decisive advantage over conventional chargers: the IU charging characteristics. The battery is initially charged at a constant current and subsequently at a constant voltage. On the IU 8 and IU 12 models, this process is followed by a retention charge, which qualifies them as IUOU chargers.

An ideal solution not only for commonly used wet lead batteries, but also for gel and AGM batteries. Advanced design, highly functional down to the last detail: neat cable management instead of tangled cables, and a "garage" for battery clamps.

WAECO PerfectCharge IU 6, IU 8, IU 12

IU or IUOU automatic chargers







Features & functions

- > Realistic charging current specifications
- High efficiency (up to 85%) with advanced switch-mode technology
- > Float charging after charge stop (IU6: automatic charge stop)
- > IU charging characteristics, 3-step (IU6) or 4-step (IU8, IU12)
 - 1. Battery check
 - 2. I-phase
 - 3. U-phase
 - 4. Float charging (IU8 and IU12)
- Safety circuits (protection against overload, overheat, short circuit, reverse poling)
- Automatic battery check (full or deep-discharged batteries won't be charged)
- Advanced, functional WAECO design with cable management
- › High-grade finish in aluminium/plastic
- > Especially handy and lightweight

Suitable for wet, gel and AGM batteries

Advanced, lightweight and efficient technology

Ergonomically shaped carrying handle

Neat cable management, no tangled cables

	IU 6	IU8	IU 12
Input voltage range	207 to 253 volts AC		
Max. input current	1 A	1.5 A	2 A
Energy efficiency	up to 80%	up to 85%	up to 85%
No-load power consumption	6 watts	10 watts	10 watts
Nominal battery voltage	12 volts DC		
Nominal charging current	6 A	8 A	12 A
Charging characteristics	IU automatic, 3-step	IUOU automatic, 4-step	IUOU automatic, 4-step
Ambient temperature	0°C to +40°C		
Dimensions (W x H x D)	155 x 148 x 198 mm	155 x 148 x 228 mm	155 x 148 x 228 mm
Weight	1.53 kg	1.92 kg	1.92 kg
Scope of delivery	Battery chargers, operating instructions		

Product	Ref. No.
PerfectCharge IU 6, 6 A	MBC-IU6
PerfectCharge IU 8, 8 A	MBC-IU8
PerfectCharge IU 12, 12 A	MBC-IU12
PerfectCharge IU 12, 12 A	MBC-IU12

Automatic chargers with many intelligent features







WAECO PerfectCharge

Compact and clever

- > Battery charging function and starting aid in one unit
- > High-grade technology in advanced, functional WAECO design
- > Ideal for small workshops, forwarders, fleet operators and private users



A car mobility service in your own garage: the PerfectCharge W 2000 automatic battery charger ensures that your vehicle battery is always fully charged – at wet and frosty times, too.

It provides gentle and reliable charging for all 12-volt wet lead batteries with capacities ranging up to 200 Ah. The automatic charge stop prevents battery overcharging and makes surveillance of the charging process unnecessary.

Moreover, you can use the PerfectCharge W 2000 as a battery jump starter: its 70-amp peak starting current gets any flat battery (12 or 24 volts) going again. The unit is extremely compact. Its well-thought-out, functional design makes handling easy and clean.







Starting aid function and clever details

More than just a high-performance battery charger: the WAECO PerfectCharge W2000 provides a convenient jump-start function: flat batteries are partly charged and then backed up in the charging process. As a result, the vehicle is remobilised more quickly, and the battery can be fully recharged by the electric generator. **The benefits are obvious:** short downtimes, full flexibility. Clever details such as the battery clamp "garage" add to perfect functionality.

WAECO PerfectCharge W 2000

Automatic battery chargers



Features & functions

- Starting aid function
- › Automatic charge stop
- > LED display can be switched between charging current and charging voltage
- > Advanced, functional WAECO design
- > Charging state indicated by LED
- > Efficient cable management, parking positions for battery clamps
- > High-grade design in aluminium/plastic, sturdy carrying handles
- > Can be operated in horizontal or vertical position
- > Safety circuits (protection against overload, overheat, short circuit, reverse poling)

Automatic battery charger and jump starter all in one

3.16

Advanced, ergonomic WAECO design

Digital display

Charging state indication

	1
2)	
	,
	!
red <mark>dot</mark> design award winner 2009	

Input voltage	230 volts AC		
Nominal battery voltage	12 volts DC / 24 volts DC		
Starting aid	Yes		
Max. starting current	70/35 A		
Charging characteristics	Wa curve		
Max. battery capacity	approx. 200/100 Ah		
LED display	Switch-over between charging current/charging voltage		
Dimensions (W x H x D)	295 x 175 x 423 mm		
Weight	10.8 kg		
Scope of delivery	PerfectCharge W 2000, operating instructions		
Product	Ref. No.		
PerfectCharge W 2000	MBC-W20		

WAECO PerfectBattery



PerfectBattery BC 400 is ideal for efficient recharging of smaller 12-volt lead batteries. The IUOU charging curve guarantees optimal charging. Small and compact, the BC 400 is "just right" for permanent installation. It comes with four fixing attachments for fast and easy fitting.

PerfectBattery BC 100 is a multi-functional unit: it charges 12-volt batteries and keeps them in trim. When the starter battery has to be removed, the battery conditioner temporarily takes over the power supply.

The dream of an "eternal battery" is reality now, thanks to WAECO PerfectBattery BR 12. The battery refresher is suitable for all types of 12-volt batteries. It reduces sulphate build-up, which is so often the cause for premature battery failure. The unit can be permanently connected to the battery and gives it a refreshing training during the drive. A useful accessory, especially for seasonal vehicles.

Battery chargers and conditioners

Training for the battery

WAECO PerfectBattery BC 400

Battery charger and conditioner for 12-volt batteries





Features & functions

- > IUOU charging curve
- > PVC cabinet
- > 3 different connection cables
- ightarrow Fast and efficient full charging of starter and leisure batteries up to 50 Ah
- > Also suitable for recharging of batteries with larger capacity
- > With 4 fixing attachments for permanent installation

Battery connections	1
Input voltage	230 volts AC
Input voltage range	180 - 253 volts AC/50 - 60 Hz
End-of-charging voltage	14.4 volts
Float charging voltage	13.7 volts
Charging indicator	LED
Maximum charging current	2 A/4 A (switch-over)
Operating temperature	-20°C - +50°C
Dimensions (W x H x D)	75 x 59 x 140 mm
Weight	0.5 kg
Quality features	Overload and short-circuit protection
Test mark	CE
Scope of delivery	Basic unit, 3 adapter cables with various connections (battery, clamps, cigarette lighter), operating instructions
Product	Ref. No.
PerfectBattery BC 400	MBCC-400

3.28

For battery capacities up to 50 Ah and beyond

Super-compact

charger with

IUOU charging curve

Ideal for permanent installation

WAECO PerfectBattery BC 100

Battery conditioner, 12 volts. Three functions in one unit: conditioning, charging, back-up



Features & functions

- > For service and maintenance of all 12-volts lead batteries
- > Simple connection to the cigarette lighter socket, or with battery clamps included in the delivery kit
- > For cars, motorhomes and boats
- > Conditions batteries with a capacity from 10 Ah to 150 Ah
- > Charges batteries with a capacity from 10 to 30 Ah

Battery connections	1		
Input voltage	230 volts AC		
Input voltage range	180 - 253 volts AC/50 - 60 Hz		
End-of charging voltage	13.8 volts		
Float charging voltage	13.0 volts		
Charging indicator	3 LEDs		
Maximum charging current	1.0 A		
Operating temperature	0°C - +50°C		
Dimensions (W x H x D)	70 x 100 x 60 mm		
Weight	0.45 kg		
Quality features	Overload and short circuit protection		
Test mark	CE		
Scope of delivery	Basic unit, adapter cable with battery clamps, operating instructions		
Product	Ref. No.		

MBCC-100

Can also be used as battery charger and back-up power supply

Protected against short-circuit and reverse polarity

Bridges long periods of standstill



Battery refresher 12 volts – extends the service life of batteries



Features & functions

- > Simply connected to the battery's minus and plus poles
- > Extends the battery's service life by reducing sulphate build-up
- › Reactivates apparently useless batteries by eliminating sulphate crystal build-ups
- > Prevents cold start problems

PerfectBattery BC 100, 12 volts

- > Maintains the full charging capacity for several years
- > Reduces hazardous waste and saves the environment
- ightarrow Suitable for batteries up to 300 Ah
- > Ideal for cars, motorhomes, boats

Battery voltage	12 volts DC
Cut-in voltage	> 12.6 volts +/- 0.2 volts
Stand-by current	< 0.2 mA
Dimensions (W x H x D)	100 x 67 x 25 mm
Weight	0.12 kg
Test mark	e-approved to Automotive EMC Directive
Scope of delivery	Basic unit, twin-sided adhesive tape, fastening screws, operating instructions

Product Ref. No.

PerfectBattery BR 12, 12 volts MBR-100-12





3.28

A long life for lead acid batteries (wet, gel and AGM)

WAECO PowerPack



Great design, great functionality

What do you do when you have a flat battery and there is nobody around to help? No problem, the practical PowerPack MPS 500 get your vehicle up and running in no time at all.

At a short-time starting current of 400 amps, the **PowerPack MPS 500** has enough power to jump-start even large-capacity Diesel engines. The integrated 12-volt

socket can be used to operate or recharge portable coolers or other DC appliances. There's a second output for CD players and radios, plus a USB port for recharging of mobile phones, MP3-player etc. An integrated work lamp adds the finishing touch to this advanced multifunctional unit.





WAECO PowerPack MPS 500

Multi-functional battery jump starter - high-quality all-round tool for workshop, garage and on-the-move use



Features & functions

- > Starting aid function (400 A short-time)
- > Practical stowage compartment for accessories such as mains adapter, jump starter cable, etc.
- > Energy supply with 4.5 volts, 6 volts, 9 volts, 12 volts output
- › Parking position for battery clamps in the carrying handle
- > USB port for charging mobile phones, PDAs, etc.
- › High-quality design in aluminium/plastic
- > Can also be used on damp ground, e.g. on lawns (base section water-proof up to 7 cm height)

Powerful jump starter with 18 Ah battery

3.20

Outputs for 12 volts as well as 4.5 volts, 6 volts, 9 volts

USB port

Integrated work lamp

Storage compartment for accessories

Compact, functional and handy

Max. starting current	400 A short-time
Output voltages	4.5 volts, 6 volts, 9 volts, 12 volts 5 volts (USB)
Max. continuous current	10 A bei 12 volts 1 A bei 4,5 volts, 6 volts, 9 volts 0.5 A (USB)
Lead gel battery	12 volts/18 Ah, maintenance-free
Dimensions (W x H x D)	252 x 295 x 243 mm
Weight	10.5 kg
Scope of delivery	Basic unit, 230-volt mains adapter, DC cable, jump starter cable operating instructions

Product	Ref. No.
PowerPack MPS 500	PS-500-12







WAECO PocketPower





Inverters in pocket-size format

Mobile power for notebooks and more

Sales representatives, craftsmen, technical service crews – more and more business travellers depend on their laptops. Mobile computers work on limited battery power. So they are likely to let you down when you need them most. PocketPower smart inverters put you on the safe side. Connected in the line between the laptop and the cigarette lighter, the compact units take power from the 12-volt car battery to ensure hassle-free operation of your mobile computer by keeping its battery fully charged

all the time. The inexpensive **PocketPower SI 102** generates a sine-wave-like 230-volt alternating voltage, which is perfectly adequate for many applications. The **PocketPower TSI 102** is the best choice to ensure the safe and smooth operation of highly sensitive electrical appliances: its pure sine wave voltage, **earthed safety socket** and other comfort features place this product in a class of its own.

WAECO PocketPower TSI 102

Home-like power supply

It's unique in the market: WAECO PocketPower TSI 102 is the first smart inverter that delivers a pure sine wave voltage and features an earthed safety socket. Treating yourself to this kind of "everyday luxury" means providing connected appliances with the best possible choice – and yourself, too ...



WAECO PocketPower SI 102

Smart inverter 100 watts for mobile use Turns 12 volts battery voltage into 230 volts AC



Features & functions

- > Lightweight, small, handy
- For operation of laptops and other lowpower appliances
- > Low-voltage and over-voltage cut-off
- > Overload and short-circuit protection
- > With USB charging port
- > Mounting bracket
- > Euro socket

Nominal input voltage	12 volts DC (11 - 15 volts)	
Output voltage/curve	230 volts AC/modified sine wave	л _С
Output voltage USB	5 volts, 0.5 A	
Output frequency	50 Hz	
No-load current input	< 0.4 A	
Continuous power	100 watts	
Peak power	200 watts	
Low-voltage cut-off	10.8 Volt	
Cooling	Built-in fan	
Energy efficiency	up to 90%	
Dimensions (W x H x D)	67 x 43 x 125 mm	
Weight	282 g	
Test marks	Certified to ECE-R10, CE	
Scope of delivery	Basic unit, mounting bracket, operating instructions	
Product	Ref. No.	
PocketPower SI 102, 100 watts, 12 volts	2222600001	



Modified sine wave

Ideal for mobile operation of laptops

Lightweight and compact

Smart features - small price!

USB charging port

LED status indication

PocketPower to suit every pocket

3.29

WAECO PocketPower TSI 102

Smart sine wave inverter 120 watts for mobile use Turns 12 volts battery voltage into 230 volts AC



Features & functions

Scope of delivery

- > Lightweight, small, handy
- For operation of laptops and other lowpower appliances
- › Low-voltage and over-voltage cut-off
- > Overload and short-circuit protection
- > With USB charging port
- › Mounting bracket
- > Euro socket

Nominal input voltage	12 volts DC (11 - 15 volts)
Output voltage/curve	230 volts AC/pure sine wave $ \sim $
Output voltage USB	5 volts, 0.5 A
Output frequency	50 Hz
No-load current input	< 0.8 A
Continuous powe	120 watts
Peak power	200 watts
Low-voltage cut-off	10.8 volts
Cooling	Built-in fan
Energy efficiency	up to 90%
Dimensions (W x H x D)	92 x 64 x 180 mm
Weight	650 g
Test mark	Zertifiziert nach ECE-R10. CE

Product Ref. No.

PocketPower TSI 102, 120 watts, 12 volts 2222600002



Pure sine wave voltage

Ideal for mobile operation of laptop computers

Pure sine wave voltage

Earthed safety socket

Cigarette lighter connection

USB charging port and LED status indication

PocketPower to suit every pocket

Modified sine wave voltage

The voltage produces a stepped curve simulating a sine wave. The result: an output voltage of stable amplitude and frequency

Pure sine wave voltage

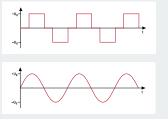
The voltage is accurately controlled by a microprocessor.

The result: a clean sine wave voltage, like that from a home power socket



Basic unit, mounting bracket, operating instructions







Inverters with modified sine wave voltage

230 volts for many commonly used appliances

Contemporary outfit, top technology, additional comfort features – the popular WAECO PerfectPower inverter series leaves nothing to be desired. The units up to 550 watts are particularly light and compact. They turn 12-volt battery voltage into a sine-wave-like 230-volt alternating voltage, which is fully adequate for a multitude of applications.

The inverter generation demonstrates great potential. Take installation for instance: adjustable clip-on mounts allow for perfect adaptation to individual needs. For those who are looking for extra comfort and prefer activating their inverter from the dashboard there is an additional outlet for an external switch.

WAECO PerfectPower PP 152 / PP 402 / PP 602

Inverters turn 12 volts battery voltage into 230 volts AC







	PP 152	PP 402	PP 602	
Input voltage	12 volts DC (11 - 15 vo	12 volts DC (11 - 15 volts)		
Output voltage/curve	230 volts AC/modified	230 volts AC/modified sine wave		
Output frequency	50 Hz	50 Hz		
No-load current input	0.25 A	0.25 A	0.25 A	
Continuous power	150 watts	350 watts	550 watts	
Peak power	350 watts	700 watts	1100 watts	
Cooling	Built-in fan			
Efficiency	Up to 90 %	Up to 90 %	Up to 90 %	
Dimensions (W x H x D)	129 x 71 x 177 mm	129 x 71 x 192 mm	129 x 71 x 237 mm	
Weight	approx. 0.84 kg	approx. 0.99 kg	approx. 1.4 kg	
Quality features	Overload and short circuit protection, over-voltage and low-voltage cut-off, reverse pole protection by fuse, overheat cut-off, units can be switched on or off by external switch, individually adjustable clip-on mounts, PP152 with cigarette lighter plug			
Test marks	Certified to ECE-R10, CE			
Scope of delivery	Basic unit, clip-on mounts, plug for external ON/OFF switch, operating instructions			



Modified sine wave

Also suitable for appliances with PFC control

High peak output

Reverse pole protection by exchangeable fuse

Individually adjustable clip-on mounts

Can be switched on or off by external switch

PP 152 with cigarette lighter plug

Earthed safety socket

ı	Product		Ref. No.	Ref. No. UK
	PerfectPower PP 152	150 watts, 12 volts	PP152	PP152/UK
	PerfectPower PP 402	350 watts, 12 volts	PP402	PP402/UK
	PerfectPower PP 602	550 watts, 12 volts	PP602	PP602/UK



Back: ON/OFF switch and outlet for an external ON/OFF switch




Front: earthed safety socket and LEDs for function check



Mounting aid: individually adjustable clip-on mounts

WAECO SinePower



Sine wave inverters

Pure sine wave voltage for sensitive appliances



The high-quality SinePower sine wave inverters feature the distinctive design of WAECO electronics, too. They turn 12 volts battery power into pure 230 volts AC, just like the power from your domestic source. This makes them ideal for electrical appliances that are sensitive to fluctuations in the on-board power supply.

Both model versions provide plenty of comfort details: adjustable mounts, an output for connection of a remote control and an external ON/OFF switch, soft-start function.



A "garage" for 12-volt plugs (MSP 162 model)



Back with output for remote contro



Display with main switch and LEDs



Individually adjustable clip-on mounts





MSP 162



WAECO SinePower MSP 162 / MSP 352

Sine wave inverters 150 / 350 watts turn 12 volts battery voltage into pure 230 volts AC



Input voltage	olts)	
Output voltage/curve	230 volts AC/pure sine	e wave 🔨
Output frequency	50 Hz	
No-load current input	12 volts: 1.2 A	
Continuous power	150 watts	350 watts
Peak power	300 watts	700 watts
Energy efficiency	Up to 90 %	
Dimensions (W x H x D)	157 x 64 x 243 mm	
Weight	approx. 2 kg	approx. 2.2 kg
Quality features	Overload and short circ over-voltage and low- reverse pole protection can be switched on or output for remote cont MSP162 with 12-volt of	voltage cut-off, n by fuse, off by external switch, trol,
Test marks	Certified to ECE-R10, CE	
Scope of delivery	Basic unit, clip-on mounts, plug for external ON/OFF switch, operating instructions	

MSP 352

Microprocessorcontrolled electronics for pure sine wave voltage

3.30

Overload and short circuit protection

Can be switched on or off by external switch

Individually adjustable clip-on mounts

Output for remote control



Product		Ref. No.	Ref. No. UK
SinePower MSP 162	150 watts, 12 volts	MSP160-012	9102600012
SinePower MSP 352	350 watts, 12 volts	MSP350-012	9102600018
Optional extra			
Remote control		MCR-9	







WAECO PerfectCoffee / PerfectKitchen




A fresh brew on board

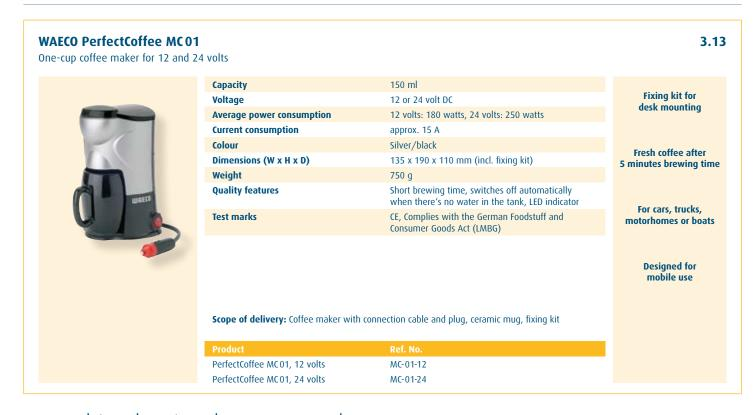
It's coffee time - time for WAECO PerfectCoffee

There's nothing better than a freshly brewed cup of coffee. Especially if you've spent hours behind the wheel of your car. So head for the next parking area and get your PerfectCoffee one-cup coffee maker going. Place a spoon of ground coffee into the filter, pour in a cup of water – the same as at home. Then plug into the cigarette lighter socket and switch the unit on. Five minutes slim and your coffee is ready, served in a beautiful ceramic mug. The elegant coffee maker delivers exactly one cup (125 ml), which makes it ideal for trips on your own.










Something hot is what you need

vehicles, provides you with a pot of tea, a cup of coffee or a mug of soup in no time at all. The robust gadget is available in two versions for 12-volt and 24-volt operation.

This handy kettle, especially designed for operation in The automatic cut-off function stops it from overheating when empty and ensures safe and comfortable handling. An indispensable helper on board!









	Product	Description	Ref. No.	PG	Page
	Vehicle accessories				
WAECO MagicSpeed	Signal converter				
111	WAECO MagicSpeed CBI	CAN bus interface	9101400020	3.06	Page 15
WAECO MagicWatch	Parking aids				
WHELE WAGIEWALLI	MagicWatch MWE 910	Parking aid, 8 built-in sensors	MWE-910-8PPS	3.07	 Page 19
	MagicWatch MWE 900	Parking aid, 4 built-in sensors	MWE-900-4PPS	3.07	Page 19
	MagicWatch MWE 810	Parking aid, 4 built-in sensors	9101500001	3.07	Page 20
	MagicWatch MWE 850	Parking aid, 4 built-in sensors	MWE-850-4DSM	3.07	Page 20
	MagicWatch MWE880	Parking aid for front bumper	2221500003	3.07	Page 21
WAECO MagicSpeed	Cruise controls				
	MagicSpeed MS 900	Cruise control	vehicle-specific	3.06	Page 23
	MagicSpeed MS 880	Cruise control	9101400024	3.06	Page 24
	MagicSpeed MS 400	Cruise control	MS-400	3.06	Page 25
	MagicSpeed MS 700	Cruise control	MS-700	3.06	Page 25
	MagicSpeed MS 50	Cruise control	MS-50	3.06	Page 27
	MagicSpeed HUD	Head-up display	MHUD-100	3.06	Page 29
WAECO MagicTouch	Radio remote control / inc	dicator control / daytime light control			
	MagicTouch MT 200	Radio remote control	vehicle-specific	3.05	Page 31
9	MagicTouch MT400	Radio remote control	9101300007	3.05	Page 31
	MagicTouch MT 2000	One-touch indicator	MT-2000	3.05	Page 32
	MagicTouch TFL 100	Daytime light control	2221300001	3.05	Page 33
WAECO MagicSafe	Car alarms				
W 📦	MagicSafe MS 670	CAN bus car alarm	MS-670	3.08	 Page 34
4 80 vc	MagicSafe MS 660	Comfort car alarm	9101600001	3.08	Page 35
WAECO MagicComfort	Seating comfort				
	MagicComfort MSH 501	Retrofit insert seat heater	9101700005	3.23	Page 36
	MagicComfort MSH 50	Retrofit insert seat heater	MSH-50	3.23	Page 36
3	MagicComfort MH 40S	Heated seat cover, 12 volts	9101700007	3.23	Page 37
	MagicComfort MH 40GS	Heated seat cover, 12 volts	9101700008	3.23	Page 37
	MagicComfort MCS 10	Air-conditioned seat cover, 12 volts	MCS-10/N	3.23	Page 38
WAECO PowerVac	Vacuum cleaner				
	PowerVac PV 100	Wet-and-dry vacuum cleaner	PV-100	3.31	Page 39
	Mobile refrigeration				
WAECO BordBar	Thermoelectric car coolers				
	BordBar AS-25	Thermoelectric car cooler	AS-025AC	4.08	Page 47
	BordBar TB-08	Thermoelectric car cooler	TB-08G-12	4.08	Page 49
	BordBar TB-15	Thermoelectric car cooler	TB-15G-12	4.08	Page 49
	BordBar TF-08	Thermoelectric car cooler	9105300001	4.08	Page 51
	BordBar TF-14	Thermoelectric car cooler	TF-14AU-12	4.08	Page 51
	BordBar TE-21-ISO	Thermoelectric car cooler for ISOFIX fastening	TE-21-ISO	4.08	Page 52
WAECO MyFridge	Bottle cooler				
	MyFridge MF-1F	Thermoelectric bottle cooler	MF-1F-12/24	4.15	Page 53
IIIOECO Tropicas!					
WAECO TropiCool	Thermoelectric coolers	Theres colorate is seed	TC 07UC 42 /222	4.04	0 55
	TropiCool TC-07	Thermoelectric cooler	TC-07UG-12/230	4.01	Page 55
N. C.	TropiCool TC-14FL TropiCool TC-21FL	Thermoelectric cooler Thermoelectric cooler	TC-14FL-AC TC-21FL-AC	4.01	Page 55
	TropiCool TC-35FL	Thermoelectric cooler	TC-35FL-AC	4.01	Page 57 Page 57
	CoolFun CD-22	Thermoelectric cooler	CD-22-AC	4.01	Page 59
	CoolFun CD-32	Thermoelectric cooler	CD-32-AC	4.02	Page 59

WRECO CoolFreeze

Product	Description	Ref. No.	PG	Page
Mobile refrigeration				
Compressor coolers				
CoolFreeze CDF-11	Compressor cooler	9105100007	4.29	Page 63
CoolFreeze CDF-18	Compressor cooler	9105100002	4.29	Page 64
CoolFreeze CDF-25	Compressor cooler	9105100003	4.29	Page 65
CoolFreeze CF-35	Compressor cooler	CF-035AC	4.10	Page 66
CoolFreeze CF-40	Compressor cooler	CF-040AC	4.10	Page 67
CoolFreeze CF-50	Compressor cooler	CF-050AC	4.10	Page 67
CoolFreeze CF-80	Compressor cooler	CF-080AC	4.10	Page 68
CoolFreeze CF-110	Compressor cooler	CF-110AC	4.10	Page 68

WAECO PerfectCharge



Modile electronics				
Automatic battery charger	s			
PerfectCharge IU 6	IU automatic charger, 6 A	MBC-IU6	3.16	Page 75
PerfectCharge IU8	IU0U automatic charger, 8 A	MBC-IU8	3.16	Page 75
PerfectCharge IU 12	IU0U automatic charger, 12 A	MBC-IU12	3.16	Page 75
PerfectCharge W 2000	W-curve automatic charger plus jump starter	MBC-W20	3.16	Page 77
Rattery care				

WAECO PerfectBattery



,				
PerfectBattery BC 400	Battery charger and conditioner, 12 V	MBCC-400	3.28	Page 78
PerfectBattery BC 100	Batteriey conditioner, 12 V	MBCC-100	3.28	Page 79

MBR-100-12

2222600001

2222600002

3.28

3.29

3.29

WAECO PowerPack



 Mobile energy supply

 PowerPack MPS 500
 Multi-functional battery jump starter
 PS-500-12
 3.20
 Page 81

WAECO PocketPower



Smart inverters
PocketPower \$I 102

PocketPower TSI 102

PerfectBattery BR 12

Batteriey refresher, 12 V

Smart inverters

Smart sine wave inverter

MOFIN	Perfect Pourer	



Inverters	Inverters					
PerfectPower PP 152	Inverter 150 watts, 12 volts	PP152	3.18	Page 85		
PerfectPower PP 402	Inverter 350 watts, 12 volts	PP402	3.18	Page 85		
PerfectPower PP 602	Inverter 550 watts, 12 volts	PP602	3.18	Page 85		

WAECO SinePower



Sine wave inverters				
SinePower MSP 162	Sine wave inverter 150 watts, 12 volts	MSP160-012	3.30	Page 87
SinePower MSP 352	Sine wave inverter 350 watts 12 volts	MSP350-012	3 30	Page 87

WAECO PerfectCoffee



Coffee makers				
PerfectCoffee MC 01	1-cup coffee maker, 12 volts	MC-01-12	3.13	Page 91
PerfectCoffee MC 01	1-cup coffee maker, 24 volts	MC-01-24	3.13	Page 91

WAECO PerfectKitchen



Car-Kettles				
PerfectKitchen MCK 750	Car-Kettle, 12 volts	MCK-750-12/N	3.14	Page 91
PerfectKitchen MCK 750	Car-Kettle, 24 volts	MCK-750-24/N	3.14	Page 91

Page 79

Page 83

Page 83





WAECO MagicSpeed MS 900

3.06

Cruise control for vehicles with comfort CAN bus and electronic accelerator (also see p. 22)

Maker	Model	Notes	Ref. no. OR controls only	Ref. No. WAECO controls only	Ref. No. OR or WAECO control
Citröen					
	Jumper	Only for vehicles with ESP	-	MS-901	-
	Ducato 250	Only for vehicles with ESP	_	MS-901	-
	Interstar	2005 -	-	MS-902	=
	Primastar	2005 -	-	MS-902	=
0pel					
	Movano	2005 -	-	MS-902	=
	Vivaro	2005 -	-	MS-902	-
Peugeot					
	Boxer	2006 -	-	MS-901	-
Renault					
	Master	2005 -	-	MS-902	-
	Trafic	2005 -	-	MS-902	-
	Kangoo	2003 - 2008	-	MS-902	-



Available cable sets for WAECO MagicSpeed MS 880

3.06

Make	Model	Cable set	Notes
Alfa Romeo			
	147	9101400029	
	156	9101400029	Only for 6-pole, 1-row plug
	159	9101400032	
	156 Crosswagon	9101400029	
	GT	9101400029	
	Mito	9101400032	
	Brera	9101400032	
	Spider, 2007 –	9101400032	
Audi			
	A2	9101400030	Not for diesel models
	A2 1.2 TDI, 1.4 TDI	9101400047	Only for diesel model 1.2 + 1.4 l
	A3, - 2005	9101400030	Not for diesel models
	A3 TDI, - 2005	9101400047	
	A4, 2001 - 2007	9101400030	Only for petrol models and 2.0 l TDI
	A4 1.9l + 2.5l TDI, 2001 - 2007	9101400047	Only for diesel model

WAECO MagicSpeed

Available cable sets for WAECO MagicSpeed MS 880

Naker	Model	Cable set	Notes
\udi	A6, - 2006	9101400030	Not for diesel models
	A6 1.9 l + 2.5 l, - 2006	7101400030	Not for dieser models
	Q7	9101400030	Only for petrol models and 3.0 l TDI
adillac			
	BLS	9101400032	
evrolet	Continue 2 0 VCDL 2007	0101400052	
	Captiva 2.0 VCDI, 2006 – Captiva 2.4 4WD, 2006 –	9101400053 9101400053	
	HHR	9101400033	
	Lacetti TDCI, 2007 –	9101400054	
	Nubira TDCI, 2007 –	9101400054	
	Aveo, 2008 -	9101400054	
nrysler			
tröen	Sebring	9101400050	
iroen	C5, - 2005	9101400031	Only for 4-pole plug
	C5, 2005 - 2007	9101400040	omy ion i polic plag
	C5, 2008 -	9101400040	
	C4, - 2008	9101400031	Only for 4-pole plug
	C4 Picasso, – 2008	9101400040	
	C4, 2009 -	9101400057	
	C4 Picasso, 2009 –	9101400057	
	C3, - 2006	9101400031	Only for 4-pole plug
	C3, 2006 -	9101400040 9101400031	Only for 5-pole plug
	C2, - 2006 C2, 2006 -	9101400031	
	C1	9101400040	Not for automatic transmission – only for diesel models
	Berlingo, 2006 – 2008	9101400040	Only for 5-pole plug
	Berlingo, 2008 – 2009	9101400040	
	Berlingo, 2009 –	9101400057	
	Jumper, 2004 – 2006	9101400030	
	Picasso, 2006 –	9101400040	Only for 5-pole plug
	Jumper, 2006 –	9101400029	MS-SV required
	Jumpy, 2007 – 2008	9101400040	
	Jumpy, 2009 –	9101400057	
		9101400057 9101400050	
acia	Jumpy, 2009 – C-Crosser	9101400057	
acia	Jumpy, 2009 – C-Crosser	9101400057 9101400050	
acia odge	Jumpy, 2009 – C-Crosser Nemo Logan	9101400057 9101400050 9101400029 9101400034	
	Jumpy, 2009 – C-Crosser Nemo Logan Sandero	9101400057 9101400050 9101400029 9101400034 9101400034 9101400050	
	Jumpy, 2009 – C-Crosser Nemo Logan Sandero Avenger Caliber	9101400057 9101400050 9101400029 9101400034 9101400034 9101400050 9101400050	
odge	Jumpy, 2009 – C-Crosser Nemo Logan Sandero	9101400057 9101400050 9101400029 9101400034 9101400034 9101400050	
odge	Jumpy, 2009 – C-Crosser Nemo Logan Sandero Avenger Caliber Journey	9101400057 9101400050 9101400029 9101400034 9101400034 9101400050 9101400050	Execution 1.2 LBV
odge	Jumpy, 2009 – C-Crosser Nemo Logan Sandero Avenger Caliber Journey Fiesta, 2002 – 2008	9101400057 9101400050 9101400029 9101400034 9101400050 9101400050 9101400050	Except for 1.3 8V
odge	Jumpy, 2009 – C-Crosser Nemo Logan Sandero Avenger Caliber Journey Fiesta, 2002 – 2008 Fiesta, 2009 –	9101400057 9101400050 9101400029 9101400034 9101400034 9101400050 9101400050 9101400050 9101400039 9101400048	Except for 1.3 8V
odge	Jumpy, 2009 – C-Crosser Nemo Logan Sandero Avenger Caliber Journey Fiesta, 2002 – 2008 Fiesta, 2009 – Fusion	9101400057 9101400050 9101400029 9101400034 9101400034 9101400050 9101400050 9101400050 9101400039 9101400048 9101400039	Except for 1.3 8V
odge	Jumpy, 2009 – C-Crosser Nemo Logan Sandero Avenger Caliber Journey Fiesta, 2002 – 2008 Fiesta, 2009 –	9101400057 9101400050 9101400029 9101400034 9101400034 9101400050 9101400050 9101400050 9101400039 9101400048	Except for 1.3 8V
odge	Jumpy, 2009 – C-Crosser Nemo Logan Sandero Avenger Caliber Journey Fiesta, 2002 – 2008 Fiesta, 2009 – Fusion C-Max	9101400057 9101400050 9101400029 9101400034 9101400034 9101400050 9101400050 9101400059 9101400039 9101400039 9101400039 9101400048	Not for vehicles with 10-pole plug
odge	Jumpy, 2009 – C-Crosser Nemo Logan Sandero Avenger Caliber Journey Fiesta, 2002 – 2008 Fiesta, 2009 – Fusion C-Max Focus, 2004-2007 Focus, 2008 –	9101400057 9101400050 9101400029 9101400034 9101400050 9101400050 9101400050 9101400050 9101400039 9101400048 9101400048 9101400048 9101400048	
odge	Jumpy, 2009 – C-Crosser Nemo Logan Sandero Avenger Caliber Journey Fiesta, 2002 – 2008 Fiesta, 2009 – Fusion C-Max Focus, 2004-2007 Focus, 2008 – Galaxy TDI, – 2006	9101400057 9101400050 9101400029 9101400034 9101400034 9101400050 9101400050 9101400050 9101400039 9101400048 9101400048 9101400048 9101400048	Not for vehicles with 10-pole plug Speed signal only via CAN bus adapter*
odge	Jumpy, 2009 – C-Crosser Nemo Logan Sandero Avenger Caliber Journey Fiesta, 2002 – 2008 Fiesta, 2009 – Fusion C-Max Focus, 2004-2007 Focus, 2008 – Galaxy TDI, – 2006 Galaxy, 2006 –	9101400057 9101400050 9101400029 9101400034 9101400050 9101400050 9101400050 9101400059 9101400039 9101400039 9101400048 9101400048 9101400048 9101400048	Not for vehicles with 10-pole plug Speed signal only via CAN bus adapter* Speed signal only via CAN bus adapter*
odge	Jumpy, 2009 – C-Crosser Nemo Logan Sandero Avenger Caliber Journey Fiesta, 2002 – 2008 Fiesta, 2009 – Fusion C-Max Focus, 2004-2007 Focus, 2008 – Galaxy TDI, – 2006 Galaxy, 2006 – Mondeo, 2007 –	9101400057 9101400050 9101400029 9101400034 9101400050 9101400050 9101400050 9101400039 9101400048 9101400048 9101400048 9101400048 9101400048 9101400048	Not for vehicles with 10-pole plug Speed signal only via CAN bus adapter* Speed signal only via CAN bus adapter* Speed signal only via CAN bus adapter*
odge	Jumpy, 2009 – C-Crosser Nemo Logan Sandero Avenger Caliber Journey Fiesta, 2002 – 2008 Fiesta, 2009 – Fusion C-Max Focus, 2004-2007 Focus, 2008 – Galaxy TDI, – 2006 Galaxy, 2006 –	9101400057 9101400050 9101400029 9101400034 9101400050 9101400050 9101400050 9101400059 9101400039 9101400039 9101400048 9101400048 9101400048 9101400048	Not for vehicles with 10-pole plug Speed signal only via CAN bus adapter* Not for vehicles with 10-pole plug
odge	Jumpy, 2009 – C-Crosser Nemo Logan Sandero Avenger Caliber Journey Fiesta, 2002 – 2008 Fiesta, 2009 – Fusion C-Max Focus, 2004-2007 Focus, 2008 – Galaxy TDI, – 2006 Galaxy, 2006 – Mondeo, 2007 – S-Max, 2006 – Transit, 2006 –	9101400057 9101400050 9101400029 9101400034 9101400034 9101400050 9101400050 9101400050 9101400048 9101400048 9101400048 9101400048 9101400048 9101400048 9101400048 9101400048 9101400048 9101400048	Not for vehicles with 10-pole plug Speed signal only via CAN bus adapter* Not for vehicles with 10-pole plug Speed signal only via CAN bus adapter*
odge	Jumpy, 2009 – C-Crosser Nemo Logan Sandero Avenger Caliber Journey Fiesta, 2002 – 2008 Fiesta, 2009 – Fusion C-Max Focus, 2004-2007 Focus, 2008 – Galaxy TDI, – 2006 Galaxy, 2006 – Mondeo, 2007 – S-Max, 2006 –	9101400057 9101400050 9101400029 9101400034 9101400050 9101400050 9101400050 9101400039 9101400048 9101400048 9101400048 9101400048 9101400048 9101400048 9101400048 9101400048	Not for vehicles with 10-pole plug Speed signal only via CAN bus adapter* Not for vehicles with 10-pole plug Speed signal only via CAN bus adapter* Not for vehicles with 10-pole plug
odge	Jumpy, 2009 – C-Crosser Nemo Logan Sandero Avenger Caliber Journey Fiesta, 2002 – 2008 Fiesta, 2009 – Fusion C-Max Focus, 2004-2007 Focus, 2008 – Galaxy TDI, – 2006 Galaxy, 2006 – Mondeo, 2007 – S-Max, 2006 – Transit, 2006 – Transit Connect, 2007 –	9101400057 9101400050 9101400029 9101400034 9101400050 9101400050 9101400050 9101400059 9101400048 9101400048 9101400048 9101400048 9101400048 9101400048 9101400048 9101400048	Not for vehicles with 10-pole plug Speed signal only via CAN bus adapter* Not for vehicles with 10-pole plug Speed signal only via CAN bus adapter* Not for vehicles with 10-pole plug Speed signal only via CAN bus adapter* Not for vehicles with 10-pole plug Speed signal only via CAN bus adapter*
odge	Jumpy, 2009 – C-Crosser Nemo Logan Sandero Avenger Caliber Journey Fiesta, 2002 – 2008 Fiesta, 2009 – Fusion C-Max Focus, 2004-2007 Focus, 2008 – Galaxy TDI, – 2006 Galaxy, 2006 – Mondeo, 2007 – S-Max, 2006 – Transit, 2006 – Transit Connect, 2007 – Tourneo Connect, 2007 –	9101400057 9101400050 9101400029 9101400034 9101400034 9101400050 9101400050 9101400050 9101400048 9101400048 9101400048 9101400048 9101400048 9101400048 9101400048 9101400048 9101400048 9101400048	Not for vehicles with 10-pole plug Speed signal only via CAN bus adapter* Not for vehicles with 10-pole plug Speed signal only via CAN bus adapter* Not for vehicles with 10-pole plug
odge rd	Jumpy, 2009 – C-Crosser Nemo Logan Sandero Avenger Caliber Journey Fiesta, 2002 – 2008 Fiesta, 2009 – Fusion C-Max Focus, 2004-2007 Focus, 2008 – Galaxy TDI, – 2006 Galaxy, 2006 – Mondeo, 2007 – S-Max, 2006 – Transit, 2006 – Transit Connect, 2007 –	9101400057 9101400050 9101400029 9101400034 9101400050 9101400050 9101400050 9101400039 9101400048 9101400048 9101400048 9101400048 9101400048 9101400048 9101400048 9101400048	Not for vehicles with 10-pole plug Speed signal only via CAN bus adapter* Not for vehicles with 10-pole plug Speed signal only via CAN bus adapter* Not for vehicles with 10-pole plug Speed signal only via CAN bus adapter* Not for vehicles with 10-pole plug Speed signal only via CAN bus adapter*
odge ord	Jumpy, 2009 – C-Crosser Nemo Logan Sandero Avenger Caliber Journey Fiesta, 2002 – 2008 Fiesta, 2009 – Fusion C-Max Focus, 2004-2007 Focus, 2008 – Galaxy TDI, – 2006 Galaxy, 2006 – Mondeo, 2007 – S-Max, 2006 – Transit, 2006 – Transit Connect, 2007 – Tourneo Connect, 2007 –	9101400057 9101400050 9101400029 9101400034 9101400050 9101400050 9101400050 9101400039 9101400048 9101400048 9101400048 9101400048 9101400048 9101400048 9101400048 9101400048	Not for vehicles with 10-pole plug Speed signal only via CAN bus adapter* Not for vehicles with 10-pole plug Speed signal only via CAN bus adapter* Not for vehicles with 10-pole plug Speed signal only via CAN bus adapter* Not for vehicles with 10-pole plug Speed signal only via CAN bus adapter*
odge rd	Jumpy, 2009 – C-Crosser Nemo Logan Sandero Avenger Caliber Journey Fiesta, 2002 – 2008 Fiesta, 2009 – Fusion C-Max Focus, 2004-2007 Focus, 2008 – Galaxy TDI, – 2006 Galaxy, 2006 – Mondeo, 2007 – S-Max, 2006 – Transit, 2006 – Transit Connect, 2007 – Tourneo Connect, 2007 – Kuga Doblo Bravo, 2006 –	9101400057 9101400050 9101400029 9101400034 9101400050 9101400050 9101400050 9101400050 9101400039 9101400048 9101400048 9101400048 9101400048 9101400048 9101400048 9101400048 9101400048 9101400048 9101400048	Not for vehicles with 10-pole plug Speed signal only via CAN bus adapter* Not for vehicles with 10-pole plug Speed signal only via CAN bus adapter* Not for vehicles with 10-pole plug Speed signal only via CAN bus adapter* Not for vehicles with 10-pole plug Speed signal only via CAN bus adapter*
odge	Jumpy, 2009 – C-Crosser Nemo Logan Sandero Avenger Caliber Journey Fiesta, 2002 – 2008 Fiesta, 2009 – Fusion C-Max Focus, 2004-2007 Focus, 2008 – Galaxy TDI, – 2006 Galaxy, 2006 – Mondeo, 2007 – S-Max, 2006 – Transit, 2006 – Transit Connect, 2007 – Tourneo Connect, 2007 – Kuga Doblo Bravo, 2006 – Idea	9101400057 9101400050 9101400029 9101400034 9101400050 9101400050 9101400050 9101400050 9101400039 9101400048 9101400048 9101400048 9101400048 9101400048 9101400048 9101400048 9101400048 9101400048 9101400048	Not for vehicles with 10-pole plug Speed signal only via CAN bus adapter* Not for vehicles with 10-pole plug Speed signal only via CAN bus adapter* Not for vehicles with 10-pole plug Speed signal only via CAN bus adapter* Speed signal only via CAN bus adapter* Speed signal only via CAN bus adapter*
odge	Jumpy, 2009 – C-Crosser Nemo Logan Sandero Avenger Caliber Journey Fiesta, 2002 – 2008 Fiesta, 2009 – Fusion C-Max Focus, 2004-2007 Focus, 2008 – Galaxy TDI, – 2006 Galaxy, 2006 – Mondeo, 2007 – S-Max, 2006 – Transit, 2006 – Transit Connect, 2007 – Tourneo Connect, 2007 – Kuga Doblo Bravo, 2006 – Idea Stilo, 2001 –	9101400057 9101400050 9101400029 9101400034 9101400050 9101400050 9101400050 9101400050 9101400039 9101400048 9101400048 9101400048 9101400048 9101400048 9101400048 9101400048 9101400048 9101400048 9101400048	Not for vehicles with 10-pole plug Speed signal only via CAN bus adapter* Not for vehicles with 10-pole plug Speed signal only via CAN bus adapter* Not for vehicles with 10-pole plug Speed signal only via CAN bus adapter* Not for vehicles with 10-pole plug Speed signal only via CAN bus adapter*
odge	Jumpy, 2009 – C-Crosser Nemo Logan Sandero Avenger Caliber Journey Fiesta, 2002 – 2008 Fiesta, 2009 – Fusion C-Max Focus, 2004-2007 Focus, 2008 – Galaxy TDI, – 2006 Galaxy, 2006 – Mondeo, 2007 – S-Max, 2006 – Transit, 2006 – Transit Connect, 2007 – Kuga Doblo Bravo, 2006 – Idea Stilo, 2001 – Multipla	9101400057 9101400050 9101400029 9101400034 9101400050 9101400050 9101400050 9101400050 9101400039 9101400048 9101400048 9101400048 9101400048 9101400048 9101400048 9101400048 9101400048 9101400048 9101400049 9101400029 9101400029 9101400029	Not for vehicles with 10-pole plug Speed signal only via CAN bus adapter* Not for vehicles with 10-pole plug Speed signal only via CAN bus adapter* Not for vehicles with 10-pole plug Speed signal only via CAN bus adapter* Speed signal only via CAN bus adapter* Speed signal only via CAN bus adapter*
odge	Jumpy, 2009 – C-Crosser Nemo Logan Sandero Avenger Caliber Journey Fiesta, 2002 – 2008 Fiesta, 2009 – Fusion C-Max Focus, 2004-2007 Focus, 2008 – Galaxy TDI, – 2006 Galaxy, 2006 – Mondeo, 2007 – S-Max, 2006 – Transit, 2006 – Transit Connect, 2007 – Kuga Doblo Bravo, 2006 – Idea Stilo, 2001 – Multipla Ulysse, – 2005	9101400057 9101400050 9101400029 9101400034 9101400050 9101400050 9101400050 9101400050 9101400039 9101400048 9101400048 9101400048 9101400048 9101400048 9101400048 9101400048 9101400048 9101400048 9101400049 9101400049 9101400049 9101400049 9101400049	Not for vehicles with 10-pole plug Speed signal only via CAN bus adapter* Not for vehicles with 10-pole plug Speed signal only via CAN bus adapter* Not for vehicles with 10-pole plug Speed signal only via CAN bus adapter* Speed signal only via CAN bus adapter* Speed signal only via CAN bus adapter*
odge	Jumpy, 2009 – C-Crosser Nemo Logan Sandero Avenger Caliber Journey Fiesta, 2002 – 2008 Fiesta, 2009 – Fusion C-Max Focus, 2004-2007 Focus, 2008 – Galaxy TDI, – 2006 Galaxy, 2006 – Mondeo, 2007 – S-Max, 2006 – Transit, 2006 – Transit Connect, 2007 – Tourneo Connect, 2007 – Kuga Doblo Bravo, 2006 – Idea Stilo, 2001 – Multipla Ulysse, – 2005 Ulysse 2.2 JTD, 2006 –	9101400057 9101400050 9101400029 9101400034 9101400050 9101400050 9101400050 9101400050 9101400039 9101400048 9101400048 9101400048 9101400048 9101400048 9101400048 9101400048 9101400048 9101400048 9101400049 9101400049 9101400049 9101400048	Not for vehicles with 10-pole plug Speed signal only via CAN bus adapter* Not for vehicles with 10-pole plug Speed signal only via CAN bus adapter* Not for vehicles with 10-pole plug Speed signal only via CAN bus adapter*
odge	Jumpy, 2009 – C-Crosser Nemo Logan Sandero Avenger Caliber Journey Fiesta, 2002 – 2008 Fiesta, 2009 – Fusion C-Max Focus, 2004-2007 Focus, 2008 – Galaxy TDI, – 2006 Galaxy, 2006 – Mondeo, 2007 – S-Max, 2006 – Transit, 2006 – Transit Connect, 2007 – Tourneo Connect, 2007 – Kuga Doblo Bravo, 2006 – Idea Stilo, 2001 – Multipla Ulysse, – 2005 Ulysse 2.2 JTD, 2006 – Fiorino, 2008 –	9101400057 9101400050 9101400029 9101400034 9101400050 9101400050 9101400050 9101400050 9101400039 9101400048 9101400048 9101400048 9101400048 9101400048 9101400048 9101400048 9101400049 9101400049 9101400049 9101400049 9101400029 9101400029 9101400029 9101400029 9101400029 9101400029	Not for vehicles with 10-pole plug Speed signal only via CAN bus adapter* Not for vehicles with 10-pole plug Speed signal only via CAN bus adapter* Not for vehicles with 10-pole plug Speed signal only via CAN bus adapter* Not for automatic transmission or MMT
	Jumpy, 2009 – C-Crosser Nemo Logan Sandero Avenger Caliber Journey Fiesta, 2002 – 2008 Fiesta, 2009 – Fusion C-Max Focus, 2004-2007 Focus, 2008 – Galaxy TDI, – 2006 Galaxy, 2006 – Mondeo, 2007 – S-Max, 2006 – Transit, 2006 – Transit Connect, 2007 – Tourneo Connect, 2007 – Kuga Doblo Bravo, 2006 – Idea Stilo, 2001 – Multipla Ulysse, – 2005 Ulysse 2.2 JTD, 2006 – Fiorino, 2008 – Strada	9101400057 9101400050 9101400029 9101400034 9101400050 9101400050 9101400050 9101400050 9101400050 9101400039 9101400048 9101400048 9101400048 9101400048 9101400048 9101400048 9101400048 9101400048 9101400049 9101400029 9101400029 9101400029 9101400029 9101400029 9101400029 9101400029 9101400029	Not for vehicles with 10-pole plug Speed signal only via CAN bus adapter* Not for vehicles with 10-pole plug Speed signal only via CAN bus adapter* Not for vehicles with 10-pole plug Speed signal only via CAN bus adapter*
odge	Jumpy, 2009 – C-Crosser Nemo Logan Sandero Avenger Caliber Journey Fiesta, 2002 – 2008 Fiesta, 2009 – Fusion C-Max Focus, 2004-2007 Focus, 2008 – Galaxy TDI, – 2006 Galaxy, 2006 – Mondeo, 2007 – S-Max, 2006 – Transit, 2006 – Transit Connect, 2007 – Tourneo Connect, 2007 – Kuga Doblo Bravo, 2006 – Idea Stilo, 2001 – Multipla Ulysse, – 2005 Ulysse 2.2 JTD, 2006 – Fiorino, 2008 –	9101400057 9101400050 9101400029 9101400034 9101400050 9101400050 9101400050 9101400050 9101400039 9101400048 9101400048 9101400048 9101400048 9101400048 9101400048 9101400048 9101400049 9101400049 9101400049 9101400049 9101400029 9101400029 9101400029 9101400029 9101400029 9101400029	Not for vehicles with 10-pole plug Speed signal only via CAN bus adapter* Not for vehicles with 10-pole plug Speed signal only via CAN bus adapter* Not for vehicles with 10-pole plug Speed signal only via CAN bus adapter* Not for automatic transmission or MMT

^{*} For MagicSpeed CAN bus interface see page 14

WAECO MagicSpeed

Available cable sets for WAECO MagicSpeed MS 880

	Model	Cable set	Notes
Fiat	5 2005	0404400022	
	Croma, 2005	9101400032	Not for 250 model built 2004 or later
	Ducato, - 2006 Ducato 250, 2006 -	9101400030 9101400029	Not for 250 model built 2006 or later MS-SV is required
	Sedici	9101400029	Use speed signal; control on steering column PIN 12;
	Sedici	3101400044	manual transm. only
	Scudo, 2007 2008	9101400040	<u>'</u>
	Scudo, 2009 –	9101400057	
	500	9101400052	
	Panda, 2006 –	9101400052	
Honda			
	Civic, - 2006	9101400041	Not for 1.7 diesel 74 KW EU9 models built 06/2004 or later
	CRV/FRV, - 2006	9101400041	
	Civic, 2006 -	9101400042	
	Civic Hybrid	9101400042	
	Accord, 2006 – 2008	9101400041	
	Accord, 2008 -	9101400042	20.24.22.64
luna dat	CRV, 2007 -	9101400042	2.0, 2.4, 2.2 Ctdi
Hyundai	Flantra	0101400020	Only for discal module
	Elantra	9101400038	Only for diesel models
	Getz 1.5 dCi, - 2007	9101400038	Only for diosal models
	Getz, 2008 – Tucson	9101400054 9101400038	Only for diesel models
	Santa-Fe, – 2005	9101400038	
	Santa-Fe, – 2005 Santa-Fe, 2006 –	9101400038	
	Matrix, – 2007	9101400031	
	Matrix, - 2007 Matrix, 2008 -	9101400038	Only for CRDi
	Terracan 2.9 CRDI	9101400029	Only for CROI
	Terracan 2.9 CRDI	9101400039	
	Accent, 2006 -	9101400029	Only for diesel models
	Trajet	9101400029	Only for vehicles with 2-row 2x3-PIN plug, only for diesel models
	Trajet	9101400029	Only for vehicles with 1-row 6-PIN plug, only for diesel models
	H1 2.5 CRDI	9101400038	For vehicles with 2-row 2x3-PIN plug
	H1 2.5 CRDI	9101400029	For vehicles with 1-row 6-PIN plug
	H200 CRDI	9101400029	
	H300/Satellite	9101400029	For vehicles with 1-row 6-PIN plug
	120	9101400054	Only for diesel models
	130	9101400029	Only for diesel models
	Grandeur	9101400051	
	Sonata 2.0 CRDI	9101400051	
	Sonata 2.4	9101400051	
veco	Sonata 2.4	9101400051	
veco	Sonata 2.4 Turbo Daily, 2006	9101400051	
		9101400029	
		9101400029 9101400050	
	Turbo Daily, 2006	9101400029	
еер	Turbo Daily, 2006 Compass, 2007 –	9101400029 9101400050	
еер	Turbo Daily, 2006 Compass, 2007 – Patriot Cerato	9101400029 9101400050 9101400050 9101400029	
еер	Turbo Daily, 2006 Compass, 2007 – Patriot Cerato Ceed, 2006 –	9101400029 9101400050 9101400050 9101400029 9101400029	, , , , , , , , , , , , , , , , , , , ,
еер	Turbo Daily, 2006 Compass, 2007 – Patriot Cerato Ceed, 2006 – Rio, – 2007	9101400029 9101400050 9101400050 9101400029 9101400029 9101400029	1.5 Diesel
еер	Turbo Daily, 2006 Compass, 2007 – Patriot Cerato Ceed, 2006 – Rio, – 2007 Rio, 2007 –	9101400029 9101400050 9101400050 9101400029 9101400029 9101400029 9101400038	
еер	Turbo Daily, 2006 Compass, 2007 – Patriot Cerato Ceed, 2006 – Rio, – 2007 Rio, 2007 – Sportage	9101400029 9101400050 9101400050 9101400029 9101400029 9101400029 9101400029	1.5 Diesel Only for diesel models
еер	Turbo Daily, 2006 Compass, 2007 – Patriot Cerato Ceed, 2006 – Rio, – 2007 Rio, 2007 – Sportage Sorento, 2006 –	9101400029 9101400050 9101400050 9101400029 9101400029 9101400029 9101400038 9101400029 9101400029	1.5 Diesel
еер	Turbo Daily, 2006 Compass, 2007 – Patriot Cerato Ceed, 2006 – Rio, - 2007 Rio, 2007 – Sportage Sorento, 2006 – Sorento, - 2005	9101400029 9101400050 9101400050 9101400029 9101400029 9101400029 9101400029 9101400029 9101400029 9101400029	1.5 Diesel Only for diesel models
еер	Turbo Daily, 2006 Compass, 2007 – Patriot Cerato Ceed, 2006 – Rio, – 2007 Rio, 2007 – Sportage Sorento, 2006 – Sorento, – 2005 Carnival 2.9 CRDI, – 2005	9101400029 9101400050 9101400050 9101400029 9101400029 9101400029 9101400029 9101400029 9101400029 9101400029 9101400038	1.5 Diesel Only for diesel models
еер	Turbo Daily, 2006 Compass, 2007 – Patriot Cerato Ceed, 2006 – Rio, – 2007 Rio, 2007 – Sportage Sorento, 2006 – Sorento, – 2005 Carnival 2.9 CRDI, – 2005 Carnival 2.9 CRDI, – 2005	9101400029 9101400050 9101400050 9101400029 9101400029 9101400029 9101400029 9101400029 9101400038 9101400038 9101400038	1.5 Diesel Only for diesel models
еер	Turbo Daily, 2006 Compass, 2007 - Patriot Cerato Ceed, 2006 - Rio, - 2007 Rio, 2007 - Sportage Sorento, 2006 - Sorento, - 2005 Carnival 2.9 CRDI, - 2005 Carnival 2.9 CRDI, - 2005 Carnival, 2006 -	9101400029 9101400050 9101400050 9101400029 9101400029 9101400029 9101400029 9101400029 9101400038 9101400038 9101400038	1.5 Diesel Only for diesel models
еер	Turbo Daily, 2006 Compass, 2007 – Patriot Cerato Ceed, 2006 – Rio, – 2007 Rio, 2007 – Sportage Sorento, 2006 – Sorento, – 2005 Carnival 2.9 CRDI, – 2005 Carnival, 2006 – Carnival, 2006 – Carnival, 2006 – Carnival, 2006 –	9101400029 9101400050 9101400029 9101400029 9101400029 9101400038 9101400029 9101400029 9101400038 9101400038 9101400038 9101400038	1.5 Diesel Only for diesel models Only for 2.5 CRDI VGT motor
еер	Turbo Daily, 2006 Compass, 2007 – Patriot Cerato Ceed, 2006 – Rio, – 2007 Rio, 2007 – Sportage Sorento, 2006 – Sorento, – 2005 Carnival 2.9 CRDI, – 2005 Carnival, 2006 –	9101400029 9101400050 9101400050 9101400029 9101400029 9101400038 9101400029 9101400029 9101400038 9101400038 9101400038 9101400038 9101400038	1.5 Diesel Only for diesel models Only for 2.5 CRDI VGT motor Only for diesel models
еер	Turbo Daily, 2006 Compass, 2007 - Patriot Cerato Ceed, 2006 - Rio, -2007 Rio, 2007 - Sportage Sorento, 2006 - Sorento, - 2005 Carnival 2.9 (RDI, - 2005 Carnival, 2006 - Carens, - 2005 Carens, 2006 -	9101400029 9101400050 9101400050 9101400029 9101400029 9101400029 9101400029 9101400038 9101400038 9101400038 9101400038 9101400038 9101400038	1.5 Diesel Only for diesel models Only for 2.5 CRDI VGT motor
еер	Turbo Daily, 2006 Compass, 2007 – Patriot Cerato Ceed, 2006 – Rio, – 2007 Rio, 2007 – Sportage Sorento, 2006 – Sorento, – 2005 Carnival 2.9 CRDI, – 2005 Carnival 2.9 CRDI, – 2005 Carnival, 2006 – Carnival, 2006 – Carnival, 2006 – Carnival, 2006 – Carnis, 2006 – Carens, – 2005 Carens, 2006 – Magentis 2006 –	9101400029 9101400050 9101400050 9101400029 9101400029 9101400029 9101400029 9101400029 9101400038 9101400038 9101400038 9101400038 9101400038 9101400038	1.5 Diesel Only for diesel models Only for 2.5 CRDI VGT motor Only for diesel models Only for diesel models
еер	Turbo Daily, 2006 Compass, 2007 - Patriot Cerato Ceed, 2006 - Rio, 2007 Rio, 2007 Sportage Sorento, 2006 - Sorento, 2006 - Sorento, 2005 Carnival 2.9 CRDI, - 2005 Carnival, 2006 - Carnival, 2006 - Carnival, 2006 - Carnival, 2006 - Carnes, 2005 Cares, 2006 - Magentis 2006 - Picanto - 2007	9101400029 9101400050 9101400050 9101400029 9101400029 9101400029 9101400029 9101400029 9101400029 9101400038 9101400038 9101400038 9101400038 9101400038 9101400038 9101400038	1.5 Diesel Only for diesel models Only for 2.5 CRDI VGT motor Only for diesel models Only for diesel models Only for diesel models
еер	Turbo Daily, 2006 Compass, 2007 - Patriot Cerato Ceed, 2006 - Rio, - 2007 Rio, 2007 - Sportage Sorento, 2006 - Sorento, - 2005 Carnival 2.9 CRDI, - 2005 Carnival, 2006 - Carnival, 2006 - Carnival, 2006 - Carens, - 2005 Carens, 2006 - Magentis 2006 - Magentis 2006 - Picanto - 2007 Picanto 2008 -	9101400029 9101400050 9101400029 9101400029 9101400029 9101400038 9101400029 9101400038 9101400038 9101400038 9101400038 9101400038 9101400038 9101400038	1.5 Diesel Only for diesel models Only for 2.5 CRDI VGT motor Only for diesel models
eep	Turbo Daily, 2006 Compass, 2007 - Patriot Cerato Ceed, 2006 - Rio, 2007 Rio, 2007 Sportage Sorento, 2006 - Sorento, 2006 - Sorento, 2005 Carnival 2.9 CRDI, - 2005 Carnival, 2006 - Carnival, 2006 - Carnival, 2006 - Carnival, 2006 - Carnes, 2005 Cares, 2006 - Magentis 2006 - Picanto - 2007	9101400029 9101400050 9101400050 9101400029 9101400029 9101400029 9101400029 9101400029 9101400029 9101400038 9101400038 9101400038 9101400038 9101400038 9101400038 9101400038	1.5 Diesel Only for diesel models Only for 2.5 CRDI VGT motor Only for diesel models Only for diesel models Only for diesel models
eep	Turbo Daily, 2006 Compass, 2007 - Patriot Cerato Ceed, 2006 - Rio, 2007 - Rio, 2007 Rio, 2007 - Sportage Sorento, 2006 - Sorento, - 2005 Carnival 2.9 CRDI, - 2005 Carnival, 2006 - Carens, - 2005 Carens, 2006 - Magentis 2006 - Picanto - 2007 Picanto 2008 - Soul	9101400029 9101400050 9101400050 9101400029 9101400029 9101400038 9101400029 9101400038 9101400038 9101400038 9101400038 9101400038 9101400038 9101400038 9101400038 9101400038	1.5 Diesel Only for diesel models Only for 2.5 CRDI VGT motor Only for diesel models
eep	Turbo Daily, 2006 Compass, 2007 - Patriot Cerato Ceed, 2006 - Rio, - 2007 Rio, 2007 - Sportage Sorento, 2006 - Sorento, - 2005 Carnival 2.9 CRDI, - 2005 Carnival 2.9 CRDI, - 2005 Carnival, 2006 - Carens, 2005 Carens, 2006 - Magentis 2006 - Picanto - 2007 Picanto 2008 - Soul	9101400029 9101400050 9101400050 9101400029 9101400029 9101400029 9101400029 9101400038 9101400038 9101400038 9101400038 9101400038 9101400038 910140038 910140038	1.5 Diesel Only for diesel models Only for 2.5 CRDI VGT motor Only for diesel models
eep	Turbo Daily, 2006 Compass, 2007 – Patriot Cerato Ceed, 2006 – Rio, 2007 Rio, 2007 – Sportage Sorento, 2006 – Sorento, - 2005 Carnival 2.9 CRDI, - 2005 Carnival 2.9 CRDI, - 2005 Carnival, 2006 – Sorento, 2007 Picanto 2007 Picanto 2008 – Soul Mussa Lybra 1.9 JTD	9101400029 9101400050 9101400050 9101400029 9101400029 9101400029 9101400029 9101400038 9101400038 9101400038 9101400038 9101400038 9101400038 9101400038	1.5 Diesel Only for diesel models Only for 2.5 CRDI VGT motor Only for diesel models
eep	Turbo Daily, 2006 Compass, 2007 - Patriot Cerato Ceed, 2006 - Rio, - 2007 Rio, 2007 - Sportage Sorento, 2006 - Sorento, - 2005 Carnival 2.9 CRDI, - 2005 Carnival 2.9 CRDI, - 2005 Carnival, 2006 - Carnival, 2006 - Carens, - 2005 Carnival 2.9 CRDI, - 2005 Carnival 2.9 CRDI, - 2005 Carnival 2.9 CRDI, - 2005 Carnival, 2006 - Carens, 2006 - Soul Mussa Lybra 1.9 JTD Ypsilon, 2006 -	9101400029 9101400050 9101400050 9101400029 9101400029 9101400029 9101400029 9101400029 9101400038 9101400038 9101400038 9101400038 9101400038 9101400038 9101400038 9101400038 9101400051	1.5 Diesel Only for diesel models Only for 2.5 CRDI VGT motor Only for diesel models
icep Kia	Turbo Daily, 2006 Compass, 2007 – Patriot Cerato Ceed, 2006 – Rio, 2007 Rio, 2007 – Sportage Sorento, 2006 – Sorento, - 2005 Carnival 2.9 CRDI, - 2005 Carnival 2.9 CRDI, - 2005 Carnival, 2006 – Sorento, 2007 Picanto 2007 Picanto 2008 – Soul Mussa Lybra 1.9 JTD	9101400029 9101400050 9101400050 9101400029 9101400029 9101400029 9101400029 9101400038 9101400038 9101400038 9101400038 9101400038 9101400038 9101400038	1.5 Diesel Only for diesel models Only for 2.5 CRDI VGT motor Only for diesel models
Iveco Jeep Kia Lancia	Turbo Daily, 2006 Compass, 2007 - Patriot Cerato Ceed, 2006 - Rio, - 2007 Rio, 2007 - Sportage Sorento, 2006 - Sorento, - 2005 Carnival 2.9 CRDI, - 2005 Carnival, 2006 - Carnival, 2006 - Carnival, 2006 - Carnival, 2006 - Carens, - 2005 Carens, - 2006 - Magentis 2006 - Picanto - 2007 Picanto 2008 - Soul Mussa Lybra 1.9 JTD Ypsilon, 2006 - Delta, 2008 -	9101400029 9101400050 9101400029 9101400029 9101400029 9101400029 9101400029 9101400038 9101400038 9101400038 9101400038 9101400038 9101400038 9101400038 9101400039 9101400051 9101400051 9101400054 9101400059 9101400059	1.5 Diesel Only for diesel models Only for 2.5 CRDI VGT motor Only for diesel models
icep Kia Lancia	Turbo Daily, 2006 Compass, 2007 - Patriot Cerato Ceed, 2006 - Rio, - 2007 Rio, 2007 - Sportage Sorento, 2006 - Sorento, - 2005 Carnival 2.9 CRDI, - 2005 Carnival 2.9 CRDI, - 2005 Carnival, 2006 - Carnival, 2006 - Carens, - 2005 Carnival 2.9 CRDI, - 2005 Carnival 2.9 CRDI, - 2005 Carnival 2.9 CRDI, - 2005 Carnival, 2006 - Carens, 2006 - Soul Mussa Lybra 1.9 JTD Ypsilon, 2006 -	9101400029 9101400050 9101400050 9101400029 9101400029 9101400029 9101400029 9101400029 9101400038 9101400038 9101400038 9101400038 9101400038 9101400038 9101400038 9101400038 9101400051	1.5 Diesel Only for diesel models Only for 2.5 CRDI VGT motor Only for diesel models
eep	Turbo Daily, 2006 Compass, 2007 - Patriot Cerato Ceed, 2006 - Rio, - 2007 Rio, 2007 - Sportage Sorento, 2006 - Sorento, - 2005 Carnival 2.9 CRDI, - 2005 Carnival 2.9 CRDI, - 2005 Carnival, 2006 - Sorento, - 2005 Carnival, 2006 - Carnival, 2006 - Carnival, 2006 - Carnival, 2006 - Magentis 2006 - Picanto - 2007 Picanto 2008 - Soul Mussa Lybra 1.9 JTD Ypsilon, 2006 - Delta, 2008 - Delta, 2008 -	9101400029 9101400050 9101400050 9101400029 9101400029 9101400029 9101400038 9101400038 9101400038 9101400038 9101400038 9101400038 9101400038 9101400038 9101400051 9101400051 9101400054	1.5 Diesel Only for diesel models Only for 2.5 CRDI VGT motor Only for diesel models
eep iia ancia	Turbo Daily, 2006 Compass, 2007 - Patriot Cerato Ceed, 2006 - Rio, - 2007 Rio, 2007 - Sportage Sorento, 2006 - Sorento, - 2005 Carnival 2.9 CRDI, - 2005 Carnival, 2006 - Carnival, 2006 - Carnival, 2006 - Carnival, 2006 - Carens, - 2005 Carens, - 2006 - Magentis 2006 - Picanto - 2007 Picanto 2008 - Soul Mussa Lybra 1.9 JTD Ypsilon, 2006 - Delta, 2008 -	9101400029 9101400050 9101400029 9101400029 9101400029 9101400029 9101400029 9101400038 9101400038 9101400038 9101400038 9101400038 9101400038 9101400038 9101400039 9101400051 9101400051 9101400054 9101400059 9101400059	1.5 Diesel Only for diesel models Only for 2.5 CRDI VGT motor Only for diesel models

WAECO MagicSpeed

Available cable sets for WAECO MagicSpeed MS 880

Maker	Model	Cable set	Notes
Mazda			
	2, - 2007	9101400039	
	2, 2007 -	9101400049	Only for petrol models
	2, 2008 -	9101400048	Only for diesel models
	3 CITD, MPS, 2.0 petrol model	9101400048	
	6, - 2007	9101400055	
	MX5, 2006 -	9101400055	
	RX8	9101400055	
	CX7	9101400049	
Mercedes Benz			
	C-Class, 2007	9101400056	
	Sprinter, 2006 –	9101400056	
	Viano	9101400056	
	Vito, 2006 -	9101400056	Only for 2.5 I diesel
Mitsubishi			
	Colt, 2005	9101400032	
	L200, 2006	9101400046	
	Pajero, 2006 –	9101400046	
	Lancer, 2008 –	9101400050	
	Outlander, 2007	9101400050	
	Shogun, 2006 -	9101400046	
	Space Star	9101400034	
Nissan			
	Micra, - 2004	9101400032	
	Note	9101400043	
	Note 1.5 dCl	9101400043	
	Micra, 2003-	9101400043	Not for 1.5 dCi
	Micra, 2003 -; 1.5 dCi	9101400043	
	Cabstar F24, 2007 -	9101400043	
	Cube	9101400043	
	Tida	9101400043	
	Almera	9101400032	Only for vehicles with 6-pole plug – not for 1.5 dCi
	Almera Tino	9101400032	Only for vehicles with 6-pole plug
	Primera	9101400032	Model P12 and successors with 6-pole plug
	Pathfinder	9101400032	modern 12 and successors with 6 pole plag
	Patrol, 2007 –	9101400032	Patrol Y61 Z.D 3.0 Euro4 Common Rail
	Navara (King Cab)	9101400043	D40 only – not for 2.5 diesel
	NP300	9101400032	040 Only Hot IOL 2.3 diesel
	X-Trail, – 2007	9101400032	Only for vehicles with 6-pole plug
	X-IIall, - 2007 X-Trail, 2007 -	9101400033	only for vehicles with o-hole hing
	Primastar	9101400043	
	Kubistar Kubistas 1 F CDI	9101400034	
	Kubistar 1.5 CDI	9101400034	
	Interstar QashQai, 2007 –	9101400034 9101400043	



WAECO MagicSpeed

Available cable sets for WAECO MagicSpeed MS 880

Maker	Model	Cable set	Notes
)pel			
	Vivaro, – 2005	9101400034	
	Vivaro, 2006 –	9101400034	
	Movano	9101400034	
	Combo, 2006 -	9101400032	Only for engine codes starting with Z and ending with X
	Agila, 2003 - 2007	9101400032	Only for engine codes starting with Z and ending with X
	Agila, 2008 -	9101400044	Only for engine codes starting with Z and ending with X
	Tigra Twin Top	9101400032	Only for engine codes starting with Z and ending with X
	Corsa C + D	9101400032	Only for engine codes starting with Z and ending with X
	Meriva	9101400032	Only for engine codes starting with Z and ending with X
	Astra G + H	9101400032	Only for engine codes starting with Z and ending with X
	Zafira	9101400032	Only for engine codes starting with Z and ending with X
	Vectra	9101400032	Only for engine codes starting with Z and ending with X
	Antara	9101400053	
	Tour	9101400032	
Peugeot			
	1007, 2005 - 2006	9101400031	Only for 4-pole plug – only for manual transmission
	1007, 2006 -	9101400040	Only for manual transmission
	107	9101400031	Only for manual transmission, only for diesel models
	Partner	9101400031	Only for 4-pole plug
	Partner, 2006 - 2008	9101400040	Only for 5-pole plug
	Partner, 2008 –	9101400040	
	206 + SW + CC, 2005 - 2006	9101400031	Only for 4-pole plug
	206, 2006 - 2008	9101400040	Only for 5-pole plug
	207, 2006 - 2008	9101400040	Only for 5-pole plug
	207, 2008 -	9101400057	, , , ,
	307 + SW + CC, 2005 - 2006	9101400031	Only for 4-pole plug
	307, 2006 -	9101400040	Only for 5-pole plug
	308	9101400040	
	407 + SW, 2005 - 2006	9101400031	Only for 4-pole plug
	407 Coupé	9101400031	Only for 4-pole plug
	407, 2006 -	9101400040	Only for 5-pole plug
	407, 2008 -	9101400057	
	4007	9101400050	
	807 2,0 l, 2008 -	9101400040	
	Expert, 2008 -	9101400057	
	Boxer, - 2006	9101400030	
	Boxer, 2006 -	9101400029	MS-SV require
	Bipper	9101400029	Not for automatic transmission



WAECO MagicSpeed

Available cable sets for WAECO MagicSpeed MS 880

Maker	Model	Cable set	Notes
Porsche			
	Cayenne	9101400030	
	911 Mod. 997	9101400030	
Renault			
	Laguna, 2001 – 2005	9101400034	
	Laguna, 2006 –	9101400043	
	Laguna, 2008 –	9101400043	
	Kangoo, 2003 – 2008	9101400034	
	Kangoo 1.5 dCl, 2003 – 2008	9101400034	
	Kangoo 1.5 dCl, 2008 –	9101400043	
	Koleos	9101400043	
	Trafic	9101400034	
	Twingo 1.2 16V engine code D4F, 2003 - 09/2007	9101400034	
	Twingo, 2007 -	9101400043	
	Avantime	9101400034	
	Master	9101400034	
	Modus	9101400043	
	Modus 1.5 dCl	9101400043	
	Clio II	9101400034	
	Clio III, 2006 -	9101400043	
	Clio II 1.5 dCl	9101400043	
	Clio III 1.5 dCi 105 PS	9101400043	
	Laguna, 2001 – 2005 –	9101400034	
	Espace	9101400034	
	Mégane, 2003 –	9101400043	
	Mégane, 2005 -	9101400043	Only for manual transmission
	Mégane 1.5 dCl, 2005 –	9101400043	Only for manual transmission
	Mégane 1,5 dCi 105PS	9101400043	,
	Scenic, 2005 –	9101400043	
	Scenic 1.5 dCl	9101400043	
	Scenic 1.5 dCi 105 PS	9101400043	
	Vel Satis	9101400034	
Saab			
	9-3, 2002 -	9101400032	
Seat			
	Cordoba	9101400030	Not for diesel engines
	Cordoba 1.4 + 1.9 TDI	9101400047	Only for 1.4 + 1.9 TDI
	Ibiza, 2002 -	9101400030	Not for diesel engines
	Ibiza, 2002 – 1.4 + 1.9 TDI	9101400047	Only for 1.4 + 1.9 TDI
	Ibiza, 2008 -	9101400030	Only for petrol models
	•		•





WAECO MagicSpeed

Available cable sets for WAECO MagicSpeed MS 880

Maker	Model	Cable set	Notes
Seat			
	Leon, - 2006	9101400030	Not for diesel engines
	Leon, – 2006 1.9 TDI	9101400047	Only for 1.9 TDI
	Alhambra	9101400030	Not for diesel engines
	Alhambra 1.9 TDI	9101400047	Only for 1.9 TDI
	Arosa, 2002-2004	9101400030	Not for diesel engines
	Arosa 1.4 TDI, 2002-2004	9101400047	Only for 1.9 TDI
	Toledo, - 2004	9101400030	Not for diesel engines
	Toledo 1.9 l TDI, - 2004	9101400047	
Skoda			
	Fabia, 2000-2006	9101400030	Not for diesel engines
	Fabia 1.4 + 1.9 TDI, 2000-2006	9101400047	Only for 1.4 + 1.9 TDI
	Fabia, 2006 –	9101400030	Not for diesel engines
	Fabia 1.4 TDI, 1.9 TDI, 2006 -	9101400047	
	Octavia, - 2004	9101400030	Not for diesel engines
	Octavia 1.9 TDI, - 2004	9101400047	Only for 1.9 TDI
	Roomster	9101400030	Not for diesel engines
	Roomster 1.4 + 1.9 TDI	9101400047	Only for 1.4 + 1.9 TDI
Smart			
	Forfour	9101400032	Only for 1.0 l engine
	ForTwo, 2007 -	9101400056	
Suzuki			
	Ignis 1.3 diesel	9101400032	Only for engine code Z13DT
	Wagon R diesel	9101400032	Only for engine code Z13DT
	New Swift 1.3 diesel	9101400044	Only for 1.3l diesel
	New Swift diesel, 2008 -	9101400044	Only for 1.3l diesel
	New Swift Benziner, 2008 -	9101400044	· · · · · · · · · · · · · · · · · · ·
	New Swift SPORT	9101400037	Only for manual transmission, also for vehicles built in 2008 or later
	SX4	9101400044	Use speed signal; control on steer. column PIN 12; manual transm. only
	Splash	9101400044	,
	Grand Vitara, 2006 –	9101400044	
Ssang Yong			
	Rexon 270, – 2006	9101400035	Only for 1-row 6-PIN plug, not for EURO 4
	Rexon, 2006 -	9101400035	Only for 1-row 6-PIN plug, not for EURO 4
	Rodius 270, – 2006	9101400035	Only for 1-row 6-PIN plug, not for EURO 4
	Kyron M200Xdi	9101400035	Only for 1-row 6-PIN plug, not for EURO 4
	Actyon A230	9101400035	Only for 1-row 6-PIN plug



WAECO MagicSpeed

Available cable sets for WAECO MagicSpeed MS 880

Maker	Model	Cable set	Notes
Toyota			
	Corolla, – 2007	9101400036	
	Corolla, 2007 –	9101400045	
	Corolla Verso	9101400036	
	Avensis	9101400036	
	Avensis Verso	9101400036	
	Camry	9101400036	
	RAV 4, - 2006	9101400036	
	RAV 4, 2006 -	9101400045	
	Hi-Ace	9101400036	
	Hi-Lux, - 2005	9101400036	
	Hi-Lux, 2005 -	9101400037	
	IQ 1.4 D4D	9101400045	
	Sienna, 2003 –	9101400037	
	Raider	9101400037	
	Prius, 2005 -	9101400037	
	Previa, 2000 -	9101400036	
	Hi-Lux, 2005 – Aygo, 2006 –	9101400037 9101400045	Only for manual transmission and discol
	Yaris D4D, – 2006	9101400045	Only for manual transmission and diesel Except for 1.0l MM
	Yaris, 2006 –	9101400045	Except for 1.01 MM
	Auris, 2007	9101400045	Except for 1.01 min
	Land Cruiser 90	9101400043	
	Land Cruiser 100, 2005 –	9101400037	Only for 4.2l TD
	Land Cruiser 120, 2003 –	9101400037	Only for 3.0l D4D
	Land Cruiser Prado, 2005 –	9101400037	Only for 3.0l D4D
Volkswagen	Edild Claiser Flado, 2003	7101400037	0111y 101 3.01 040
,	Fox 1.2 / 1.4, 2005 -	9101400030	Not for diesel engines
	VW Polo, 2001 -	9101400030	Not for diesel engines
	VW Polo 1,4 + 1,9 TDI, 2001 -	9101400047	Only for 1.4 + 1.9 TDI
	VW Golf 4	9101400030	Not for diesel engines
	VW Golf 4 1.9 TDI, - 2003	9101400047	Only for 1.9 TDI
	Caravelle, 1999 –	9101400030	2.5 - 5 Zyl. 1999 Not for diesel models
	Caravelle 1.9 + 2.5 TDI	9101400047	
	Multivan, 2003 –	9101400030	Not for diesel engines
	Multivan 1.9 + 2.5 TDI, 2003 -	9101400047	
	Touareg		
	loddicg	9101400030	Not for diesel engines
	Bora	9101400030 9101400030	Not for diesel engines Not for diesel engines
	Bora	9101400030	Not for diesel engines
	Bora Bora 1.9 TDI Passat, 2000 – 2005 Passat, 2000 – 2005 1.9 TDI	9101400030 9101400047 9101400030 9101400047	Not for diesel engines Only for 1.9 TDI Not for diesel engines Only for 1.9 TDI
	Bora Bora 1.9 TDI Passat, 2000 – 2005 Passat, 2000 – 2005 1.9 TDI Lupo 1.0 + 1.4	9101400030 9101400047 9101400030 9101400047 9101400030	Not for diesel engines Only for 1.9 TDI Not for diesel engines
	Bora Bora 1.9 TDI Passat, 2000 – 2005 Passat, 2000 – 2005 1.9 TDI Lupo 1.0 + 1.4 Lupo 1.2 + 1.4 TDI	9101400030 9101400047 9101400030 9101400047 9101400030 9101400047	Not for diesel engines Only for 1.9 TDI Not for diesel engines Only for 1.9 TDI Not for diesel engines
	Bora Bora 1.9 TDI Passat, 2000 – 2005 Passat, 2000 – 2005 1.9 TDI Lupo 1.0 + 1.4 Lupo 1.2 + 1.4 TDI Sharan, 2000 –	9101400030 9101400047 9101400030 9101400030 9101400030 9101400047 9101400030	Not for diesel engines Only for 1.9 TDI Not for diesel engines Only for 1.9 TDI Not for diesel engines Not for diesel engines
	Bora Bora 1.9 TDI Passat, 2000 – 2005 Passat, 2000 – 2005 1.9 TDI Lupo 1.0 + 1.4 Lupo 1.2 + 1.4 TDI Sharan, 2000 – Sharan, 2000 1.9 TDI –	9101400030 9101400047 9101400030 9101400037 9101400030 9101400047 9101400030 9101400047	Not for diesel engines Only for 1.9 TDI Not for diesel engines Only for 1.9 TDI Not for diesel engines Not for diesel engines Only for 1.9 TDI
	Bora Bora 1.9 TDI Passat, 2000 – 2005 Passat, 2000 – 2005 1.9 TDI Lupo 1.0 + 1.4 Lupo 1.2 + 1.4 TDI Sharan, 2000 – Sharan, 2000 1.9 TDI – VW Touran, 2003 – 2006	9101400030 9101400047 9101400030 9101400047 9101400030 9101400047 9101400030 9101400047 9101400030	Not for diesel engines Only for 1.9 TDI Not for diesel engines Only for 1.9 TDI Not for diesel engines Not for diesel engines Only for 1.9 TDI Not for diesel engines Only for 1.9 TDI Not for diesel engines
	Bora Bora 1.9 TDI Passat, 2000 – 2005 Passat, 2000 – 2005 1.9 TDI Lupo 1.0 + 1.4 Lupo 1.2 + 1.4 TDI Sharan, 2000 – Sharan, 2000 1.9 TDI – VW Touran, 2003 – 2006 VW Touran 1.9 TDI, 2003 – 2006	9101400030 9101400047 9101400030 9101400047 9101400030 9101400047 9101400030 9101400047 9101400030 9101400047	Not for diesel engines Only for 1.9 TDI Not for diesel engines Only for 1.9 TDI Not for diesel engines Not for diesel engines Only for 1.9 TDI Not for diesel engines Only for 1.9 TDI Not for diesel engines Only for 1.9 TDI
	Bora Bora 1.9 TDI Passat, 2000 – 2005 Passat, 2000 – 2005 1.9 TDI Lupo 1.0 + 1.4 Lupo 1.2 + 1.4 TDI Sharan, 2000 – Sharan, 2000 1.9 TDI – VW Touran, 2003 – 2006 VW Touran 1.9 TDI, 2003 – 2006 TS	9101400030 9101400047 9101400030 9101400047 9101400030 9101400047 9101400047 9101400047 9101400047 9101400030	Not for diesel engines Only for 1.9 TDI Not for diesel engines Only for 1.9 TDI Not for diesel engines Not for diesel engines Only for 1.9 TDI Not for diesel engines Only for 1.9 TDI Not for diesel engines
	Bora Bora 1.9 TDI Passat, 2000 – 2005 Passat, 2000 – 2005 1.9 TDI Lupo 1.0 + 1.4 Lupo 1.2 + 1.4 TDI Sharan, 2000 – Sharan, 2000 – Sharan, 2000 1.9 TDI – VW Touran, 2003 – 2006 VW Touran 1.9 TDI, 2003 – 2006 T5 T5 1.9 + 2.5 TDI	9101400030 9101400047 9101400030 9101400030 9101400047 9101400030 9101400047 9101400030 9101400047 9101400030 9101400030 9101400030	Not for diesel engines Only for 1.9 TDI Not for diesel engines Only for 1.9 TDI Not for diesel engines Not for diesel engines Only for 1.9 TDI Not for diesel engines Only for 1.9 TDI Not for diesel engines Only for 1.9 TDI
	Bora Bora 1.9 TDI Passat, 2000 – 2005 Passat, 2000 – 2005 1.9 TDI Lupo 1.0 + 1.4 Lupo 1.2 + 1.4 TDI Sharan, 2000 – Sharan, 2000 1.9 TDI – VW Touran, 2003 – 2006 VW Touran 1.9 TDI, 2003 – 2006 TS	9101400030 9101400047 9101400030 9101400047 9101400030 9101400047 9101400047 9101400047 9101400047 9101400030	Not for diesel engines Only for 1.9 TDI Not for diesel engines Only for 1.9 TDI Not for diesel engines Not for diesel engines Only for 1.9 TDI Not for diesel engines Only for 1.9 TDI Not for diesel engines Only for 1.9 TDI
Volvo	Bora Bora 1,9 TDI Passat, 2000 – 2005 Passat, 2000 – 2005 1.9 TDI Lupo 1.0 + 1.4 Lupo 1.2 + 1.4 TDI Sharan, 2000 – Sharan, 2000 – Sharan, 2000 1.9 TDI – VW Touran, 2003 – 2006 VW Touran 1.9 TDI, 2003 – 2006 T5 T5 1.9 + 2.5 TDI Crafter, 2006 –	9101400030 9101400047 9101400030 9101400030 9101400030 9101400047 9101400030 9101400047 9101400030 9101400047 9101400030 9101400047	Not for diesel engines Only for 1.9 TDI Not for diesel engines Only for 1.9 TDI Not for diesel engines Not for diesel engines Only for 1.9 TDI Not for diesel engines Only for 1.9 TDI Not for diesel engines Only for 1.9 TDI
Volvo	Bora Bora 1.9 TDI Passat, 2000 – 2005 Passat, 2000 – 2005 1.9 TDI Lupo 1.0 + 1.4 Lupo 1.2 + 1.4 TDI Sharan, 2000 – Sharan, 2000 1.9 TDI – VW Touran, 2003 – 2006 VW Touran 1.9 TDI, 2003 – 2006 T5 T5 1.9 + 2.5 TDI Crafter, 2006 –	9101400030 9101400047 9101400030 9101400047 9101400030 9101400047 9101400030 9101400047 9101400030 9101400047 9101400056	Not for diesel engines Only for 1.9 TDI Not for diesel engines Only for 1.9 TDI Not for diesel engines Not for diesel engines Only for 1.9 TDI Not for diesel engines Only for 1.9 TDI Not for diesel engines Only for 1.9 TDI
Volvo	Bora Bora 1.9 TDI Passat, 2000 – 2005 Passat, 2000 – 2005 1.9 TDI Lupo 1.0 + 1.4 Lupo 1.2 + 1.4 TDI Sharan, 2000 – Sharan, 2000 1.9 TDI – VW Touran, 2003 – 2006 VW Touran 1.9 TDI, 2003 – 2006 T5 T5 1.9 + 2.5 TDI Crafter, 2006 – C30 S40	9101400030 9101400047 9101400030 9101400047 9101400030 9101400047 9101400030 9101400047 9101400030 9101400047 9101400036 9101400048 9101400048	Not for diesel engines Only for 1.9 TDI Not for diesel engines Only for 1.9 TDI Not for diesel engines Not for diesel engines Only for 1.9 TDI Not for diesel engines Only for 1.9 TDI Not for diesel engines Only for 1.9 TDI
Volvo	Bora Bora 1.9 TDI Passat, 2000 – 2005 Passat, 2000 – 2005 1.9 TDI Lupo 1.0 + 1.4 Lupo 1.2 + 1.4 TDI Sharan, 2000 – Sharan, 2000 1.9 TDI – VW Touran, 2003 – 2006 VW Touran 1.9 TDI, 2003 – 2006 T5 T5 1.9 + 2.5 TDI Crafter, 2006 –	9101400030 9101400047 9101400030 9101400030 9101400047 9101400030 9101400047 9101400030 9101400047 9101400030 9101400047 9101400056 9101400048 9101400048 9101400048	Not for diesel engines Only for 1.9 TDI Not for diesel engines Only for 1.9 TDI Not for diesel engines Not for diesel engines Only for 1.9 TDI Not for diesel engines Only for 1.9 TDI Not for diesel engines Only for 1.9 TDI
Volvo	Bora Bora 1,9 TDI Passat, 2000 – 2005 Passat, 2000 – 2005 1.9 TDI Lupo 1.0 + 1.4 Lupo 1.2 + 1.4 TDI Sharan, 2000 – Sharan, 2000 – Sharan, 2000 1.9 TDI – VW Touran, 2003 – 2006 VW Touran 1.9 TDI, 2003 – 2006 T5 T5 1.9 + 2.5 TDI Crafter, 2006 – C30 S40 V50 C70	9101400030 9101400047 9101400030 9101400030 9101400047 9101400030 9101400047 9101400030 9101400047 9101400030 9101400047 9101400030 9101400048 9101400048 9101400048 9101400048	Not for diesel engines Only for 1.9 TDI Not for diesel engines Only for 1.9 TDI Not for diesel engines Not for diesel engines Only for 1.9 TDI Not for diesel engines Only for 1.9 TDI Not for diesel engines Only for 1.9 TDI
Volvo	Bora Bora 1.9 TDI Passat, 2000 – 2005 Passat, 2000 – 2005 1.9 TDI Lupo 1.0 + 1.4 Lupo 1.2 + 1.4 TDI Sharan, 2000 – Sharan, 2000 1.9 TDI – VW Touran, 2003 – 2006 VW Touran 1.9 TDI, 2003 – 2006 T5 T5 1.9 + 2.5 TDI Crafter, 2006 –	9101400030 9101400047 9101400030 9101400030 9101400047 9101400030 9101400047 9101400030 9101400047 9101400030 9101400047 9101400056 9101400048 9101400048 9101400048	Not for diesel engines Only for 1.9 TDI Not for diesel engines Only for 1.9 TDI Not for diesel engines Not for diesel engines Only for 1.9 TDI Not for diesel engines Only for 1.9 TDI Not for diesel engines Only for 1.9 TDI

WAECO MagicTouch

Available cable sets for WAECO MagicTouch MT 200 3.05 Radio remote control for specific vehicles (also see p. 30) Maker Ref. No. Version 9101300028 А3 A4 without alarm**, - 97 9101300027 A4 with alarm**, - 97 9101300028 Α 9101300028 A4. 97 -A6 without alarm**, 94 -9101300027 A6 with alarm**, 94 -9101300028 Α8 9101300028 Cabrio. - 01 9101300028 Fiesta, 96 - 02* 9101300029 Α Fiesta, 02 -* 9101300030 Focus, 98 - 04* 9101300030 Galaxy, - 00° 9101300034 Without triggering the hazard lights Ka, 98 -9101300029 Mondeo, 93 - 97* 9101300029 Mercedes-Benz W124 9101300031 Α 9101300031 Astra F 9101300032 9101300032 Corsa B 9101300032 Omega A Tigra* 9101300032 Arosa 9101300028 Alhambra, - 00 9101300034 Without triggering the hazard lights 9101300033 Α Octavia LX & SLX, - 00 9101300028 Octavia SLXI & GLXI, - 00 9101300033 9101300036 Bora only with power windows Α New Beetle 99 only with power windows 9101300036 Golf III 9101300035 Golf III Cabriolet. - 94 9101300035 9101300036 Golf IV only with power windows Lupo 9101300028 Passat Limousine, 94 - 96 9101300035 Passat Variant, 94 - 97 9101300035 Passat Limousine, Bj. 97 - 00 9101300033 Passat Variant, 98 - 00 9101300033 Polo, 95 - 01 9101300035 Polo, 02 9101300033 Without triggering the hazard lights Sharan, 96 - 00 9101300034 T4 9101300037 Vento 9101300035

WAECO MagicSafe

Car alarms

Table of models WAECO MagicSafe MS 670 CAN bus car alarm (also see p. 34)				
Maker	Model	Functions	Code	
Alfa Romeo				
	159, 2005 -	12579	213	
	Brera, 2005 -	12579	213	
Audi				
	A3, 2004 -	124579	220	
	A3 Sportsback, 2004 -	124579	220	
	A4, 2002 - 2004	1234579	256	
	A4, 2005 -	1234579	222	
	A4 Cabrio, 2005 –	1234579	248	
	A4, 2008 -	1234579	289	
	A5, 2008 -	1234579	290	

A = Wire connection, S = Plug connection, *= Does not trigger the double lock and/or the factory-fitted alarm system., DWA** = Factory-fitted car alarm

WAECO MagicSafe

Table of models WAECO MagicSafe MS 670

CAN bus car alarm (also see p. 34)

Maker	Model	Functions	Code	
Audi				
	A6, 2005 -	1234579	221	
	A6, 2007 -	1234579	277	
	A8, 2007 -	1235789	268	
	Q7, 2006 -	1234579	221	
	R8, 2008 -	1234579	292	
	TT, 2006 -	1234579	252	
BMW				
	1-Series (E87), 2005 -	12579	234	
	3-Series (E90), 2005 -	1245789	234	
	3-Series Coupé (E92), 2006 –	123789	250	
	3-Series Cabrio (E93), 2008 –	1245789	234	
	5-Series (E60-61), 2004 -	1245789	234	
	6-Series (E63), 2006 -	12345789	250	
			250	
	7-Series (E65), 2006 -	1234789		
	X5 (E70), 2007 -	123479	250	
	X6 (E71), 2008 -	123479	250	
Bentley				
	Continental GT, 2008 –	12345789	291	
hevrolet				
	Captiva, 2006 –	126	257	
Chrysler	200 C 2 key transmitter 2004	1220	255	
Citroen	300 C 2-key transmitter, 2006 –	1239	255	
ittoen	Jumper, 2006 –	1269	212	
	Jumpy, 2007 –	12459	274	
	C4, 2006 –	129	274	
	Nemo, 2008 –	1269	244	
Fint	C-Crosser, 2007 –	12789	273	
Fiat	F00 2007	12/0	244	
	500, 2007 -	1269	244	
	Croma, 2005 -	1279	213	
	Bravo, 2007 -	1269	212	
	Idea, 2003 -	124579	211	
	Idea, 2008 -	1269	212	
	Panda, 2004 –	12*9	212	
	Stilo, 2001 –	124579	210	
	Stilo, 2006 -	12469	212	
	Grande Punto, 2005 -	1269	244	
	Scudo, 2007 -	12459	274	
	Fiorino, 2008 -	1269	244	
	Ducato, 2006 -	1269	212	
Ford	· · · · · · · · · · · · · · · · · · ·			
	Fiesta, 2007 -	12	266	
	Focus, 2008 -	123	285	
	Focus C-Max, 2005 – 2006	12	245	
	Fusion, 2007 –	124	281	
	Mondeo, 2007 –	123*5	262	
	Kuga, 2008 -	1268	295	
Honda	S-Max, 2006 –	1235	262	
nonda	Accord, 2007 -	123*5	280	
	Civic, 2007 -	123*5	279	
	CR-V, 2007 -	123*5	279	
	Daily, 2007 –	1269	212	
.ancia				
	Musa, 2004 –	124579	211	
	Musa, 2008 –	1269	212	
	Ypsilon, 2004 –	124579	211	
	Ypsilon, 2006 –	1279	212	
	Ypsilon, 2007 –	1279	212	
eep				
via.	Grand Cherokee, 2006 –	12379	254	
Kia	Carnival, 2007 –	1270	270	
Land Rover	Cdiffivdi, 2007 -	1279		
roma Kover	Freelander 2, 2007 –	123579	269	
	Range Rover Sport, 2006 –	12359	249	
Mazda				
	6, 2008 -	12	294	
Mercedes-Benz				
	A-Class (W169), 2005 -	1259	230	
	B-Class (W245), 2006 -	1259	233	
	C-Class (W203), 2001 – 2006 C-Class Sportcoupé (W203), 2001 –	123457	231	

WAECO MagicSafe

Table of models WAECO MagicSafe MS 670

CAN bus car alarm (also see p. 34)

Maker	Model	Functions	Code	
Mercedes-Benz				
	C-Class (W204), 2007 –	1257	272	
	CL-Class (W216), 2007 -	123579	228	
	CLS-Class (W219), 2007 -	1257	229	
	E-Class (W211), 2005 -	123579	229	
	G-Class (W463), 2006 -	12357	231	
	GL-Class (X164), 2007 -	12357	230	
	M-Class (W164) 2-key transmitter, 2006 –	12345	230	
	R-Class (W251), 2006 -	12345	230 258	
	S-Class (W220), 2000 – 2005 S-Class (W221), 2006 –	1256	228	
	CLK (W209), 2004 -	123579 1257	231	
	SL (R230), 2006 -	123579	260	
	SLK (R171), 2004 –	1257	231	
	Sprinter, 2007 –	12356	264	
	Vito, 2004 -	1256	232	
	Viano, 2006 -	1256	232	
Mini	Harry 2000	1230	232	
	without OE alam, 2007 –	12479	234	
Mitsubishi				
	Outlander, 2007 –	129	273	
Niccan	Lancer, 2008 -	1268	273	
Nissan	Micra, 2007 –	12	283	
	Navara, 2007 –	12	275	
	Note, 2007 –	12	283	
	Qashqai, 2007 –	128	284	
	Qashqai, 2007 Qashqai, 2008 –	1259	296	
	Pathfinder, 2007 –	123*	275	
0pel	r duminaci, 2007	123	273	
	Antara, 2007 –	125	257	
Vauxhall				
	Astra H, 2004 -	1259	225	
	Astra H, 2007 -	12589	278	
	Corsa D, 2006 -	1259	227	
	Signum, 2002 –	1234579	226	
	Vectra C, 2002 -	1234579	226	
Danisant	Zafira, 2006 –	12589	227	
Peugeot	207 * 2007	420	247	
	207 *, 2007 -	129	247	
	307, 2005 -	129 287	274 129	
	308, 2007 - 407, 2005 -	129	274	
	407, 2003 -	12789	273	
	Expert, 2007 -	12459	274	
	Bipper, 2008 –	1269	244	
	Boxer, 2006 –	1269	212	
Porsche	Boxely 2000	1207	212	
	911 (Ver. 997), 2006 -	12357	253	
	Cayman, 2007 –	12357	253	
	Cayenne, 2005 –	12345789	218	
Saab				
	9-3 (Cabrio SW), 2006 –	1269	261	
Seat				
	Altea, 2004 –	123*459	242	
	Altea XL, 2007 -	123*4579	242	
	Cordoba, 2001 -	123*45	241	
	Ibiza, 2001 -	123*45	243	
	Ibiza, 2008 -	12579	293	
	Leon, 2000 -	123*45	240	
	Leon, 2006 – Toledo, 2005 –	123*4579 123*459	239	
Skoda	IUICUU, 2003 -	123 437	230	
	Fabia, 2001 –	123*45	235	
	Fabia, 2007 –	12457	259	
	Octavia II, 2004 -	123*4579	236	
	Roomster, 2006 –	12457	259	
	Superb, 2003 –	123*457	237	
Subaru				
	Legacy, 2007 –	12	282	
	Outback, 2007 –	12	282	
Toyota				
	RAV4, 2007 -	1258	263	
	Auris, 2007 -	125	263	
	Yaris, 2007 –	125	263	

WAECO MagicSafe

Table of models WAECO MagicSafe MS 670

CAN bus car alarm (also see p. 34)

Maker	Model	Functions	Code	
Volkswagen				
	Beetle, 2004 -	123457	216	
	Caddy, 2005 –	124579	223	
	Crafter, 2007 –	12356	264	
	Eos, 2006 -	1234579	217	
	Golf Plus, 2004 -	1234579	215	
	Golf V, 2004 -	1234579	215	
	Jetta, 2006 -	1234579	215	
	Passat, 2001 –2005	123457	216	
	Passat, 2006 –	1234579	217	
	Passat CC, 2008 –	1234579	217	
	Polo, 2001 – 2005	123457	219	
	Polo, 2006 -	123457	214	
	Phaeton, 2006 -	12357	265	
	Touareg, 2005 –	1234579	218	
	Touareg, 2007 –	1234579	267	
	Touran, 2004 -	1234579	215	
	Transporter, 2005 –	1234569	224	
	Tiguan, 2008 -	1234579	217	
	Transporter, 2005 –	1234569	224	
/olvo	The state of the s	120.000		
	C30, 2007 -	126	271	
	C70, 2008 -	1256	271	
	S40, 2006 -	126	251	
	S40, 2007 -	126	271	
	\$80, 2007 -	1259	286	
	V50, 2006 -	126	251	
	V50, 2007 -	126	271	
	V70, 2008 -	1259	286	
	XC70, 2008 -	1259	286	
	XC90, 2005 -	123*569	246	

Alarm functions available via the comfort CAN bus system:

Number / Code	Function		
1	Door contact switch		
2	Boot contact switch		
3	Bonnet contact switch		
4	Activation via door lock switch		
5	Automatic deactivation (auto relock)		
6	Deactivation when the boot lid is opened via the vehicle's original remote control		
7	Deactivation when the boot lid is opened via the vehicle's original remote control and subsequent reactivation once the boot lid has been closed		
8	Vehicle with "keyless go" system		
9	Activation of the indicator lights via a cable link		
	* Depending on the model		

Fax order form

Simply copy the form - fill it in - and fax it back to us.

Address Sender details/stamp

Fancy more ...? New products. New catalogues.





"On the Move"

The Dometic WAECO specialist catalogue for camping and caravaning. A comprehensive range of products – mobile refrigeration, air conditioning, electronics, reversing video systems, vehicle accessories, lights, windows, kitchen and sanitation equipment.



"More Comfort on Board"

The Dometic WAECO specialist marine catalogue. Tailor-made comfort solutions for yachts and boats – refrigeration, air conditioning, electronics, power supply, sanitation lighting and galley equipment.



☐ "On the Road again!"

The tried and tested Dometic WAECO range of accessories for trucks and vans. Air conditioning, refrigeration and kitchen equipment, reversing video systems, comfort solutions and electronics.

You can order our catalogues on the internet at www.dometic-waeco.com

What else can we do for you?

The friendly Dometic WAECO team are always glad to help.

You are interested in our products, but still have some questions you'd like to ask? Or perhaps you need advice on a product you've just bought? Get in touch! Fun and convenience for mobile people is our philosophy. Buying one of our products is just the start. Our aim is to delight you with a whole range of mobile technology in future, too.

You'd like to find out more? Just order the comprehensive catalogues.

Your contact to Dometic WAECO:

www.dometic-waeco.com info@dometic-waeco.com

Always a good link: the Dometic WAECO website. That's where you will find the complete Dometic WAECO range. You'll get a clear view of the products along with detailed information. Plus interesting news about our company and the latest special offers. And of course you can order all our catalogues online.















Dometic GROUP is a customer-driven, world-leading provider of leisure products for the RV, automotive, truck and marine markets. We supply the industry and aftermarket with a complete range of air conditioners, refrigerators, awnings, cookers, sanitation systems, lighting, mobile power equipment, comfort and safety solutions, windows, doors and other equipment that make life more comfortable away from home.

Dometic GROUP supplies a wide range of workshop equipment for service and maintenance of built-in air conditioners.

Dometic GROUP also provides specially designed refrigerators for hotel rooms, offices, wine storage and transport and storage of medical products.

Our products are sold in almost 100 countries and are produced mainly in wholly-owned production facilities around the world.



















Dometic WAECO International GmbH

Hollefeldstraße 63

D-48282 Emsdetten Phone +49 2572 8790 +49 2572 879313 Fax info@dometic-waeco.de Mail www.dometic-waeco.de

Europe

A Dometic Austria GmbH

Neudorferstrasse 108 A-2353 Guntramsdorf Phone +43 2236 908070 +43 2236 90807060 Mail info@waeco.at

CH Dometic Switzerland AG

Riedackerstrasse 7a CH-8153 Rümlang Phone +41 44 8187171 +41 44 8187191 Mail info@dometic-waeco.ch

DK Dometic Denmark A/S

Nordensvej 15, Taulov DK-7000 Fredericia Phone +45 75585966 +45 75586307 Fax Mail info@waeco.dk

E Dometic Spain S.L.

Avda. Sierra del Guadarrama, 16 E-28691 Villanueva de la Cañada Madrid

Phone +34 902 111 042 +34 900 100 245 Fax Mail info@dometic.es

Your dealer:

Dometic S.N.C.

B.P. 5

F-60128 Plailly Phone +33 3 44633500 +33 3 44633518

ZA du Pré de la Dame Jeanne

carrosserieautomobile@dometic.fr S Dometic Scandinavia AB

FIN Dometic Finland OY

Mestarintie 4 FIN-01730 Vantaa Phone +358 20 7413220 Fax +358 9 7593700 Mail info@dometic.fi

Dometic Italy S.p.A.

Via Virgilio 3 I-47122 Forlì (FC) Phone +39 0543 754901 +39 0543 754983 Fax Mail vendite@dometicwta.com

N Dometic Norway AS

Skolmar 24 N-3232 Sandefjord Phone +47 33428450 Fax +47 33428459 Mail firmapost@waeco.no

NL Dometic Benelux B.V.

Ecustraat 3 NL-4879 NP Etten-Leur Phone +31 76 5029000 +31 76 5029090 Mail info@dometic.nl

Gustaf Melins gata 7 S-421 31 Västra Frölunda Phone +46 31 7341100 +46 31 7341101 Mail info@waeco.se

UK Dometic UK Ltd.

Dometic House, The Brewery, Blandford St. Mary Dorset DT11.9LS Phone +44 844 626 0133 Fax +44 844 626 0143 Mail automotive@dometic.co.uk

South Africa

Dometic (Pty) Ltd. **Regional Office** South Africa & Sub-Saharan Africa

P.O. Box 2562 2008 Bedfordview, South Africa Phone +271 1 615 004262 +271 1 615 0042 64 Mail info@dometic.co.za

Overseas and Middle East

(AUS) WAECO Pacific Pty. Ltd.

1 John Duncan Court Varsity Lakes QLD 4227 Phone +61 7 55076000 +61 7 55076001 Mail sales@waeco.com.au

WAECO Impex Ltd.

Suites 2207-11 · 22/F · Tower 1 The Gateway · 25 Canton Road Tsim Sha Tsui · Kowloon Hong Kong Phone +852 2 4632750 Fax +852 2 4639067 Mail info@waeco.com.hk

WAECO Impex Ltd.

Tainei Office 2 Fl-3 · No. 56 Tunhua South Road, Sec 2

Taipei 106, Taiwan Phone +886 2 27014090 +886 2 27060119 Mail marketing@waeco.com.tw

(IAE) Dometic AB Regional Office Middle East

P O Box 74775 Dubai, United Arab Emirates Phone +971 4 321 2160 Fax +971 4 321 2170 Mail info@dometic.ae

| Premium-Product brands:

