Adsorption dryers PDAD





For optimised process reliability and minimised maintenance costs – adsorption dryer PDAD

Adsorption dryers PDAD

Decentralised drying of compressed air reduces maintenance costs and optimises process reliability for a longer component service life. A perfect example is the compact adsorption dryer PDAD with fixed pressure dew point of -40 °C or -70 °C, which is suitable for the highest compressed air classes.



Reliable drying

Max. pressure dew point

Easy to service

Save costs

Controlled, decentralised drying directly at the consuming device means that only the actually required amount of dry air is used. This reduces energy costs, prevents corrosion and extends the service life of components.

Reduced service costs

Just a simple cartridge change is all that is needed to replace the granulates. It also helps ensure constant air quality. An added bonus are lower maintenance costs due to the fact that abraded particles of the drying agent are retained in the integrated secondary filter.

Flexible installation

Space-optimised and flexible mounting thanks to the integrated secondary filter.

User-friendly

The service function via the display means that everything is always in view. The display of drying cycles and required maintenance means greater clarity.



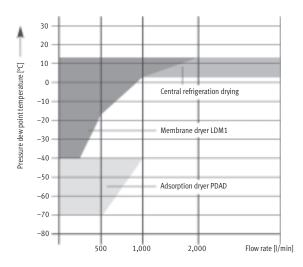
Adsorption dryer PDAD...

- Produced for decentralised compressed air drying
- Fixed pressure dew points: -40 °C, -70 °C
- High flow rate performance up to 1,000 l/min
- Low purge air consumption and noise levels

... indispensable in the following areas of application:

- Sensors
- Semiconductor manufacturing
- Painting systems
- Manufacture of packaging/foils
- Transportation of powder
- Dental technology
- Food industry
- Pharmaceuticals

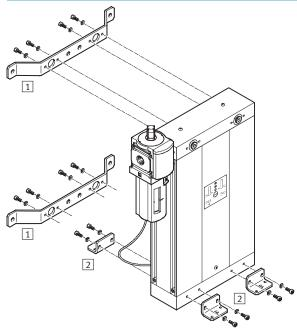
For clean compressed air networks and fault-free operation The Festo range of compressed air dryers offers the right solution for every application.





Adsorption dryers PDAD Peripherals overview and type codes

Peripherals overview



Mou	nting attachments and accessories	
		→ Page
1	Wall mounting kit	9
	ABMW	
2	Foot mounting	9
	ABMF	
-	Service kit	10
	PDAD-SP	
-	Air nozzle	10
	ADNA	

Type codes

ype coa	5		
	PDAD	 22	 G3⁄8
Basic f	unction		
PDAD	Adsorption dryer		
	flow rate under nominal conditions (supply pressure 7 bar, pressure int –40 °C, temperate of medium at input 25 °C)		
09	87 l/min		
13	126 l/min		
22	212 l/min		
51	506 l/min		
73	729 l/min		
100	994 l/min		
Pneum	atic connection		
PDAD-0	09/13/22/51		
G3⁄8	Thread G3/8		
PDAD-7	73/100		

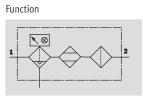
FESTO

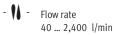
G1⁄2

Thread G1/2

FESTO

Adsorption dryers PDAD Technical data





- 1 -Temperature range +2 ... +50 °C

Supply pressure 4 ... 16 bar

Pressure dew point -40 °C or -70 °C



General technical data											
Туре		PDAD-09	PDAD-13	PDAD-22	PDAD-51	PDAD-73	PDAD-100				
Pneumatic connection 1,	2	G3⁄8				G1⁄2					
Design		Cold regenerati	ng adsorption dryer			•					
Type of mounting		With accessorie	s								
Mounting position		Upright									
		Horizontal									
Pressure dew point	[°C]	-40									
		-70 (with reduc	-70 (with reduced flow rate)								
Air purity class at the outl	et	2.1.1 in accordance with DIN ISO 8573-1 at a pressure dew point of −70 °C									
		2.1.1 in accordance with DIN ISO 8573-1 at a pressure dew point of −40 °C									
Electrical data											
Electrical connection		2 connections (12 24 V DC or 110 240 V AC) for power supply sockets									
Power consumption	DC	Approx. 9.6 W ((24 V/0.4 A typ.)								
	AC	Approx. 16 VA (230 V/0.07 A typ.)								
Protection class		IP65 (to DIN 40050)									
Materials											
Body		Wrought alumin	nium alloy								

Operating and environmer	Operating and environmental conditions											
Туре		PDAD-09	PDAD-13	PDAD-22	PDAD-51	PDAD-73	PDAD-100					
Supply pressure	[bar]	4 16										
Operating medium		Filtered compresse	Filtered compressed air, unlubricated									
Ambient temperature [°C] +5 +50												
Temperature of medium	[°C]	+2 +50										
Storage temperature	[°C]	-20 +60										
Corrosion resistance class	CRC ¹⁾	2										
CE mark (see declaration of	f conformity)	In accordance with EU EMC directive										
		In accordance with EU Low Voltage Directive										
		In accordance with	EU Pressure Equipm	ent Directive								

1) Corrosion resistance class 2 to Festo standard 940 070

Components subject to moderate corrosion stress. Externally visible parts with primarily decorative surface requirements which are in direct contact with a normal industrial environment or media such as coolants or lubricating agents.

Weights [g]										
Туре	PDAD-09	PDAD-13	PDAD-22	PDAD-51	PDAD-73	PDAD-100				
Adsorption dryer	13,000	14,000	16,500	24,000	31,000	47,000				

Adsorption dryers PDAD

Technical data

- 闄 - Note

Please do not use the average consumption values (flow rate) as your guide when setting up the dryer, instead use

- a) the inlet pressure of the dryer,b) the peak value for the flow rate
- and
- c) the maximum permissible supply temperature.

The adsorption dryers are designed for continuous operation. Intensely pulsed or intermittent operation leads to the premature aging of and/or damage to the drying agent and thus to the failure of the dryer. If the adsorption dryer PDAD is nonetheless to be used in pulsed or intermittent mode the use of buffer reservoirs, through which the compressed air flows, is recommended for smoothing the pressure peaks. Depending on the application these can be mounted upstream and/or downstream of the dryer. The volume of a reservoir should be approx. 50% of the flow rate for one minute.

- 🗍 - Note

On delivery the adsorption dryer PDAD is configured with an air nozzle for a supply pressure of 7 to 9 bar.

FESTO

If a different supply pressure is used, the air nozzle must be replaced. The set containing the other air nozzles must be ordered separately \rightarrow 10.

Nominal flow rate qn [l/min] for pressure dew point -40 °C (temperature of medium at inlet 25 °C saturated) Supply pressure p [bar] qn 8 4 6 7 9 10 11 12 13 14 15 16 5 PDAD-09 Inlet 73.6 88.3 103.1 117.8 132.5 147.2 162.0 176.7 191.4 206.1 220.9 235.6 250.3 Air nozzle no. 9 Air nozzle no. 7 Air nozzle no. 6 Air nozzle no. 5 Purge air 33.0 30.0 34.0 31.0 36.0 40.0 31.0 34.0 37.0 30.0 32.0 34.0 36.0 Outlet 40.6 58.3 69.1 86.8 96.5 107.2 131.0 142.7 154.4 176.1 188.9 201.6 214.3 PDAD-13 Inlet 109.6 132.5 153.7 176.7 197.9 220.9 242.1 265.1 286.3 309.2 330.4 353.4 374.6 Air nozzle no. 10 Air nozzle no. 8 Air nozzle no. 7 Air nozzle no. 6 Purge air 42.0 52.0 61.0 51.0 54.0 68.0 45.0 49.0 54.0 62.0 67.0 71.0 76.0 Outlet 67.6 80.5 92.7 125.7 143.9 152.9 197.1 216.1 232.3 247.2 263.4 282.4 298.6 PDAD-22 186.2 225.3 261.3 300.4 411.5 450.6 486.6 525.7 600.8 636.8 Inlet 336.4 375.5 561.7 Air nozzle no. 14 Air nozzle no. 12 Air nozzle no. 10 Air nozzle no. 9 107.0 103.0 Purge air 76.0 89.0 106.0 88.0 97.0 86.0 96.0 106.0 89.0 96.0 111.0 Outlet 110.2 136.3 155.3 212.4 239.4 268.5 325.5 354.6 380.6 436.7 465.7 497.8 525.8 PDAD-51 416.3 503.6 584.2 671.5 752.0 839.3 919.9 1,007.2 1,087.8 1,175.1 1,255.6 1,342.9 1,423.5 Inlet Air nozzle no. 12 Air nozzle no. 23 Air nozzle no. 17 Air nozzle no. 14 166.0 204.0 230.0 165.5 194.5 216.0 165.0 182.5 198.5 160.5 176.0 182.5 201.5 Purge air 557.5 824.7 Outlet 250.3 299.6 623.3 754.9 889.3 1,014.6 1,079.6 1,160.4 1,222.0 354.2 506.0 PDAD-73 Inlet 613.5 742.1 860.9 989.5 1,108.3 1,236.9 1,355.7 1,484.3 1,603.0 1,731.7 1,850.4 1,979.1 2,097.8 Air nozzle no. 29 Air nozzle no. 24 Air nozzle no. 17 Air nozzle no. 15 339.0 295.0 301.0 Purge air 233.0 270.0 311.0 261.0 302.0 248.0 272.0 243.0 261.0 282.0 Outlet 380.5 472.1 549.9 728.5 806.3 897.9 1,107.7 1,212.3 1,308.0 1.488.7 1,589.4 1,697.1 1,796.8 PDAD-100 Inlet 821.7 993.9 1,153.0 1,325.3 1,484.3 1,656.6 1,815.6 1,987.9 2,146.9 2,319.2 2,478.2 2,650.5 2,809.6 Air nozzle no. 23 Air nozzle no. 17 Air nozzle no. 14 Air nozzle no. 12 Purge air 332.0 408.0 460.0 331.0 389.0 432.0 330.0 365.0 397.0 321.0 352.0 365.0 403.0 Outlet 489.7 585.9 693.0 994.3 1,095.3 1,224.6 1,485.6 1,622.9 1,749.9 1,998.2 2,126.2 2,285.5 2,406.6

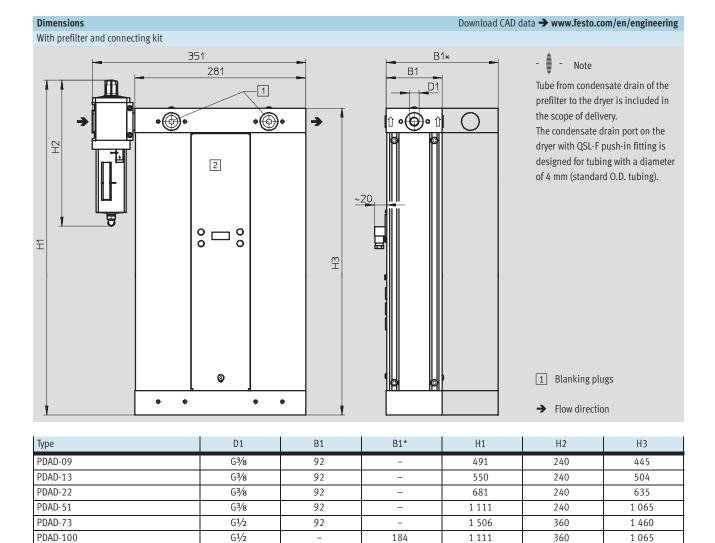
Adsorption dryers PDAD Technical data

q _n	Supply p	ressure [ba	!r]											
	4	5	6	7	8	9	10	11	12	13	14	15	16	
PDAD-09														
Inlet	51.5	61.8	72.1	82.5	92.8	103.1	113.4	123.7	134.0	144.3	154.6	164.9	175.2	
	Air nozzl	e no. 9	•	Air nozzl	e no. 7		Air nozzl	e no. 6		Air nozzle	e no. 5			
Purge air	33.0	30.0	34.0	31.0	36.0	40.0	31.0	34.0	37.0	30.0	32.0	34.0	36.0	
Outlet	18.5	31.8	38.1	51.5	56.8	63.1	82.4	89.7	97.0	114.3	122.6	130.9	139.2	
PDAD-13														
Inlet	77.3	92.8	108.2	123.7	139.2	154.6	170.1	185.5	201.0	216.5	231.9	247.4	262.8	
	Air nozzle no. 10			Air nozzl	e no. 8		Air nozzl	e no. 7		Air nozzle	e no. 6			
Purge air	42.0	52.0	61.0	51.0	54.0	68.0	45.0	49.0	54.0	62.0	67.0	71.0	76.0	
Outlet	35.3	40.8	47.2	72.7	85.2	86.6	125.1	136.5	147.0	154.5	164.9	176.4	186.8	
PDAD-22														
Inlet	131.4	157.7	184.0	210.3	236.6	262.8	289.1	315.4	341.7	368.0	394.3	420.6	446.8	
	Air nozzl	e no. 14		Air nozzl	e no. 12	1	Air nozzl	e no. 10		Air nozzle	e no. 9	1	1	
Purge air	76.0	89.0	106.0	88.0	97.0	107.0	86.0	96.0 106.0		89.0	96.0	103.0	111.0	
Outlet	55.4	68.7	78.0	122.3	139.6	155.8	203.1	219.4	235.7	279.0	298.3	317.6	335.8	
PDAD-51														
Inlet	293.8	352.5	411.3	470.0	528.8	587.5	646.3	705.0	763.8	822.5	881.3	940.1	998.8	
	Air nozzl	e no. 23		Air nozzl			Air nozzl			Air nozzle no. 12				
Purge air	166.0	204.0	230.0	165.5	194.5	216.0	165.0	182.5	198.5	160.5	176.0	182.5	201.5	
Outlet	127.8	148.5	181.3	304.5	334.3	371.5	481.3	522.5	565.3	662.0	705.3	757.6	797.3	
PDAD-73														
Inlet	432.9	519.5	606.1	692.7	779.3	865.8	952.4	1,039.0	1,125.6	1,212.2	1,298.8	1,385.3	1,471.9	
	Air nozzl	e no. 29		Air nozzl	e no. 24	1	Air nozzl	e no. 17		Air nozzle	e no. 15			
Purge air	233.0	270.0	311.0	261.0	302.0	339.0	248.0	272.0	295.0	243.0	261.0	282.0	301.0	
Outlet	199.9	249.5	295.1	431.7	477.3	526.8	704.4	767.0	830.6	969.2	1,037.8	1,103.3	1,170.9	
PDAD-100														
Inlet	579.8	695.8	811.7	927.7	1,043.6	1,159.6	1,275.6	1,391.5	1,507.5	1,623.4	1,739.4	1,855.4	1,971.	
	Air nozzl	e no. 23	1	Air nozzl	Air nozzle no. 17			Air nozzle no. 14			Air nozzle no. 12			
Purge air	332.0	408.0	460.0	331.0	389.0	432.0	330.0	365.0	397.0	321.0	352.0	365.0	403.0	
Outlet	247.8	287.8	351.7	596.7	654.6	727.6	945.6	1,026.5	1,110.5	1,302.4	1,387.4	1,490.4	1,568.3	

FESTO

Adsorption dryers PDAD Technical data

FESTO



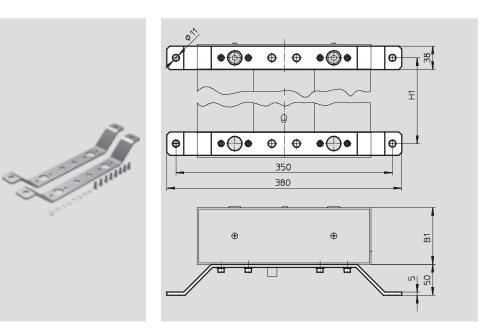
Ordering data	Drdering data										
With prefilter, connecting kit, power supply socket											
Pneumatic	Outlet flow rate	Part No.	Туре								
connection	under nominal conditions ¹⁾										
	[l/min]										
G3⁄/8	87	552 170	PDAD-09-G3/8								
	126	552 171	PDAD-13-G3/8								
	212	552 172	PDAD-22-G3/8								
	506	552 173	PDAD-51-G3/8								
G1⁄2	729	552 174	PDAD-73-G1/2								
		552 175	PDAD-100-G ¹ /2								

1) Supply pressure 7 bar, pressure dew point –40 °C, temperature of mediums at inlet 25 °C

·O· New

Adsorption dryers PDAD Accessories

Wall mounting kit ABMW

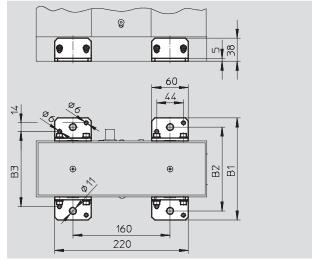


Dimensi	Dimensions and ordering data													
PDA	D-09	PDAD)-13	PDA)-22	PDAI	D-51	PDA	D-73	PDAD	-100	CRC ¹⁾	Part No.	Туре
B1	H1	B1	H1	B1	H1	B1	H1	B1	H1	B1	H1			
92	401	92	460	92	591	92	1,021	92	1,416	184	1,021	2	553 756	ABMW-PDAD

1) Corrosion resistance class 2 to Festo standard 940 070 Components subject to moderate corrosion stress. Externally visible parts with primarily decorative surface requirements which are in direct contact with a normal industrial environment or media such as coolants or lubricating agents.

Foot mounting ABMF





Dimensions and	Dimensions and ordering data											
PDAD-09/13/22/51/73 PDAD-100						CRC ¹⁾	Part No.	Туре				
B1	B2	B3	B1	B2	B3							
168	138	124	260	230	216	2	553 755	ABMF-PDAD				

1) Corrosion resistance class 2 to Festo standard 940 070

Components subject to moderate corrosion stress. Externally visible parts with primarily decorative surface requirements which are in direct contact with a normal industrial environment or media such as coolants or lubricating agents.

FESTO

Adsorption dryers PDAD Accessories

Service kit PDAD-SP

with 2 drying agent cartridges (4 drying agent cartridges in service kit PDAD-100-SP-...), sealing rings, plastic discs and a reset disc



Operating and environmental conditions

Operating pressure	[bar]	4 16
Operating medium		Filtered compressed air, unlubricated, grade of filtration 0.01 µm
Ambient temperature	[°C]	+5 +50
Temperature of medium	[°C]	+2 +50

Ordering data		
For type	Part No.	Туре
PDAD-09	553 749	PDAD-09-SP-12000
PDAD-13	553 750	PDAD-13-SP-12000
PDAD-22	553 751	PDAD-22-SP-12000
PDAD-51	553 752	PDAD-51-SP-12000
PDAD-73	553 753	PDAD-73-SP-12000
PDAD-100	553 754	PDAD-100-SP-12000

Air nozzle ADNA

For adaptation of the purge air at a supply pressure of < 7 bar or > 9 bar



Ordering data		
For type	Part No.	Туре
PDAD-09	553 763	ADNA-PDAD-09
PDAD-13	553 764	ADNA-PDAD-13
PDAD-22	553 765	ADNA-PDAD-22
PDAD-51	553 766	ADNA-PDAD-51
PDAD-73	553 767	ADNA-PDAD-73
PDAD-100	553 768	ADNA-PDAD-100

·O· New

Adsorption dryers PDAD Accessories

Micro-filter cartridge MS6-LFM-A For prefilter

Grade of filtration: 0.01 μm



Ordering data		
For type	Part No.	Туре
PDAD-09/13/22/51	532 909	MS6-LFM-A
PDAD-73/100	552 093	MS6-LFM-A-HF

FESTO

Products and services - everything from a single source

Products incorporating new ideas are created when enthusiasm for technology and efficiency come together. Tailor-made service goes without saying when the customer is the focus of attention.



Pneumatic and electrical drives

• Servopneumatic positioning

• Electromechanical drives

• Positioning controllers and

• Pneumatic cylinders

• Semi-rotary drives

• Handling modules

systems

controllers



Valves and valve terminals

- Standard valves
 - Universal and applicationoptimised valves
 - Manually and mechanically actuated valves
 - Shut-off, pressure control and flow control valves
 - Proportional valves Safety valves

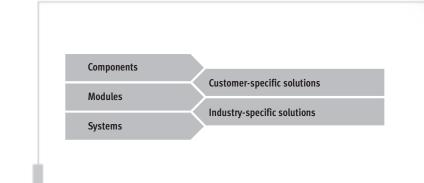
Fieldbus systems/

- electrical peripherals
- Fieldbus Direct
- Installation system CP/CPI
- Modular electrical terminal CPX



Compressed air preparation

- Service unit combinations
- Filter regulators
- Filters
- Pressure regulators
- Lubricators
- On-off and soft-start valves
- Dryers
 - Pressure amplifiers
 - Accessories for compressed air preparation




Services from Festo to increase your productivity - across the entire value creation sequence



Engineering – for greater speed in the development process

- CAD models
- 14 engineering tools
- Digital catalogue
- FluidDRAW®
- More than 1,000 technical consultants and project engineers worldwide
- Technical hotlines



Supply chain – for greater speed in the procurement process

- E-commerce and online shop
- Online order tracking
- Euro special manufacturing service
- Logistics optimisation



Gripping and vacuum technology

- Vacuum generators
- Vacuum grippers
- Vacuum security valves
- Vacuum accessories
- Standard grippers
- Micro grippers
- Precision grippers
- Heavy-duty grippers



Sensors and monitoring units

- Proximity sensors
- Pressure and flow sensors
- Display and operating units
- Inductive and optical proximity
- sensorsDisplacement encoders for
- positioning cylindersOptical orientation detection and
- quality inspection

Controllers/bus systems

- Pneumatic and electropneumatic controllers
- Programmable logic controllers
- Fieldbus systems and accessories
- Timers/counters
- Software for visualisation and data acquisition
- Display and operating units

Accessories

- Pipes
- Tubing
- Pipe connectors and fittings
- Electrical connection technology
- SilencersReservoirs
- Air guns

All in all, 100% product and service quality

A customer-oriented range with unlimited flexibility: Components combine to produce ready-to-install modules and systems. Included in this are special designs – since at Festo, most industry-specific products and customer-specific solutions are based on the 23,000 plus catalogue products. Combined with the services for the entire value creation sequence, the end result is unbeatable economy.



Assembly – for greater speed in the assembly/commissioning process

- Prepack
- Preassembly
- Turnkey pneumatics
- Handling solutions



Operation – for greater speed in the operational process

- Spare parts service
- Energy saving service
- Compressed air consumption analysis
- Compressed air quality analysis
- Customer service

What must be observed when using Festo components?

Specified limit values for technical data and any specific instructions must be adhered to by the user in order to ensure recommended operating conditions.

When pneumatic components are used, the user shall ensure that they are operated using correctly prepared compressed air without aggressive media.

When Festo components are used in safety-oriented applications, the user shall ensure that all applicable

national and local safety laws and regulations, for example the machine directive, together with the relevant references to standards are observed. Unauthorised conversions or modifications to products and systems from Festo involve a safety risk and are thus not permissible.

Festo does not accept any liability for resulting damages.

You should contact Festo's advisors if one of the following apply to your application:

- The ambient conditions and conditions of use or the operating medium differ from the specified technical data.
- The product is to perform a safety function.
- A risk or safety analysis is required.
- You are unsure about the product's suitability for use in the planned application.
- You are unsure about the product's suitability for use in safety-oriented applications.

All technical data applies at the time of going to print.

All texts, representations, illustrations and drawings included in this catalogue are the intellectual property of Festo AG & Co. KG, and are protected by copyright law.

All rights reserved, including translation rights. No part of this publication may be reproduced or transmitted in any form or by any means, electronic, mechanical, photocopying or otherwise, without the prior written permission of Festo AG & Co. KG. All technical data subject to change according to technical update.